APARTMENT MIX SCH	EDULE	
	APARTMENT TYPE	QTY
ARTHUR STREET BUIL	DING	
	1 BED	5
	2 BED	11
	3 BED	9
		25
DUDLEY STREET BUIL	DING	
	1 BED	6
	2 BED	9
	3 BED	10
		25
		50

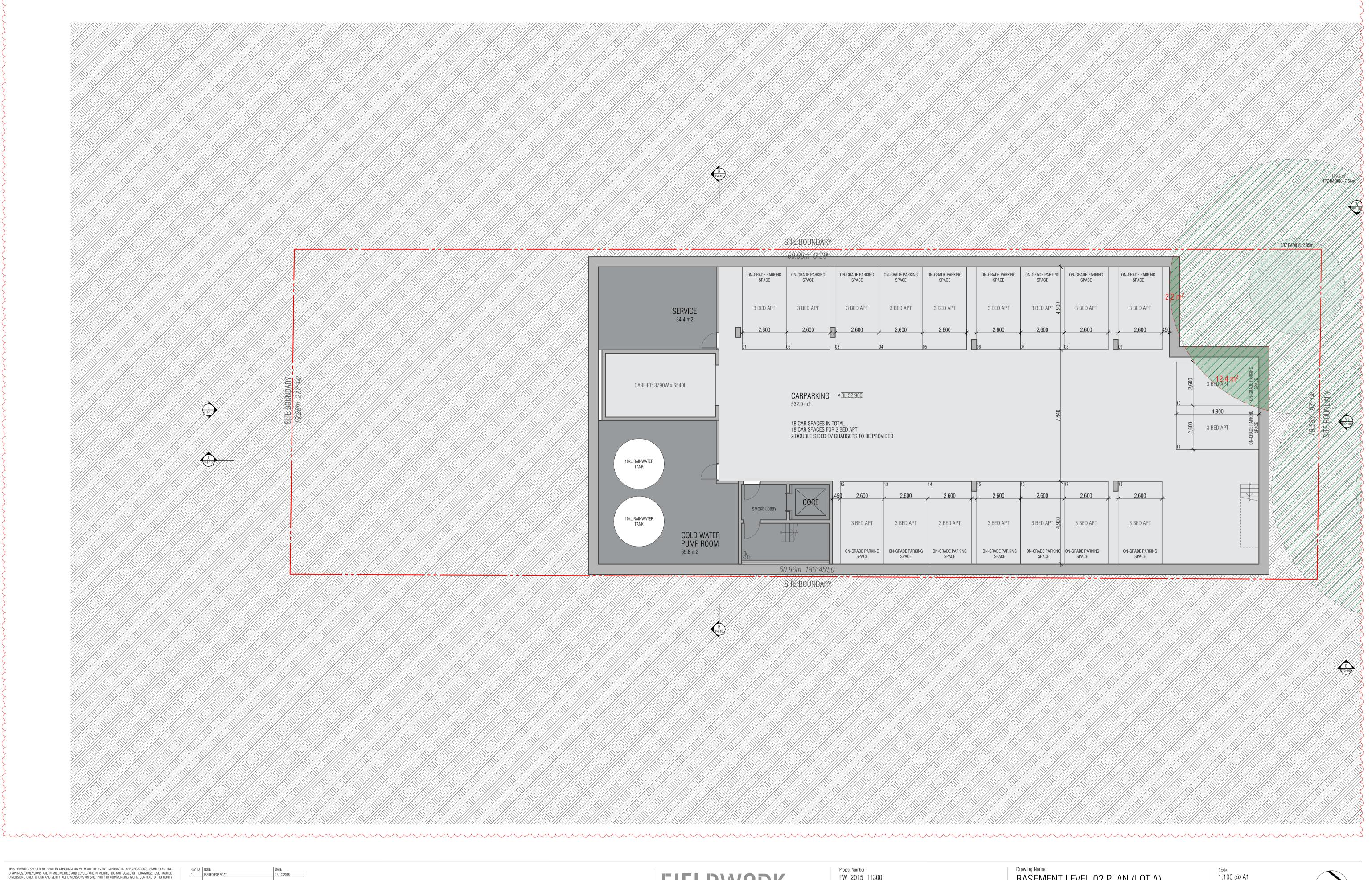
NLA SCHEDULE	
	AREA
ARTHUR STREET BUILDING	
CAFE	341.1
RETAIL	324.6
	665.7 m ²
DUDLEY STREET BUILDING	
OFFICE	355.2
RESTAURANT	314.5
	669.7 m ²

AREA
672.5
587.4
572.5
534.7
2,367.1 m ²
701.9
614.3
604.7
533.5
2,454.4 m ²
4,821.5 m ²

GBA SCHEDULE		
	STOREY	AREA
ARTHUR		
	BASEMENT 02	714.8
	BASEMENT 01	1,043.8
	GROUND FLOOR	1,067.4
	LEVEL 01	1,017.6
	LEVEL 02	795.6
	LEVEL 03	731.6
	LEVEL 04	731.6
	ROOF	586.3
DUDLEY		
	BASEMENT 02	705.8
	BASEMENT 01	1,129.0
	GROUND FLOOR	1,011.8
	LEVEL 01	1,033.3
	LEVEL 02	825.3
	LEVEL 03	759.8
	LEVEL 04	759.8
	ROOF	585.1
		13,498.6 m ²

STOREY	APARTMENT NO.	AREA	
LEVEL 01			LEVEL (
	A101	9.2	
	A102	42.8	
	A103	44.7	
	A104	46.1	
	A105	56.6	
	A106	55.7	
	A107	9.2	
	D101	9.2	
	D102	55.7	
	D103	57.7	
	D104	45.0	
	D105	30.4	
	D106	29.6	
	D107	9.0	
LEVEL 02			LEVEL
	A201	9.2	
	A202	41.6	
	A203	8.3	
	A204	10.8	
	A205	8.0	
	A206	47.9	
	A207	9.7	
	D201	9.9	
	D202	47.6	
	D203	8.0	
	D204	10.4	
	D205	8.1	
	D206	43.5	

LEVEL 03		
	A301	9.9
	A302	9.0
	A303	8.9
	A304	17.2
	A305	8.7
	A306	17.6
	A307	9.7
	D301	9.7
	D302	17.2
	D303	8.0
	D304	10.4
	D305	8.1
	D306	17.2
	D307	9.2
LEVEL 04		
	A401	32.3
	A402	35.7
	A403	45.7
	A404	31.9
	D401	32.0
	D402	45.7
	D403	45.6
	D404	50.6



THIS DRAWING SHOULD BE READ IN CONJUNCTION WITH ALL RELEVANT CONTRACTS, SPECIFICATIONS, SCHEDULES AND DRAWINGS. DIMENSIONS ARE IN MILLIMETRES AND LEVELS ARE IN METRES. DO NOT SCALE OFF DRAWINGS. USE FIGURED DIMENSIONS ONLY. CHECK AND VERIFY ALL DIMENSIONS ON SITE PRIOR TO COMMENCING WORK. CONTRACTOR TO NOTIFY ARCHITECT OF ANY DISCREPANCY IN DOCUMENTATION AND WAIT FOR INSTRUCTION PRIOR TO CONTINUING WITH WORK. BUILDING CONTRACTOR TO COORDINATE ALL SERVICES IN ACCORDANCE WITH SERVICES DOCUMENTATION AND CHECK PENETRATION POSITIONS PRIOR TO COMMENCEMENT OF WORK. ALL SHOP DRAWINGS ARE TO BE SUBMITTED TO THE ARCHITECT FOR APROVAL AND MANUFACTURE SHALL NOT COMMENCE PRIOR TO THE RETURN OF THE DRAWINGS SIGNED BY THE ARCHITECT AND RELEVANT CONSULTANT. BUILDING TO BE SETOUT BY LICENSED LAND SURVEYOR WITH TITLE REESTABLISHMENT TO CARRIED OUT AT THE TIME OF SETOUT.

ALL RIGHTS RESERVED. THIS WORK IS COPYRIGHT AND CAN NOT BE REPRODUCED IN ANY FORM OR BY ANY MEANS (GRAPHIC, ELECTRONIC OR PHOTOCOPYING) WITHOUT THE WRITTEN PERMISSION OF FIELDWORK PTY LTD. ANY LICENCE, EXPRESSED OR IMPLIED TO USE THIS DOCUMENT FOR ANY PURPOSE WHATSOEVER IS RESTRICTED TO THE TERMS OF THE AGREEMENT OR IMPLIED AGREEMENT BETWEEN FIELDWORK PTY LTD AND THE INSTRUCTING PARTY

FIELDWORK PROJECTS PTY. LTD.

150 LANGRIDGE STREET COLLINGWOOD VICTORIA 3066 AUSTRALIA
ABN 27 162 632 939 ACN 162 632 939
T +61 3 9081 2401 E hello@fieldworkprojects.com.au

FW_2015_11300 G 3 PROJECTS

Project Name 22 Arthur Street & 25 Dudley Street, Eltham

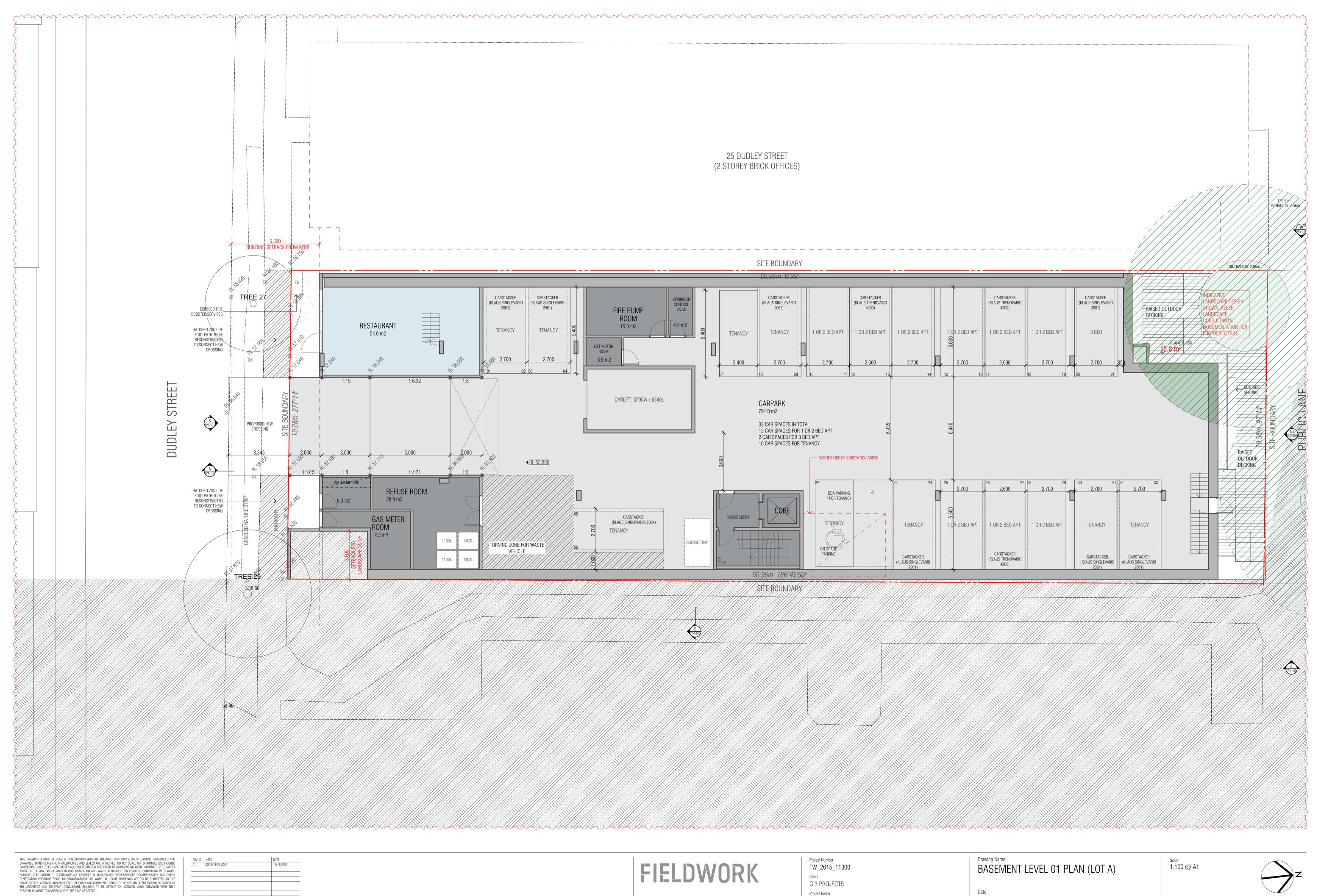
22 Arthur Street & 25 Dudley Street Eltham VIC 3095

Drawing Name
BASEMENT LEVEL 02 PLAN (LOT A) 14/12/2018

TOWN PLANNING

1:100 @ A1 Drawing Number

TP2-098



FIELDWORK PROJECTS PTY. LTD. 150 LANGRIDGE STREET COLLINGWOOD VICTORIA 3066 AUSTRALIA

ABN 27 162 632 939 ACN 162 632 939 T +61 3 9081 2401 E hello@fieldworkprojects.com.au

Project Name 22 Arthur Street & 25 Dudley Street, Eltham

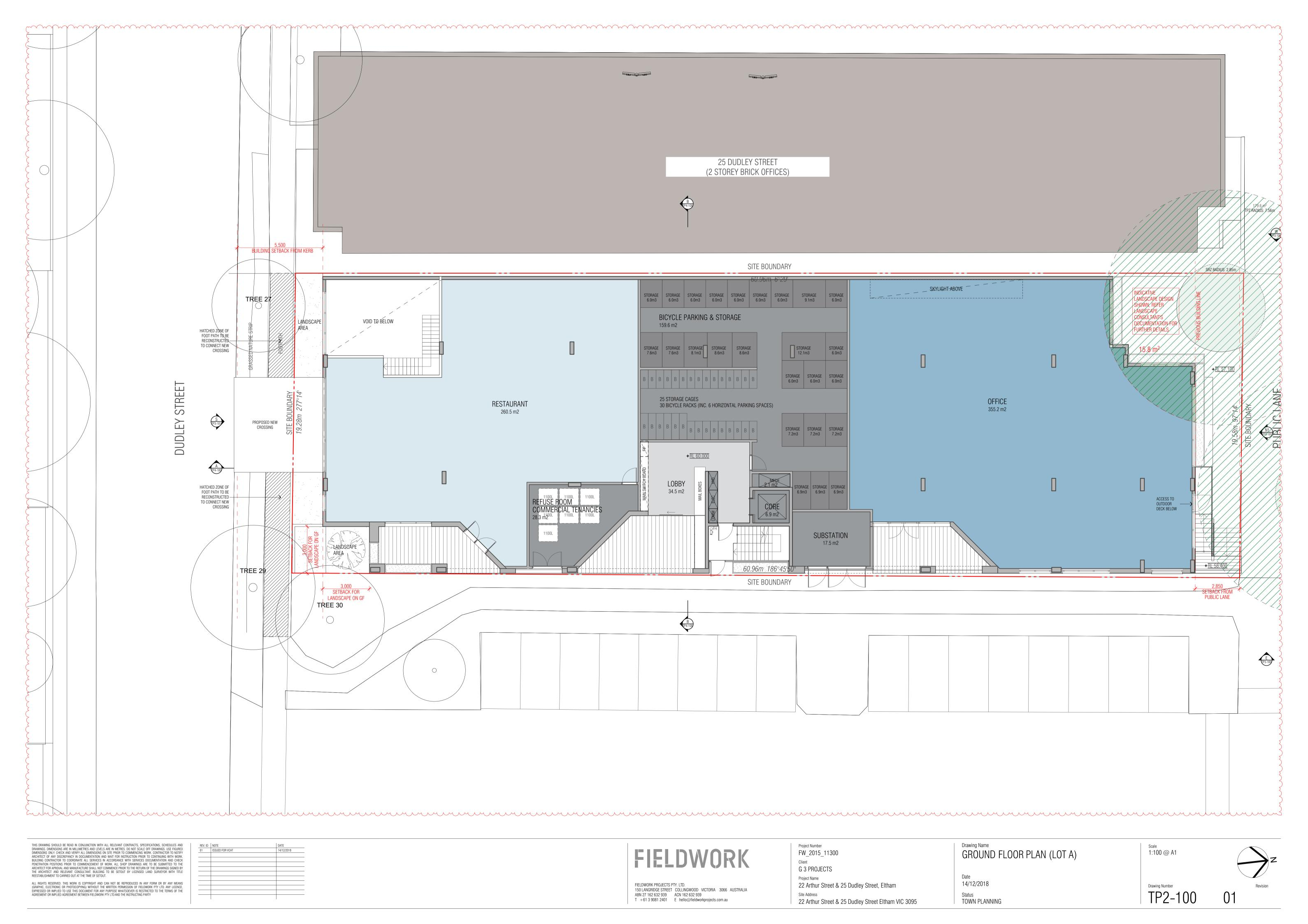
22 Arthur Street & 25 Dudley Street Eltham VIC 3095

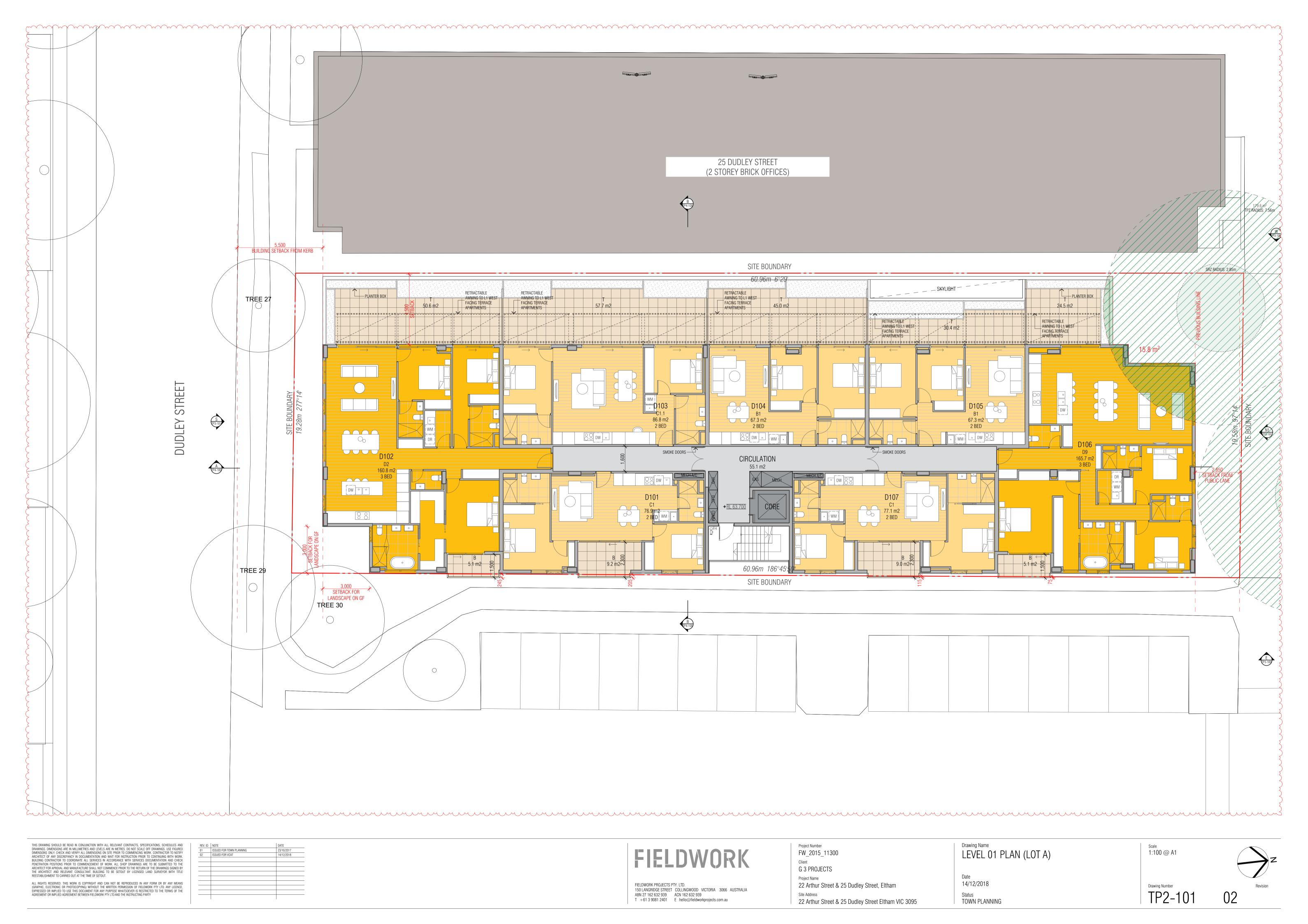
14/12/2018

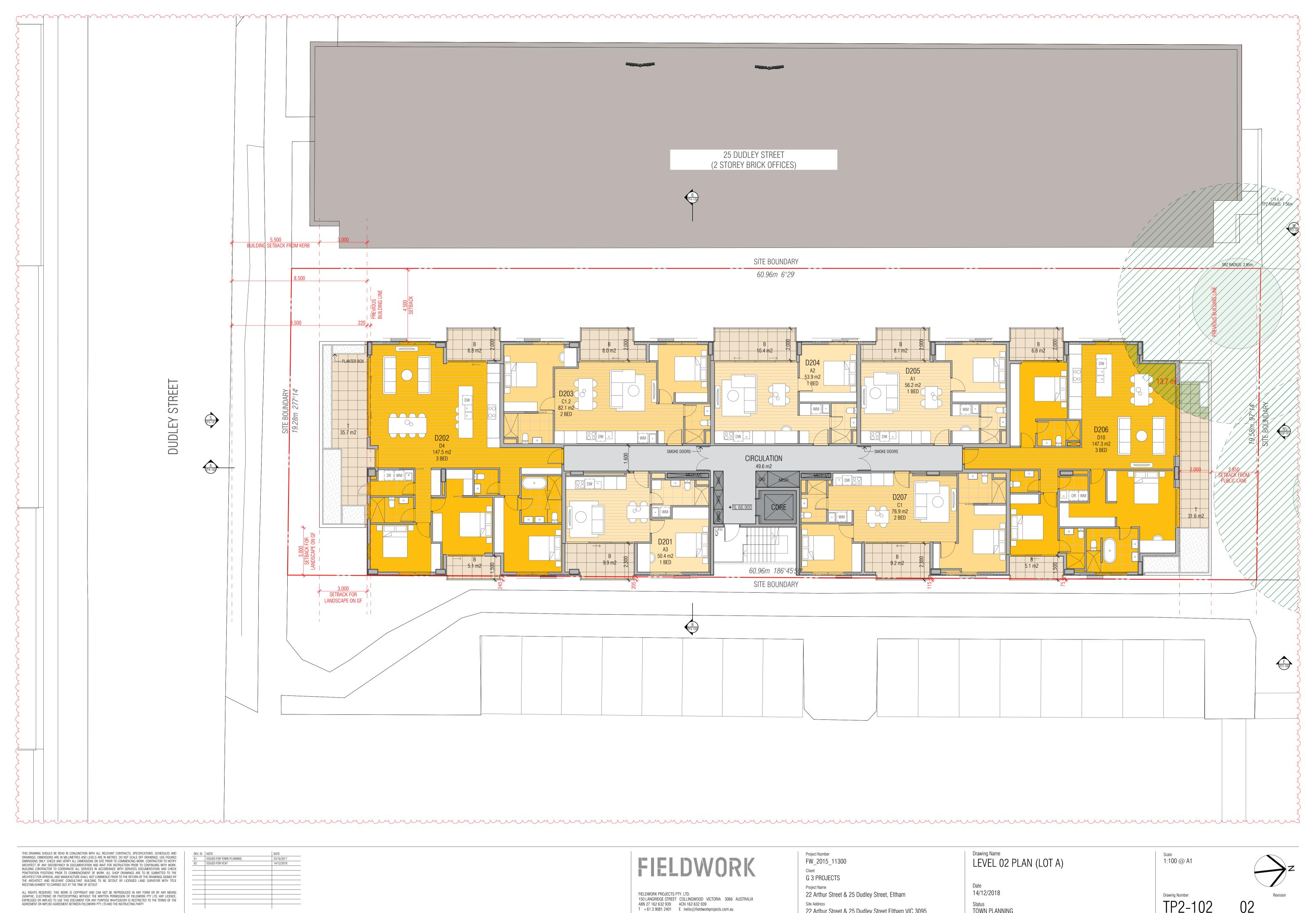
TOWN PLANNING


Drawing Number

TP2-099









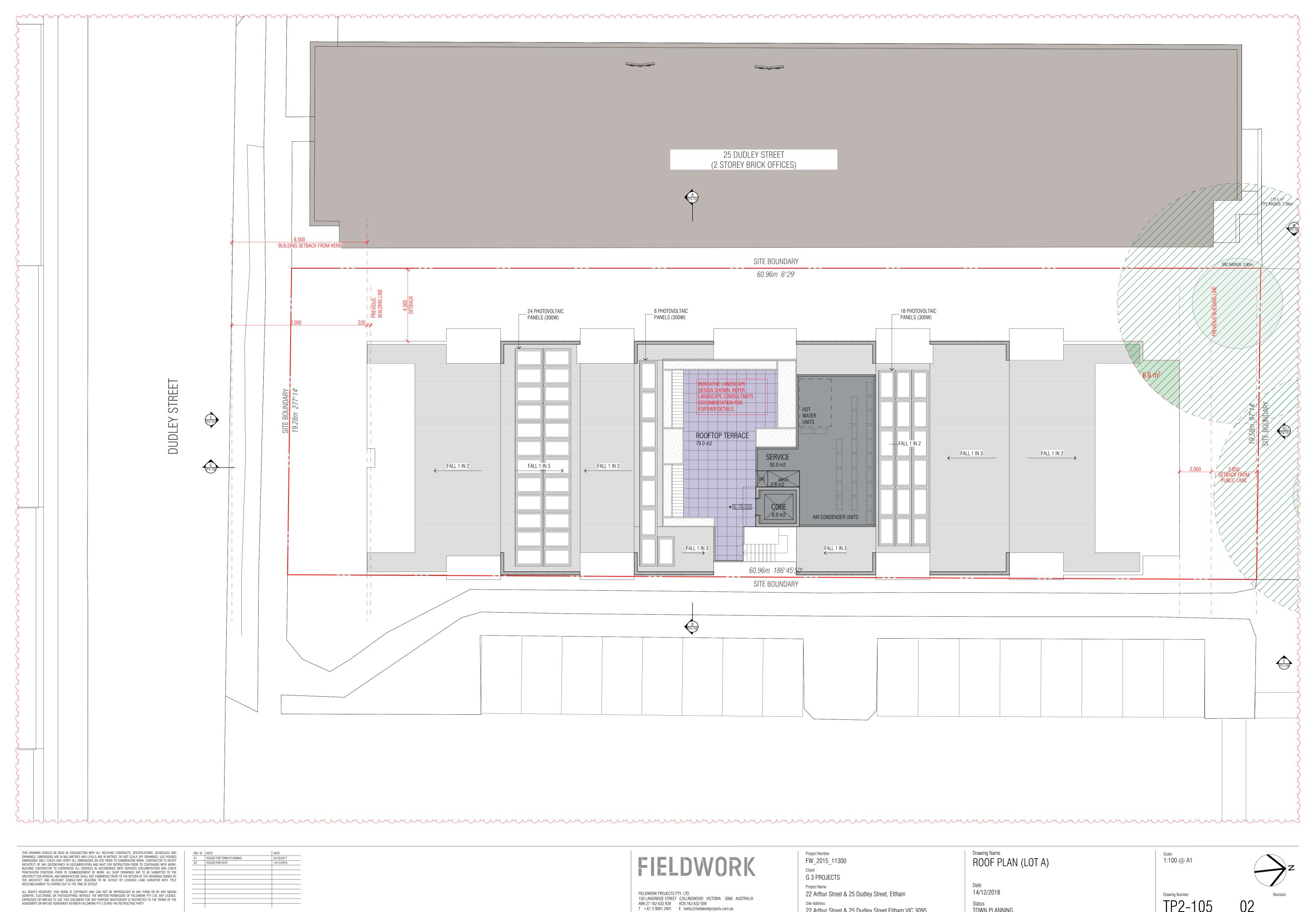
22 Arthur Street & 25 Dudley Street, Eltham


22 Arthur Street & 25 Dudley Street Eltham VIC 3095

TOWN PLANNING



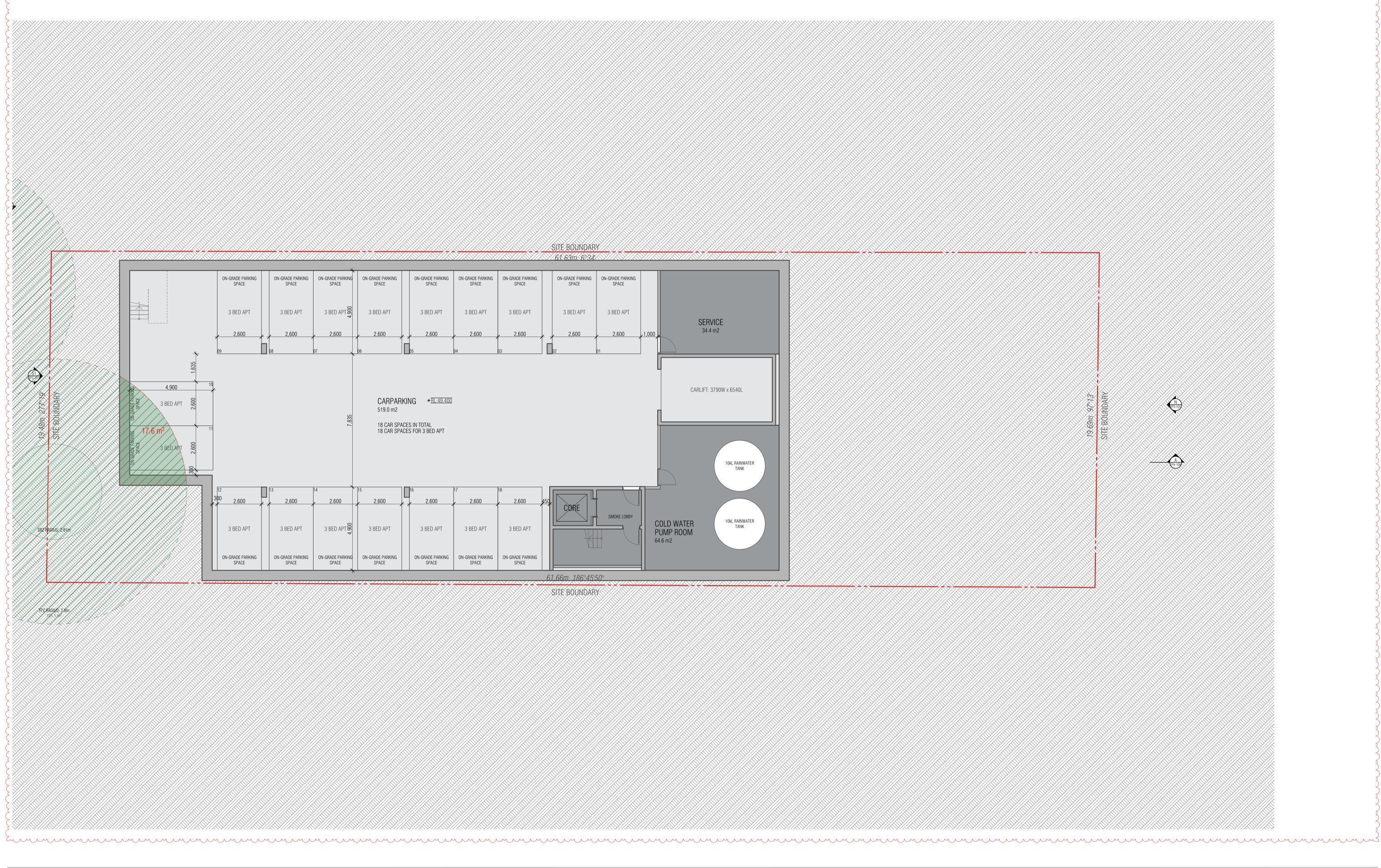






22 Arthur Street & 25 Dudley Street Eltham VIC 3095

TOWN PLANNING



THIS DRAWING SHOULD BE READ IN CONJUNCTION WITH ALL RELEVANT CONTRACTS, SPECIFICATIONS, SCHEDULES AND DRAWINGS. DIMENSIONS ARE IN MILLIMETRES AND LEVELS ARE IN METRES. DO NOT SCALE OFF DRAWINGS. USE FIGURED DIMENSIONS ONLY. CHECK AND VERIFY ALL DIMENSIONS ON SITE PRIOR TO COMMENCING WORK. CONTRACTOR TO NOTIFY ARCHITECT OF ANY DISCREPANCY IN DOCUMENTATION AND WAIT FOR INSTRUCTION PRIOR TO CONTINUING WITH WORK. BUILDING CONTRACTOR TO COORDINATE ALL SERVICES IN ACCORDANCE WITH SERVICES DOCUMENTATION AND CHECK PENETRATION POSITIONS PRIOR TO COMMENCEMENT OF WORK. ALL SHOP DRAWINGS ARE TO BE SUBMITTED TO THE ARCHITECT FOR APROVAL AND MANUFACTURE SHALL NOT COMMENCE PRIOR TO THE RETURN OF THE DRAWINGS SIGNED BY THE ARCHITECT AND RELEVANT CONSULTANT. BUILDING TO BE SETOUT BY LICENSED LAND SURVEYOR WITH TITLE REESTABLISHMENT TO CARRIED OUT AT THE TIME OF SETOUT.

ALL RIGHTS RESERVED. THIS WORK IS COPYRIGHT AND CAN NOT BE REPRODUCED IN ANY FORM OR BY ANY MEANS (GRAPHIC, ELECTRONIC OR PHOTOCOPYING) WITHOUT THE WRITTEN PERMISSION OF FIELDWORK PTY LTD. ANY LICENCE, EXPRESSED OR IMPLIED TO USE THIS DOCUMENT FOR ANY PURPOSE WHATSOEVER IS RESTRICTED TO THE TERMS OF THE AGREEMENT OR IMPLIED AGREEMENT BETWEEN FIELDWORK PTY LTD AND THE INSTRUCTING PARTY

FIELDWORK FIELDWORK PROJECTS PTY. LTD.

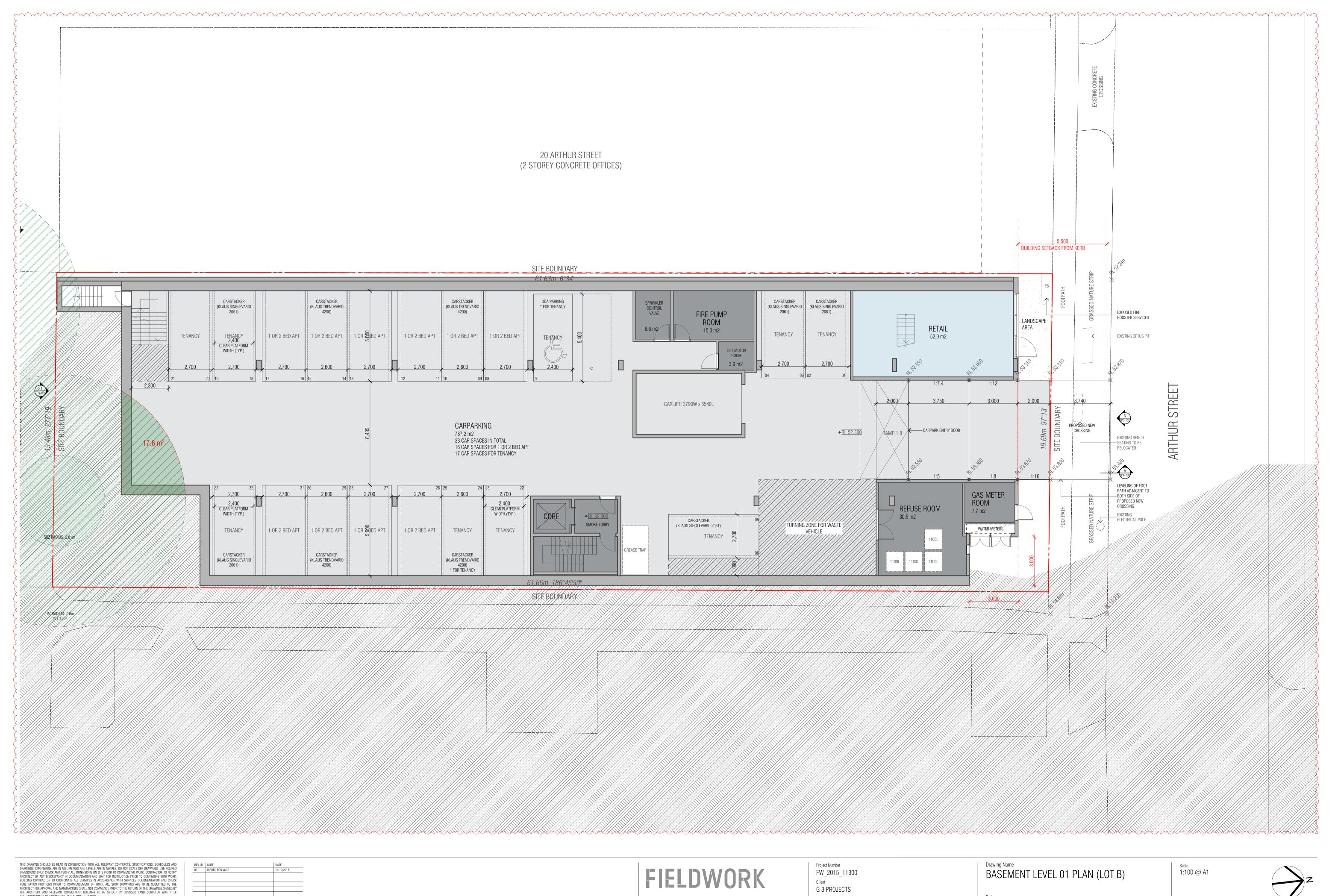
150 LANGRIDGE STREET COLLINGWOOD VICTORIA 3066 AUSTRALIA
ABN 27 162 632 939 ACN 162 632 939
T +61 3 9081 2401 E hello@fieldworkprojects.com.au FW_2015_11300 G 3 PROJECTS Project Name 22 Arthur Street & 25 Dudley Street, Eltham

22 Arthur Street & 25 Dudley Street Eltham VIC 3095

Drawing Name
BASEMENT LEVEL 02 PLAN (LOT B) 14/12/2018

TOWN PLANNING

1:100 @ A1 Drawing Number



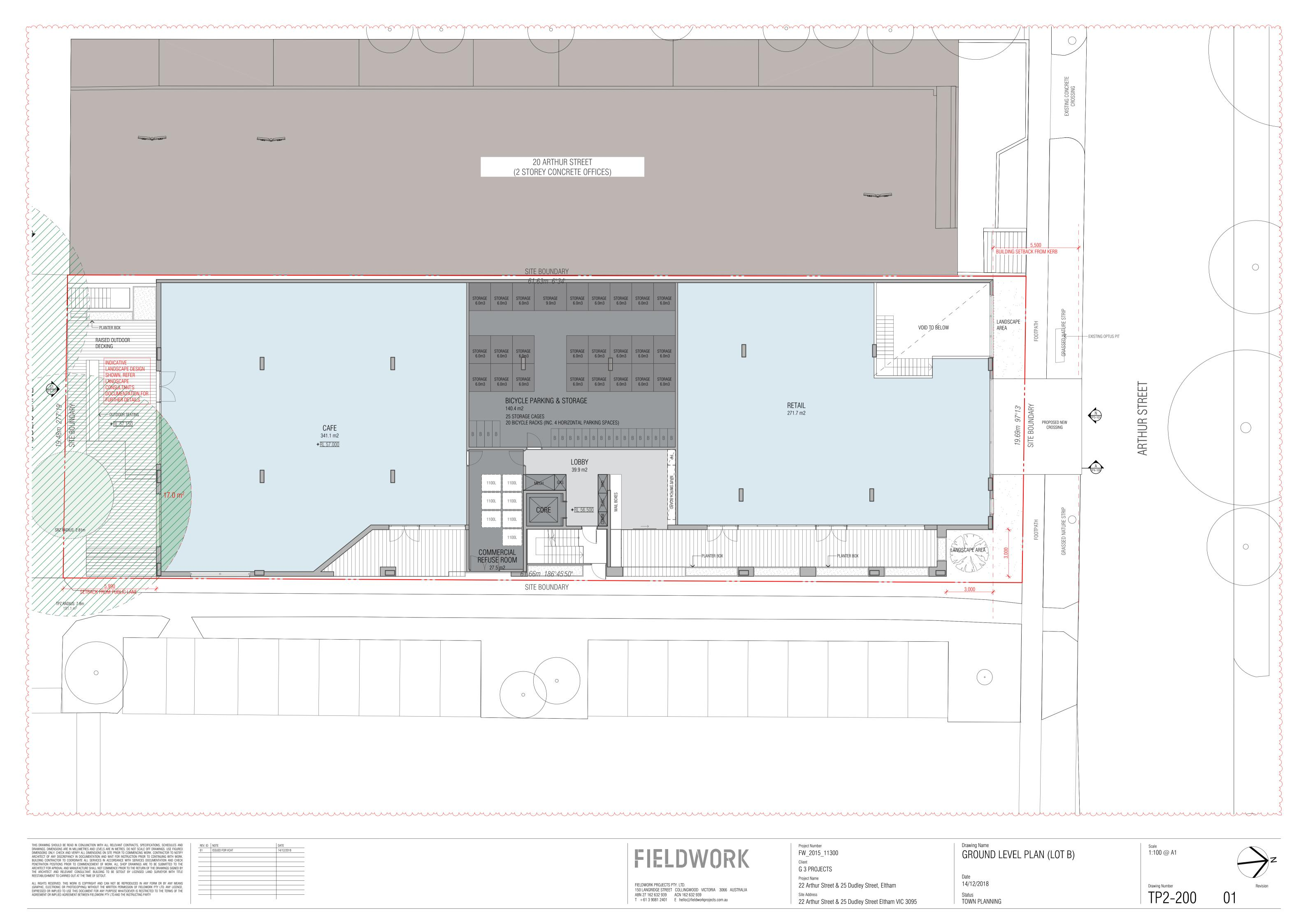
THIS DRAWING SHOULD BE READ IN CONJUNCTION WITH ALL RELEVANT CONTRACTS, SPECIFICATIONS, SCHEDULES AND DRAWINGS. DIMENSIONS ARE IN MILLIMETRES AND LEVELS ARE IN METRES. DO NOT SCALE OFF DRAWINGS. USE FIGURED DIMENSIONS ONLY. CHECK AND VERIFY ALL DIMENSIONS ON SITE PRIOR TO COMMENCING WORK. CONTRACTOR TO NOTIFY ARCHITECT OF ANY DISCREPANCY IN DOCUMENTATION AND WAIT FOR INSTRUCTION PRIOR TO CONTINUING WITH WORK. BUILDING CONTRACTOR TO COORDINATE ALL SERVICES IN ACCORDANCE WITH SERVICES DOCUMENTATION AND CHECK PENETRATION POSITIONS PRIOR TO COMMENCEMENT OF WORK. ALL SHOP DRAWINGS ARE TO BE SUBMITTED TO THE ARCHITECT FOR APROVAL AND MANUFACTURE SHALL NOT COMMENCE PRIOR TO THE RETURN OF THE DRAWINGS SIGNED BY THE ARCHITECT AND RELEVANT CONSULTANT. BUILDING TO BE SETOUT BY LICENSED LAND SURVEYOR WITH TITLE REESTABLISHMENT TO CARRIED OUT AT THE TIME OF SETOUT. ALL RIGHTS RESERVED. THIS WORK IS COPYRIGHT AND CAN NOT BE REPRODUCED IN ANY FORM OR BY ANY MEANS (GRAPHIC, ELECTRONIC OR PHOTOCOPYING) WITHOUT THE WRITTEN PERMISSION OF FIELDWORK PTY LTD. ANY LICENCE, EXPRESSED OR IMPLIED TO USE THIS DOCUMENT FOR ANY PURPOSE WHATSOEVER IS RESTRICTED TO THE TERMS OF THE AGREEMENT OR IMPLIED AGREEMENT BETWEEN FIELDWORK PTY LTD AND THE INSTRUCTING PARTY

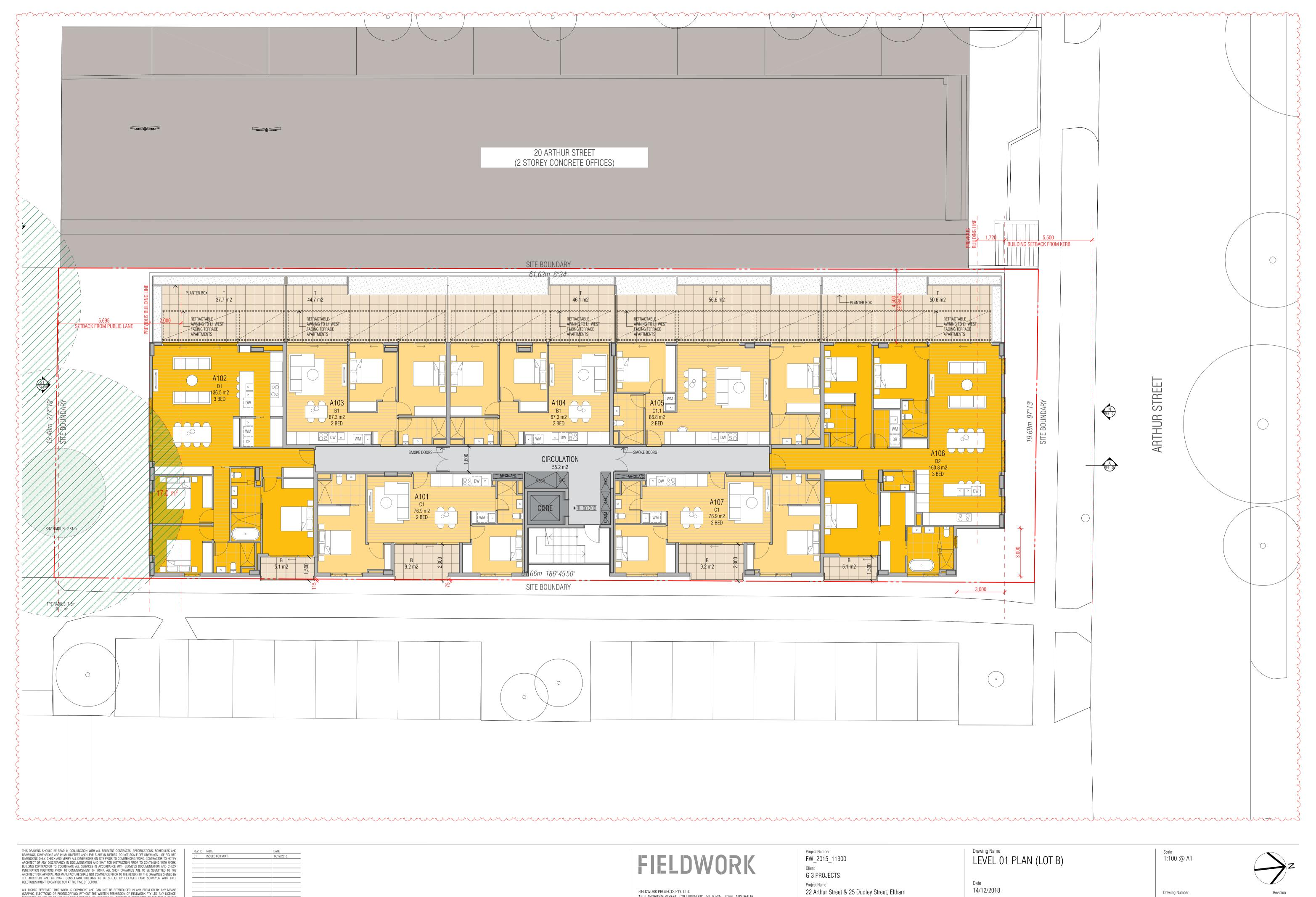
FIELDWORK PROJECTS PTY. LTD. 150 LANGRIDGE STREET COLLINGWOOD VICTORIA 3066 AUSTRALIA


ABN 27 162 632 939 ACN 162 632 939 T +61 3 9081 2401 E hello@fieldworkprojects.com.au

Project Name 22 Arthur Street & 25 Dudley Street, Eltham 22 Arthur Street & 25 Dudley Street Eltham VIC 3095 14/12/2018

TOWN PLANNING







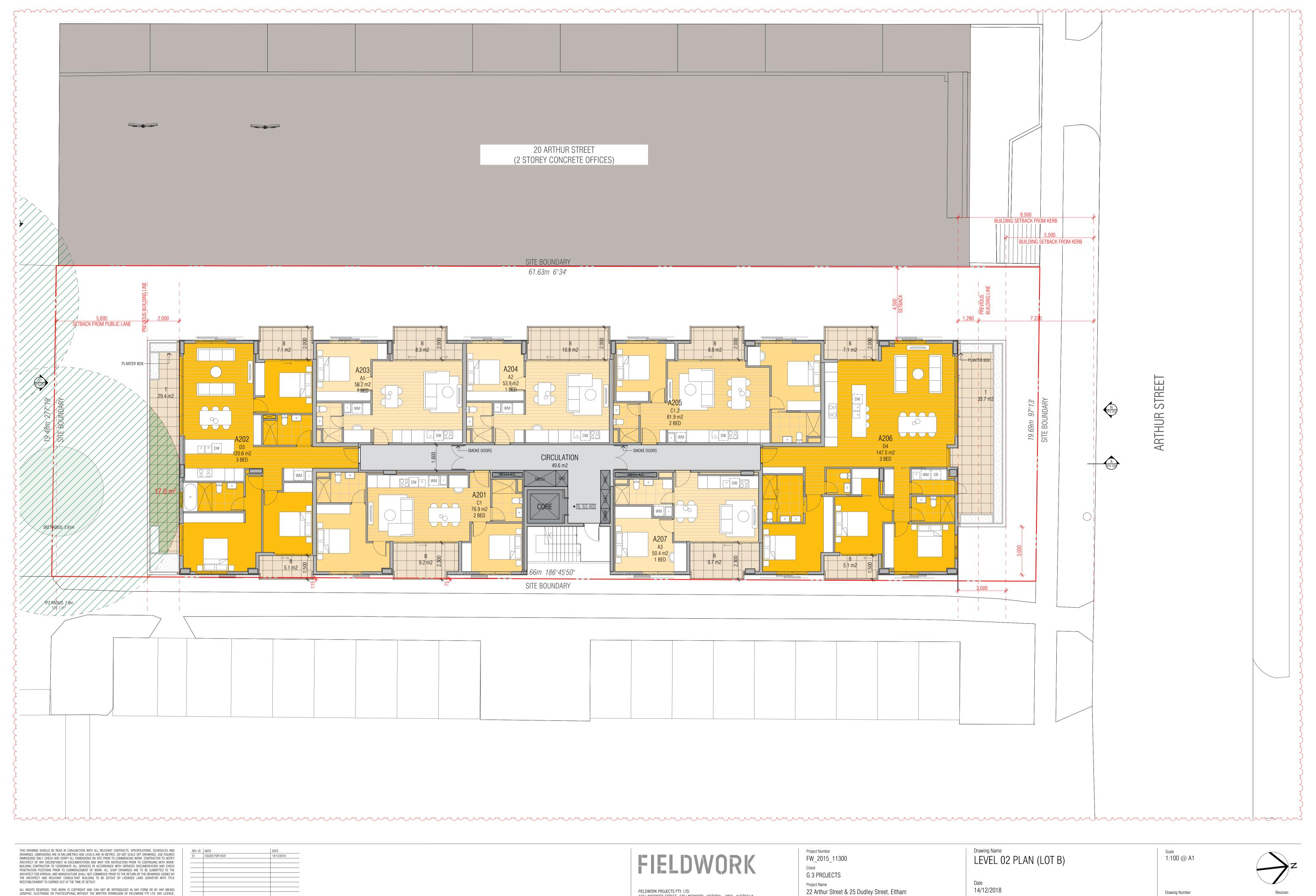
FIELDWORK PROJECTS PTY. LTD.

150 LANGRIDGE STREET COLLINGWOOD VICTORIA 3066 AUSTRALIA
ABN 27 162 632 939 ACN 162 632 939
T +61 3 9081 2401 E hello@fieldworkprojects.com.au

14/12/2018

TOWN PLANNING

22 Arthur Street & 25 Dudley Street Eltham VIC 3095



FIELDWORK PROJECTS PTY. LTD.

150 LANGRIDGE STREET COLLINGWOOD VICTORIA 3066 AUSTRALIA
ABN 27 162 632 939 ACN 162 632 939
T +61 3 9081 2401 E hello@fieldworkprojects.com.au

14/12/2018

TOWN PLANNING

22 Arthur Street & 25 Dudley Street Eltham VIC 3095



22 Arthur Street & 25 Dudley Street, Eltham

22 Arthur Street & 25 Dudley Street Eltham VIC 3095

14/12/2018

TOWN PLANNING



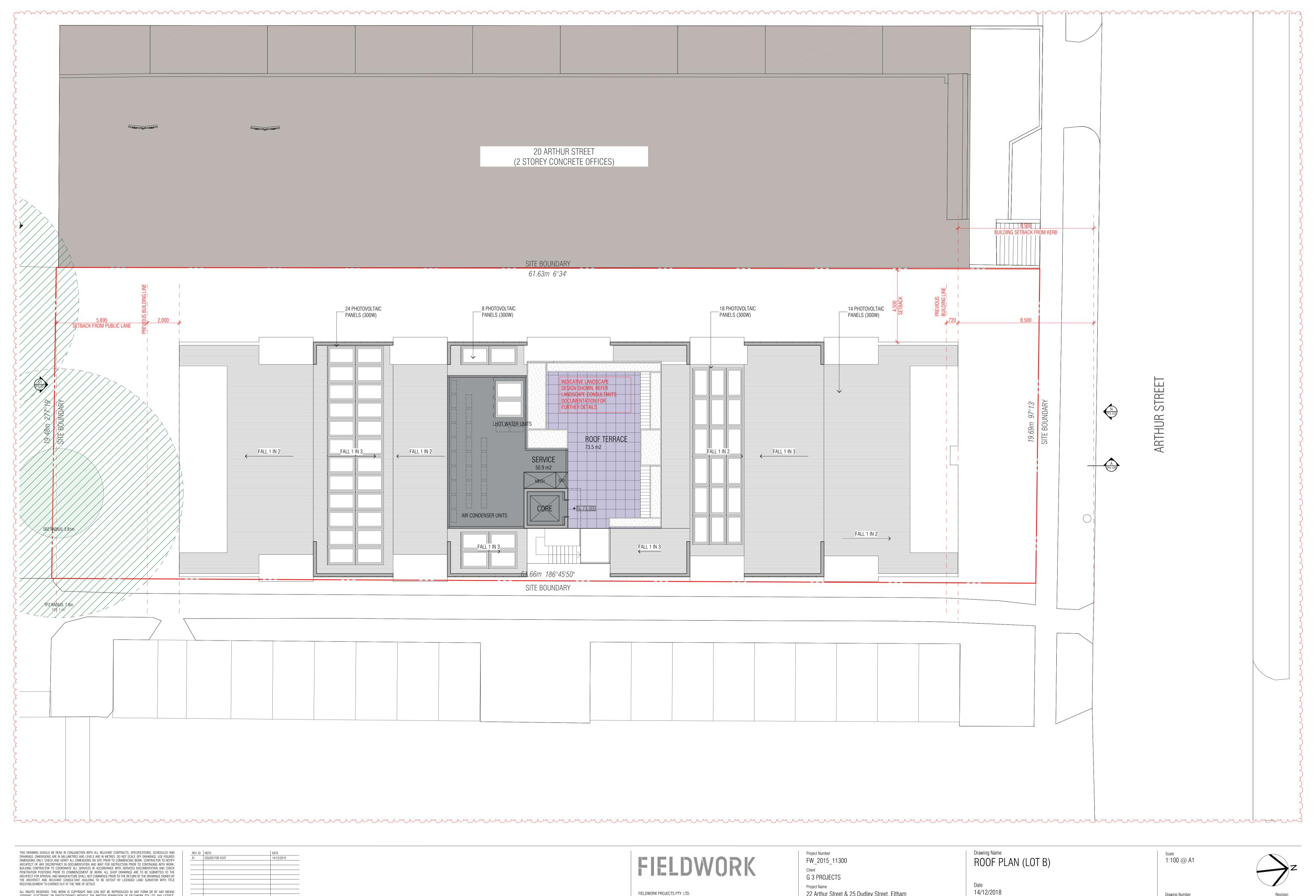
FIELDWORK PROJECTS PTY. LTD.

150 LANGRIDGE STREET COLLINGWOOD VICTORIA 3066 AUSTRALIA
ABN 27 162 632 939 ACN 162 632 939
T +61 3 9081 2401 E hello@fieldworkprojects.com.au

22 Arthur Street & 25 Dudley Street, Eltham

22 Arthur Street & 25 Dudley Street Eltham VIC 3095

TOWN PLANNING



FIELDWORK PROJECTS PTY. LTD.

150 LANGRIDGE STREET COLLINGWOOD VICTORIA 3066 AUSTRALIA

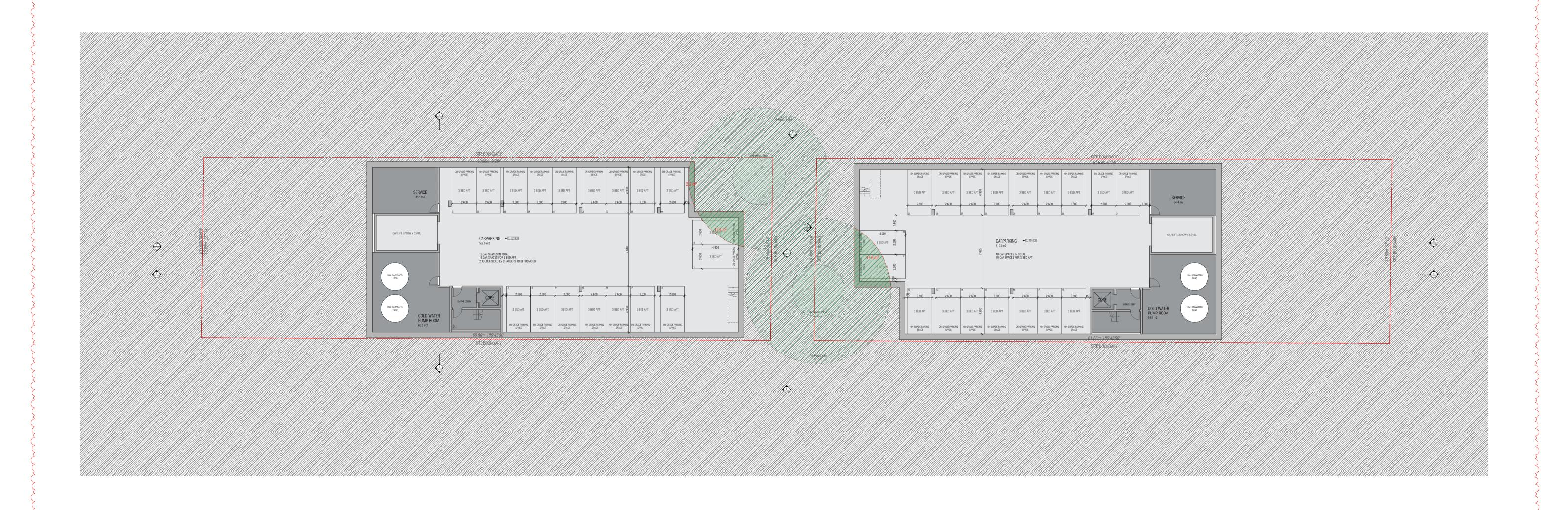
ABN 27 162 632 939 ACN 162 632 939

T +61 3 9081 2401 E hello@fieldworkprojects.com.au

Project Name 22 Arthur Street & 25 Dudley Street, Eltham


22 Arthur Street & 25 Dudley Street Eltham VIC 3095

TOWN PLANNING



THIS DRAWING SHOULD BE READ IN CONJUNCTION WITH ALL RELEVANT CONTRACTS, SPECIFICATIONS, SCHEDULES AND DRAWINGS. DIMENSIONS ARE IN MILLIMETRES AND LEVELS ARE IN METRES. DO NOT SCALE OFF DRAWINGS. USE FIGURED DIMENSIONS ONLY. CHECK AND VERIFY ALL DIMENSIONS ON SITE PRIOR TO COMMENCING WORK. CONTRACTOR TO NOTIFY ARCHITECT OF ANY DISCREPANCY IN DOCUMENTATION AND WAIT FOR INSTRUCTION PRIOR TO CONTINUING WITH WORK. BUILDING CONTRACTOR TO COORDINATE ALL SERVICES IN ACCORDANCE WITH SERVICES DOCUMENTATION AND CHECK PENETRATION POSITIONS PRIOR TO COMMENCEMENT OF WORK. ALL SHOP DRAWINGS ARE TO BE SUBMITTED TO THE ARCHITECT FOR APROVAL AND MANUFACTURE SHALL NOT COMMENCE PRIOR TO THE RETURN OF THE DRAWINGS SIGNED BY THE ARCHITECT AND RELEVANT CONSULTANT. BUILDING TO BE SETOUT BY LICENSED LAND SURVEYOR WITH TITLE REESTABLISHMENT TO CARRIED OUT AT THE TIME OF SETOUT.

ALL RIGHTS RESERVED. THIS WORK IS COPYRIGHT AND CAN NOT BE REPRODUCED IN ANY FORM OR BY ANY MEANS (GRAPHIC, ELECTRONIC OR PHOTOCOPYING) WITHOUT THE WRITTEN PERMISSION OF FIELDWORK PTY LTD. ANY LICENCE, EXPRESSED OR IMPLIED TO USE THIS DOCUMENT FOR ANY PURPOSE WHATSOEVER IS RESTRICTED TO THE TERMS OF THE AGREEMENT OR IMPLIED AGREEMENT BETWEEN FIELDWORK PTY LTD AND THE INSTRUCTING PARTY





Commence and the commen

FIELDWORK PROJECTS PTY. LTD.

150 LANGRIDGE STREET COLLINGWOOD VICTORIA 3066 AUSTRALIA
ABN 27 162 632 939 ACN 162 632 939
T +61 3 9081 2401 E hello@fieldworkprojects.com.au

Project Number
FW_2015_11300
Client
G 3 PROJECTS

Project Name
22 Arthur Street & 25 Dudley Street, Eltham

22 Arthur Street & 25 Dudley Street Eltham VIC 3095

BASEMENT LEVEL 02 PLAN (LOT A & B)

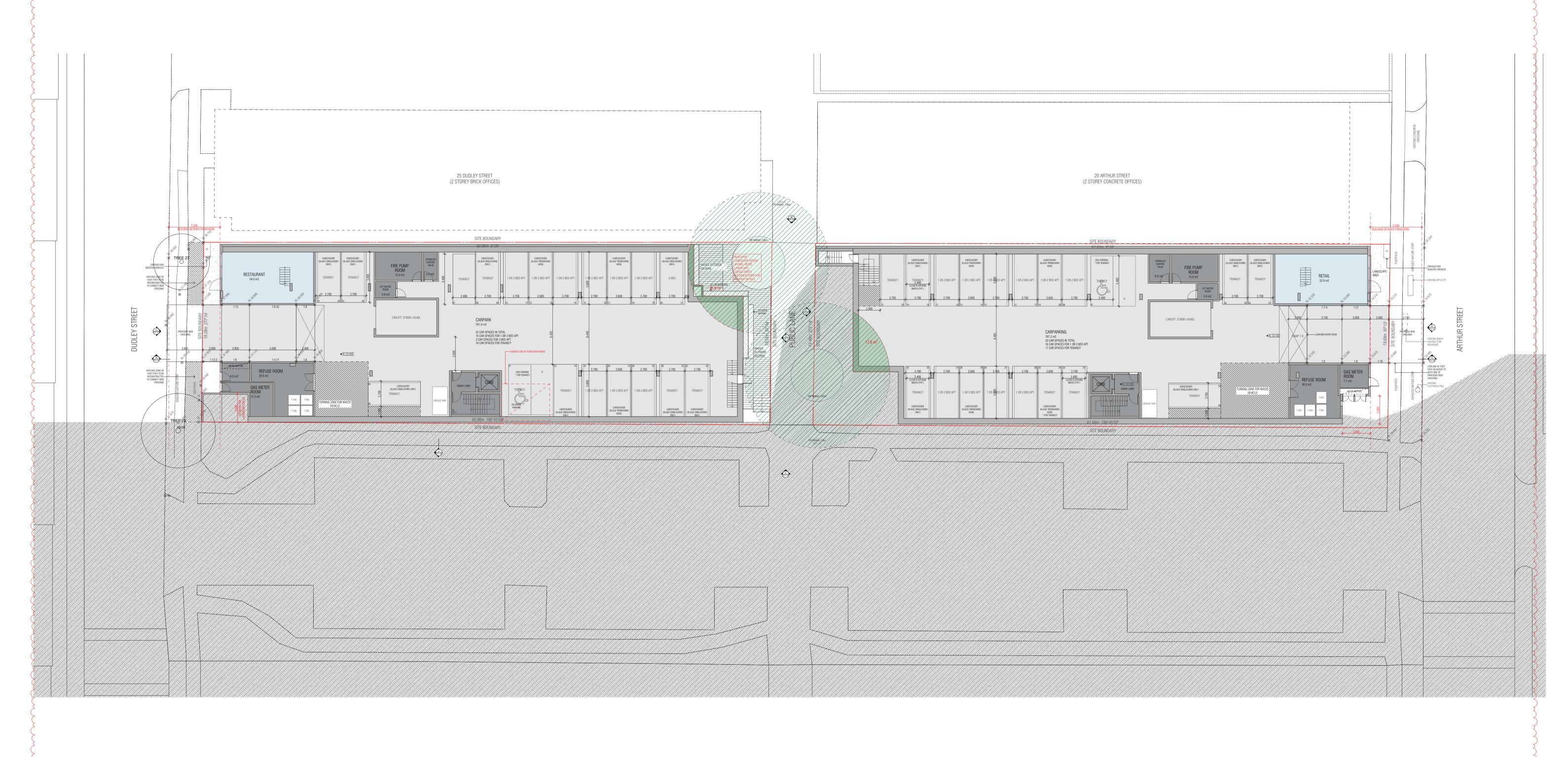
Date 14/12/2018

TOWN PLANNING

Scale 1:200 @ A1

Drawing Number TP2-298

Revision



THIS DRAWING SHOULD BE READ IN CONJUNCTION WITH ALL RELEVANT CONTRACTS, SPECIFICATIONS, SCHEDULES AND DRAWINGS. DIMENSIONS ARE IN MILLIMETRES AND LEVELS ARE IN METRES. DO NOT SCALE OFF DRAWINGS. USE FIGURED DIMENSIONS ONLY. CHECK AND VERIFY ALL DIMENSIONS ON SITE PRIOR TO COMMENCING WORK. CONTRACTOR TO NOTIFY ARCHITECT OF ANY DISCREPANCY IN DOCUMENTATION AND WAIT FOR INSTRUCTION PRIOR TO CONTINUING WITH WORK. BUILDING CONTRACTOR TO COORDINATE ALL SERVICES IN ACCORDANCE WITH SERVICES DOCUMENTATION AND CHECK PENETRATION POSITIONS PRIOR TO COMMENCEMENT OF WORK. ALL SHOP DRAWINGS ARE TO BE SUBMITTED TO THE ARCHITECT FOR APROVAL AND MANUFACTURE SHALL NOT COMMENCE PRIOR TO THE RETURN OF THE DRAWINGS SIGNED BY THE ARCHITECT AND RELEVANT CONSULTANT. BUILDING TO BE SETOUT BY LICENSED LAND SURVEYOR WITH TITLE REESTABLISHMENT TO CARRIED OUT AT THE TIME OF SETOUT.

ALL RIGHTS RESERVED. THIS WORK IS COPYRIGHT AND CAN NOT BE REPRODUCED IN ANY FORM OR BY ANY MEANS (GRAPHIC, ELECTRONIC OR PHOTOCOPYING) WITHOUT THE WRITTEN PERMISSION OF FIELDWORK PTY LTD. ANY LICENCE, EXPRESSED OR IMPLIED TO USE THIS DOCUMENT FOR ANY PURPOSE WHATSOEVER IS RESTRICTED TO THE TERMS OF THE AGREEMENT OR IMPLIED AGREEMENT BETWEEN FIELDWORK PTY LTD AND THE INSTRUCTING PARTY

FIELDWORK

FIELDWORK PROJECTS PTY. LTD.

150 LANGRIDGE STREET COLLINGWOOD VICTORIA 3066 AUSTRALIA
ABN 27 162 632 939 ACN 162 632 939
T +61 3 9081 2401 E hello@fieldworkprojects.com.au

Commence and the commen

Project Number FW_2015_11300 G 3 PROJECTS

22 Arthur Street & 25 Dudley Street Eltham VIC 3095

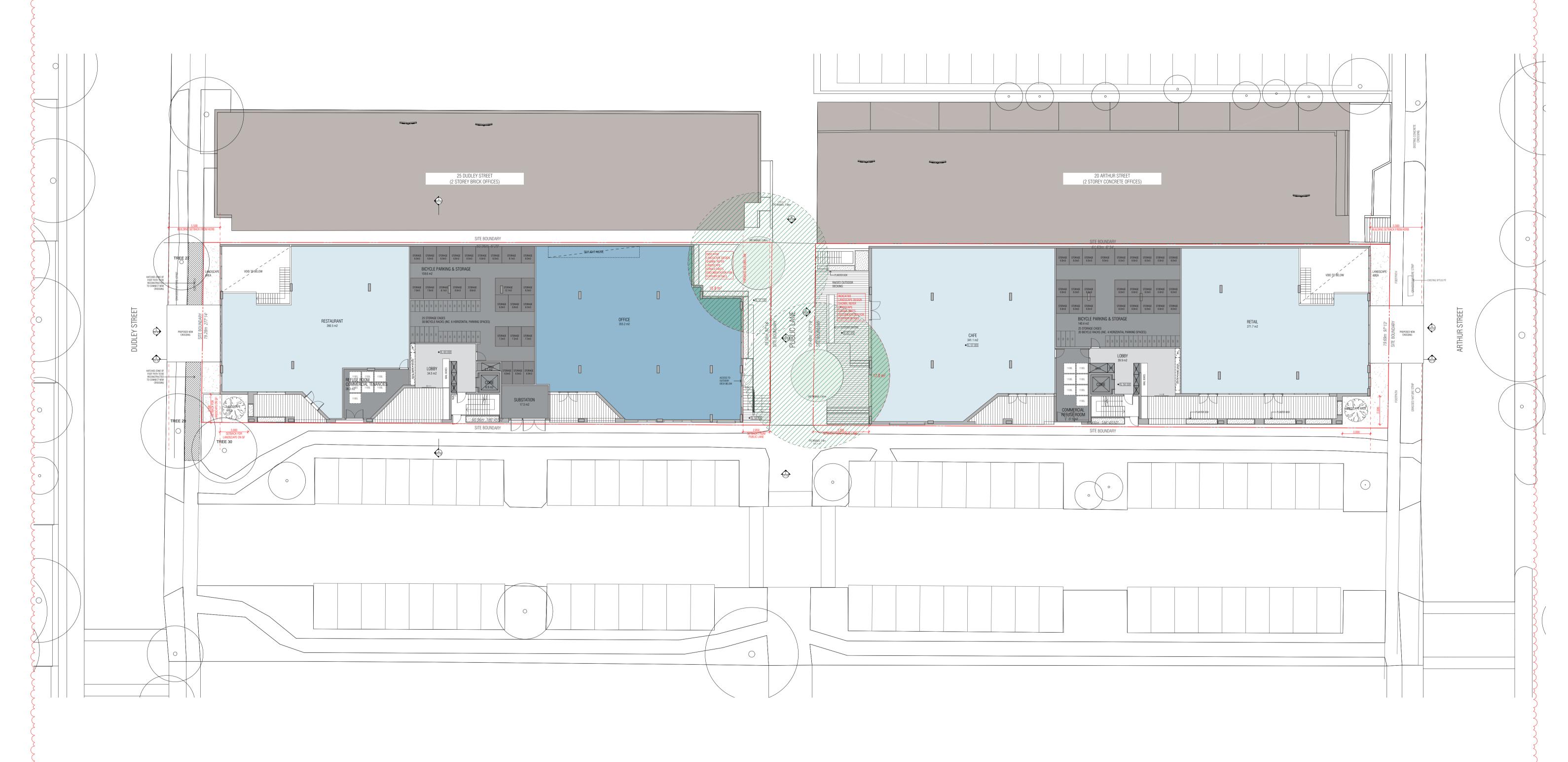
22 Arthur Street & 25 Dudley Street, Eltham

Drawing Name
BASEMENT LEVEL 01 PLAN (LOT A & B)


14/12/2018

TOWN PLANNING

1:200 @ A1



THIS DRAWING SHOULD BE READ IN CONJUNCTION WITH ALL RELEVANT CONTRACTS, SPECIFICATIONS, SCHEDULES AND DRAWINGS. DIMENSIONS ARE IN MILLIMETRES AND LEVELS ARE IN METRES. DO NOT SCALE OFF DRAWINGS. USE FIGURED DIMENSIONS ONLY. CHECK AND VERIFY ALL DIMENSIONS ON SITE PRIOR TO COMMENCING WORK. CONTRACTOR TO NOTIFY ARCHITECT OF ANY DISCREPANCY IN DOCUMENTATION AND WAIT FOR INSTRUCTION PRIOR TO CONTINUING WITH WORK. BUILDING CONTRACTOR TO COORDINATE ALL SERVICES IN ACCORDANCE WITH SERVICES DOCUMENTATION AND CHECK PENETRATION POSITIONS PRIOR TO COMMENCEMENT OF WORK. ALL SHOP DRAWINGS ARE TO BE SUBMITTED TO THE ARCHITECT FOR APROVAL AND MANUFACTURE SHALL NOT COMMENCE PRIOR TO THE RETURN OF THE DRAWINGS SIGNED BY THE ARCHITECT AND RELEVANT CONSULTANT. BUILDING TO BE SETOUT BY LICENSED LAND SURVEYOR WITH TITLE REESTABLISHMENT TO CARRIED OUT AT THE TIME OF SETOUT. ALL RIGHTS RESERVED. THIS WORK IS COPYRIGHT AND CAN NOT BE REPRODUCED IN ANY FORM OR BY ANY MEANS (GRAPHIC, ELECTRONIC OR PHOTOCOPYING) WITHOUT THE WRITTEN PERMISSION OF FIELDWORK PTY LTD. ANY LICENCE, EXPRESSED OR IMPLIED TO USE THIS DOCUMENT FOR ANY PURPOSE WHATSOEVER IS RESTRICTED TO THE TERMS OF THE AGREEMENT OR IMPLIED AGREEMENT BETWEEN FIELDWORK PTY LTD AND THE INSTRUCTING PARTY





FIELDWORK PROJECTS PTY. LTD.

150 LANGRIDGE STREET COLLINGWOOD VICTORIA 3066 AUSTRALIA
ABN 27 162 632 939 ACN 162 632 939
T +61 3 9081 2401 E hello@fieldworkprojects.com.au

Commence and the commen

Project Number FW_2015_11300 G 3 PROJECTS Project Name

22 Arthur Street & 25 Dudley Street, Eltham 22 Arthur Street & 25 Dudley Street Eltham VIC 3095 GROUND FLOOR PLAN (LOT A & B)

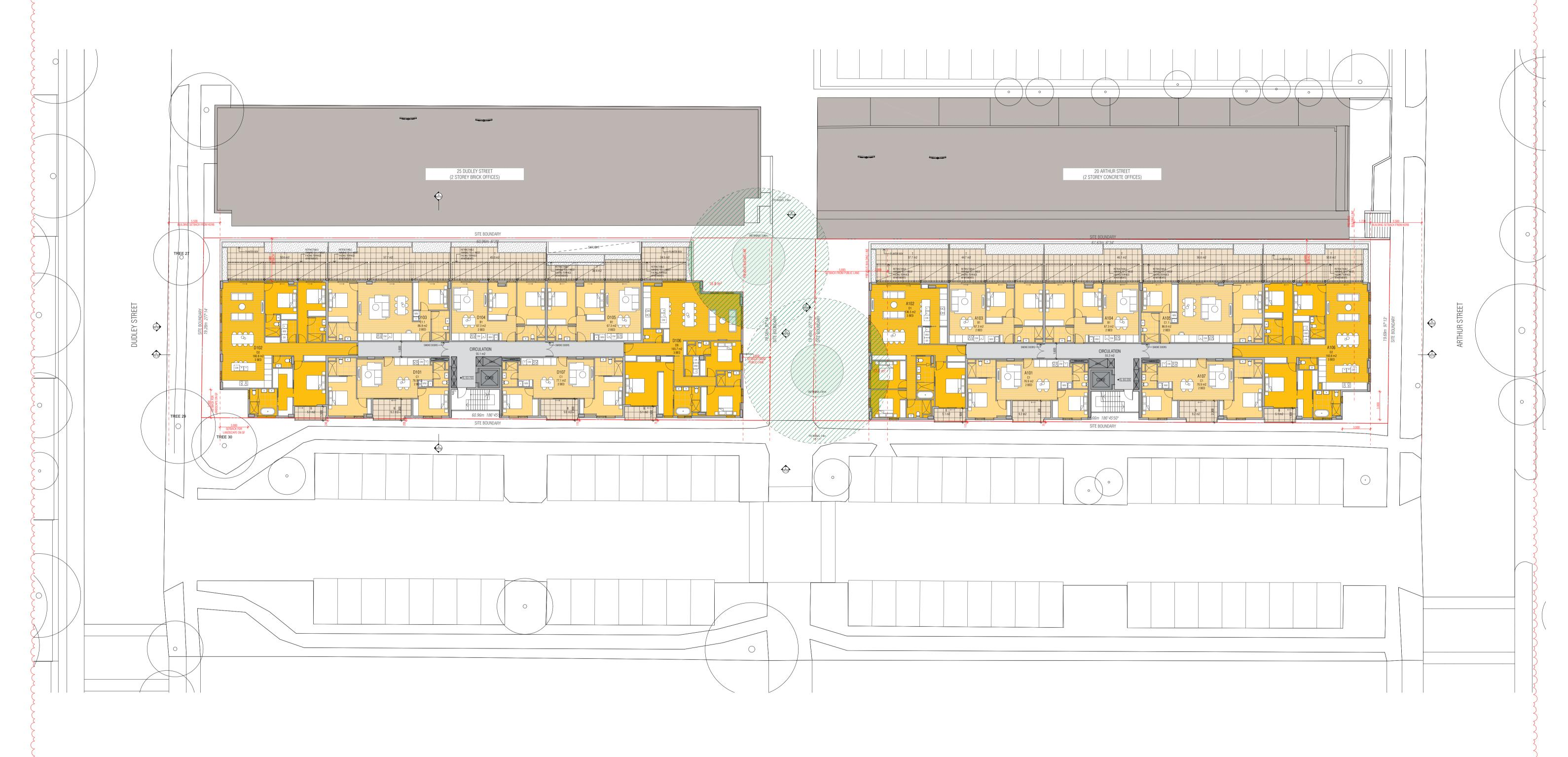
14/12/2018

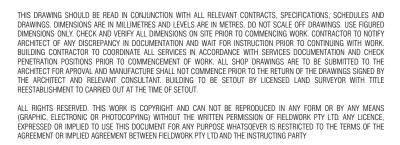
TOWN PLANNING


1:200 @ A1

Drawing Number

TP2-300









FIELDWORK PROJECTS PTY. LTD.

150 LANGRIDGE STREET COLLINGWOOD VICTORIA 3066 AUSTRALIA
ABN 27 162 632 939 ACN 162 632 939
T +61 3 9081 2401 E hello@fieldworkprojects.com.au

Commence and the commen

Project Number
FW_2015_11300
Client
G 3 PROJECTS
Project Name

Project Name
22 Arthur Street & 25 Dudley Street, Eltham
Site Address
22 Arthur Street & 25 Dudley Street Eltham VIC 3095

Drawing Name
LEVEL 01 PLAN (LOT A & B)

Date 14/12/2018

TOWN PLANNING

Scale 1:200 @ A1

Drawing Number TP2-301 01



THIS DRAWING SHOULD BE READ IN CONJUNCTION WITH ALL RELEVANT CONTRACTS, SPECIFICATIONS, SCHEDULES AND DRAWINGS. DIMENSIONS ARE IN MILLIMETRES AND LEVELS ARE IN METRES. DO NOT SCALE OFF DRAWINGS. USE FIGURED DIMENSIONS ONLY. CHECK AND VERIFY ALL DIMENSIONS ON SITE PRIOR TO COMMENCING WORK. CONTRACTOR TO NOTIFY ARCHITECT OF ANY DISCREPANCY IN DOCUMENTATION AND WAIT FOR INSTRUCTION PRIOR TO CONTINUING WITH WORK BUILDING CONTRACTOR TO COORDINATE ALL SERVICES IN ACCORDANCE WITH SERVICES DOCUMENTATION AND CHECK PENETRATION POSITIONS PRIOR TO COMMENCEMENT OF WORK. ALL SHOP DRAWINGS ARE TO BE SUBMITTED TO THIS ARCHITECT FOR APROVAL AND MANUFACTURE SHALL NOT COMMENCE PRIOR TO THE RETURN OF THE DRAWINGS SIGNED BY THE ARCHITECT AND RELEVANT CONSULTANT. BUILDING TO BE SETOUT BY LICENSED LAND SURVEYOR WITH TITLING DESCRIPTION OF THE DRAWINGS SIGNED BY THE ARCHITECT AND RELEVANT CONSULTANT. BUILDING TO BE SETOUT BY LICENSED LAND SURVEYOR WITH TITLING DESCRIPTION.	DRAWINGS. DIMENSIONS ARE IN MILLIMETRES AND LEVELS ARE IN METRES. DO NOT SCALE OFF DRAWINGS. USE FIGURE DIMENSIONS ONLY. CHECK AND VERIFY ALL DIMENSIONS ON SITE PRIOR TO COMMENCING WORK. CONTRACTOR TO NOTIF ARCHITECT OF ANY DISCREPANCY IN DOCUMENTATION AND WAIT FOR INSTRUCTION PRIOR TO CONTINUING WITH WORK BUILDING CONTRACTOR TO COORDINATE ALL SERVICES IN ACCORDANCE WITH SERVICES DOCUMENTATION AND CHEC PENETRATION POSITIONS PRIOR TO COMMENCEMENT OF WORK. ALL SHOP DRAWINGS ARE TO BE SUBMITTED TO THARCHITECT FOR APROVAL AND MANUFACTURE SHALL NOT COMMENCE PRIOR TO THE RETURN OF THE DRAWINGS SIGNED B					
DRAWINGS. DIMENSIONS ARE IN MILLIMETRES AND LEVELS ARE IN METRES. DO NOT SCALE OFF DRAWINGS. USE FIGUREI DIMENSIONS ONLY. CHECK AND VERIFY ALL DIMENSIONS ON SITE PRIOR TO COMMENCING WORK. CONTRACTOR TO NOTIFE ARCHITECT OF ANY DISCREPANCY IN DOCUMENTATION AND WAIT FOR INSTRUCTION PRIOR TO CONTINUING WITH WORK BUILDING CONTRACTOR TO COORDINATE ALL SERVICES IN ACCORDANCE WITH SERVICES DOCUMENTATION AND CHEC PENETRATION POSITIONS PRIOR TO COMMENCEMENT OF WORK. ALL SHOP DRAWINGS ARE TO BE SUBMITTED TO THARCHITECT FOR APROVAL AND MANUFACTURE SHALL NOT COMMENCE PRIOR TO THE RETURN OF THE DRAWINGS SIGNED B THE ARCHITECT AND RELEVANT CONSULTANT. BUILDING TO BE SETOUT BY LICENSED LAND SURVEYOR WITH TITL	DRAWINGS, DIMENSIONS ARE IN MILLIMETRES AND LEVELS ARE IN METRES. DO NOT SCALE OFF DRAWINGS, USE FIGURE DIMENSIONS ONLY, CHECK AND VERIETY ALL DIMENSIONS ON SITE PRIOR TO COMMENCING WORK. CONTRACTOR TO NOTIFE DIMENSIONS ON SITE PRIOR TO COMMENCING WORK. CONTRIUMING WITH WORK BUILDING CONTRACTOR TO COORDINATE ALL SERVICES IN ACCORDANCE WITH SERVICES DOCUMENTATION AND CHEC PENETRATION POSITIONS PRIOR TO COMMENCEMENT OF WORK. ALL SHOP DRAWINGS ARE TO BE SUBMITTED TO THE ARCHITECT FOR APROVAL AND MANUFACTURE SHALL NOT COMMENCE PRIOR TO THE RETURN OF THE DRAWINGS SIGNED BITHE ARCHITECT AND RELEVANT CONSULTANT. BUILDING TO BE SETOUT BY LICENSED LAND SURVEYOR WITH TITL					
Drawings, Dimensions are in Millimetres and Levels are in Metres, do not scale off Drawings, use figure Dimensions only, check and verify all dimensions on site prior to commencing work. Contractor to notify Dimensions only, check and verify and the properties of the properties of the controlling with work Building contractor to coordinate all services in accordance with services documentation and chec Penetration positions prior to commencement of work. All shop drawings are to be submitted to the Rachiffect for approval and manufacture shall not commence prior to the return of the Drawings isgned be the Archiffect and relevant consultant. Building to be setout by licensed land surveyor with title archiffect of the proposal and consultant.	Drawings, Dimensions are in millimetres and levels are in metres, do not scale off drawings, use figure bindensions only, check and verify all dimensions on site prior to commencing work. Contractor to notify architect of any discrepancy in documentation and wait for instruction prior to continuing with work building contractor to coordinate all services in accordance with services documentation and chec penetration positions prior to commencement of work. All shop drawings are to be submitted to the architect for approval and manufacture shall not commence prior to the return of the drawings signed be the architect and relevant consultant. Building to be setout by licensed land surveyor with titl					
DIMENSIONS ONLY. CHECK AND VERIFY ALL DIMENSIONS ON SITE PRIOR TO COMMENCING WORK. CONTRACTOR TO NOTIF ARCHITECT OF ANY DISCREPANCY IN DOCUMENTATION AND WAIT FOR INSTRUCTION PRIOR TO CONTINUING WITH WOR BUILDING CONTRACTOR TO COODDINATE ALL SERVICES IN ACCORDANCE WITH SERVICES DOCUMENTATION AND CHEC PENETRATION POSITIONS PRIOR TO COMMENCEMENT OF WORK. ALL SHOP DRAWINGS ARE TO BE SUBMITTED TO THE ARCHITECT FOR APROVAL AND MANUFACTURE SHALL NOT COMMENCE PRIOR TO THE RETURN OF THE DRAWINGS SIGNED BE THE ARCHITECT AND RELEVANT CONSULTANT. BUILDING TO BE SETOUT BY LICENSED LAND SURVEYOR WITH TITL	Dimensions only, check and verify all dimensions on site prior to commencing work, contractor to notify architect of any discrepancy in documentation and wait for instruction prior to continuing with wor difference to company the continuing with wor difference to company the continuing and checipenstation positions prior to commencement of work, all shop drawings are to be submitted to the architect for approval and manufacture shall not commence prior to the return of the drawings signed by the architect and relevant consultant, building to be setout by licensed land surveyor with title architect and relevant consultant.	THIS DRAWING SHOUL) be read in conjunction	I WITH ALL RELEVANT C	ONTRACTS. SPECIFICATIONS	. SCHEDULES AN
DIMENSIONS ONLY, CHECK AND VERIFY ALL DIMENSIONS ON SITE PRIOR TO COMMENCING WORK. CONTRACTOR TO NOTIF ARCHITECT OF ANY DISCREPANCY IN DOCUMENTATION AND WAIT FOR INSTRUCTION PRIOR TO CONTINUING WITH WOR BUILDING CONTRACTOR TO COORDINATE ALL SERVICES IN ACCORDANCE WITH SERVICES DOCUMENTATION AND CHEC PENETRATION POSITIONS PRIOR TO COMMENCEMENT OF WORK. ALL SHOP DRAWINGS ARE TO BE SUBMITTED TO TH ARCHITECT FOR APROVAL AND MANUFACTURE SHALL NOT COMMENCE PRIOR TO THE RETURN OF THE DRAWINGS SIGNED BE THE ARCHITECT AND RELEVANT CONSULTANT. BUILDING TO BE SETOUT BY LICENSED LAND SURVEYOR WITH TITL	Dimensions only, check and verify all dimensions on site prior to commencing work, contractor to notify architect of any discrepancy in documentation and wait for instruction prior to continuing with wor difference to company the continuing with wor difference to company the continuing and checipenstation positions prior to commencement of work, all shop drawings are to be submitted to the architect for approval and manufacture shall not commence prior to the return of the drawings signed by the architect and relevant consultant, building to be setout by licensed land surveyor with title architect and relevant consultant.	DRAWINGS DIMENSION	IC ADE IN MILLIMETREC AND	LEVELO ADE IN METDEO	DO NOT COME OFF DRAW!	NOC LICE FIGURE
ARCHITECT OF ANY DISCREPANCY IN DOCUMENTATION AND WAIT FOR INSTRUCTION PRIOR TO CONTINUING WITH WOR BUILDING CONTRACTOR TO COORDINATE ALL SERVICES IN ACCORDANCE WITH SERVICES DOCUMENTATION AND CHEC PENETRATION POSITIONS PRIOR TO COMMENCEMENT OF WORK. ALL SHOP DRAWINGS ARE TO BE SUBMITTED TO THE ARCHITECT FOR APROVAL AND MANUFACTURE SHALL NOT COMMENCE PRIOR TO THE RETURN OF THE DRAWINGS SIGNED BE THE ARCHITECT AND RELEVANT CONSULTANT. BUILDING TO BE SETOUT BY LICENSED LAND SURVEYOR WITH TITI	Architect of any discrepancy in documentation and wait for instruction prior to continuing with wor Building Contractor to Coordinate all Services in accordance with services documentation and chec Penetration Positions prior to commencement of work. All shop drawings are to be submitted to the Architect for aproval and manufacture shall not commence prior to the return of the drawings signed be the architect and relevant consultant. Building to be setout by licensed land surveyor with titl					
BUILDING CONTRACTOR TO COORDINATE ALL SERVICES IN ACCORDANCE WITH SERVICES DOCUMENTATION AND CHECE PENETRATION POSITIONS PRIOR TO COMMENCEMENT OF WORK. ALL SHOP DRAWINGS ARE TO BE SUBMITTED TO THE ARCHITECT FOR APROVAL AND MANUFACTURE SHALL NOT COMMENCE PRIOR TO THE RETURN OF THE DRAWINGS SIGNED BY THE ARCHITECT AND RELEVANT CONSULTANT. BUILDING TO BE SETOUT BY LICENSED LAND SURVEYOR WITH TITL	Building contractor to coordinate all services in accordance with services documentation and chec Penetration positions prior to commencement of work. All shop drawings are to be submitted to the Architect for aproval and manufacture shall not commence prior to the return of the architect The Architect and relevant consultant. Building to be setout by licensed land surveyor with titi	DIMENSIONS ONLY, CH	CK AND VERIFY ALL DIMENS	IONS ON SITE PRIOR TO	COMMENCING WORK, CONT	RACTOR TO NOTIF
BUILDING CONTRACTOR TO COORDINATE ALL SERVICES IN ACCORDANCE WITH SERVICES DOCUMENTATION AND CHEC PENETRATION POSITIONS PRIOR TO COMMENCEMENT OF WORK. ALL SHOP DRAWINGS ARE TO BE SUBMITTED TO THE ARCHITECT FOR APROVAL AND MANUFACTURE SHALL NOT COMMENCE PRIOR TO THE RETURN OF THE ARWINGS SIGNED F THE ARCHITECT AND RELEVANT CONSULTANT. BUILDING TO BE SETOUT BY LICENSED LAND SURVEYOR WITH TITI	Building contractor to coordinate all services in accordance with services documentation and chec Penetration positions prior to commencement of work. All shop drawings are to be submitted to the Architect for aproval and manufacture shall not commence prior to the return of the drawings signed in The Architect and relevant consultant. Building to be setout by licensed land surveyor with titi	ADCLUTECT OF ANY DIS	COPEDANION IN DOCUMENTAT	TON AND WAIT FOR INC.	TRUCTION DRIOD TO CONTIN	ILIING WITH WOD
PENETRATION POSITIONS PRIOR TO COMMENCEMENT OF WORK. ALL SHOP DRAWINGS ARE TO BE SUBMITTED TO THE ARCHITECT FOR APROVAL AND MANUFACTURE SHALL NOT COMMENCE PRIOR TO THE RETURN OF THE DRAWINGS SIGNED BE THE ARCHITECT AND RELEVANT CONSULTANT. BUILDING TO BE SETOUT BY LICENSED LAND SURVEYOR WITH TITL	PENETRATION POSITIONS PRIOR TO COMMENCEMENT OF WORK. ALL SHOP DRAWINGS ARE TO BE SUBMITTED TO TH ARCHITECT FOR APROVAL AND MANUFACTURE SHALL NOT COMMENCE PRIOR TO THE RETURN OF THE DRAWINGS SIGNED E THE ARCHITECT AND RELEVANT CONSULTANT. BUILDING TO BE SETOUT BY LICENSED LAND SURVEYOR WITH TITL	ARCHITECT OF ANY DIS	SCHEPANCT IN DUCUMENTAL	ION AND WALL FUR INS	TRUCTION PRIOR TO CONTIN	IUING WITH WUR
ARCHITECT FOR APROVAL AND MANUFACTURE SHALL NOT COMMENCE PRIOR TO THE RETURN OF THE DRAWINGS SIGNED E THE ARCHITECT AND RELEVANT CONSULTANT. BUILDING TO BE SETOUT BY LICENSED LAND SURVEYOR WITH TITL	ARCHITECT FOR APROVAL AND MANUFACTURE SHALL NOT COMMENCE PRIOR TO THE RETURN OF THE DRAWINGS SIGNED E THE ARCHITECT AND RELEVANT CONSULTANT. BUILDING TO BE SETOUT BY LICENSED LAND SURVEYOR WITH TITL	BUILDING CONTRACTOR	₹ TO COORDINATE ALL SERV	ICES IN ACCORDANCE 1	WITH SERVICES DOCUMENT.	ATION AND CHEC
ARCHITECT FOR APROVAL AND MANUFACTURE SHALL NOT COMMENCE PRIOR TO THE RETURN OF THE DRAWINGS SIGNED E THE ARCHITECT AND RELEVANT CONSULTANT. BUILDING TO BE SETOUT BY LICENSED LAND SURVEYOR WITH TITL	ARCHITECT FOR APROVAL AND MANUFACTURE SHALL NOT COMMENCE PRIOR TO THE RETURN OF THE DRAWINGS SIGNED E THE ARCHITECT AND RELEVANT CONSULTANT. BUILDING TO BE SETOUT BY LICENSED LAND SURVEYOR WITH TITL	DENETRATION DOCITION	IC DDIOD TO COMMENCEME	NT OF WORK ALL CUO	D DDAWINGS ARE TO BE S	LIDMITTED TO TI
THE ARCHITECT AND RELEVANT CONSULTANT. BUILDING TO BE SETOUT BY LICENSED LAND SURVEYOR WITH TITLE	THE ARCHITECT AND RELEVANT CONSULTANT. BUILDING TO BE SETOUT BY LICENSED LAND SURVEYOR WITH TITL					
THE ARCHITECT AND RELEVANT CONSULTANT. BUILDING TO BE SETOUT BY LICENSED LAND SURVEYOR WITH TITLE	THE ARCHITECT AND RELEVANT CONSULTANT. BUILDING TO BE SETOUT BY LICENSED LAND SURVEYOR WITH TITL	ARCHITECT FOR APROV	AL AND MANUFACTURE SHALL	L NOT COMMENCE PRIOF	R TO THE RETURN OF THE DR.	AWINGS SIGNED F
DEECTARI ISHMENT TO CARRIED OUT AT THE TIME OF SETOUT	REESTABLISHMENT TO CARRIED OUT AT THE TIME OF SETOUT.	THE ARCHITECT AND	RELEVANT CONSULTANT. BU	JILDING TO BE SETOUT	BY LICENSED LAND SUR	VEYOR WITH IIII
	THE STABLISH WENT TO CATHLED GOT AT THE THAT OF SETOOT.	REESTARI ISHMENT TO	ARRIED OLIT AT THE TIME OF	SETOLIT		
TILEOTABLIOTINICAT TO GAITHLE GOT AT THE TIME OF GETOOT.		TILLOTTIDLIOTIVILIAT TO	MINIED OOT AT THE HIVE OF	OLIOOI.		

ALL RIGHTS RESERVED. THIS WORK IS COPYRIGHT AND CAN NOT BE REPRODUCED IN ANY FORM OR BY ANY MEANS (GRAPHIC, ELECTRONIC OR PHOTOCOPYING) WITHOUT THE WRITTEN PERMISSION OF FIELDWORK PTY LTD. ANY LICENCE, EXPRESSED OR IMPLIED TO USE THIS DOCUMENT FOR ANY PURPOSE WHATSOEVER IS RESTRICTED TO THE TERMS OF THE AGREEMENT OR IMPLIED AGREEMENT BETWEEN FIELDWORK PTY LTD AND THE INSTRUCTING PARTY

FIELDWORK

FIELDWORK PROJECTS PTY. LTD.

150 LANGRIDGE STREET COLLINGWOOD VICTORIA 3066 AUSTRALIA
ABN 27 162 632 939 ACN 162 632 939
T +61 3 9081 2401 E hello@fieldworkprojects.com.au

Project Number FW_2015_11300 G 3 PROJECTS

22 Arthur Street & 25 Dudley Street, Eltham

22 Arthur Street & 25 Dudley Street Eltham VIC 3095

14/12/2018

TOWN PLANNING

Drawing Name LEVEL 02 PLAN (LOT A & B)

Scale 1:200 @ A1 Drawing Number

TP2-302



THIS DRAWING SHOULD BE READ IN CONJUNCTION WITH ALL RELEVANT CONTRACTS, SPECIFICATIONS, SCHEDULES AND DRAWINGS. DIMENSIONS ARE IN MILLIMETRES AND LEVELS ARE IN METRES. DO NOT SCALE OFF DRAWINGS. USE FIGURED DIMENSIONS ONLY. CHECK AND VERIFY ALL DIMENSIONS ON SITE PRIOR TO COMMENCING WORK. CONTRACTOR TO NOTIFY ARCHITECT OF ANY DISCREPANCY IN DOCUMENTATION AND WAIT FOR INSTRUCTION PRIOR TO CONTINUING WITH WORK BUILDING CONTRACTOR TO COORDINATE ALL SERVICES IN ACCORDANCE WITH SERVICES DOCUMENTATION AND CHECK PENETRATION POSITIONS PRIOR TO COMMENCEMENT OF WORK. ALL SHOP DRAWINGS ARE TO BE SUBMITTED TO THIS ARCHITECT FOR APROVAL AND MANUFACTURE SHALL NOT COMMENCE PRIOR TO THE RETURN OF THE DRAWINGS SIGNED BY THE ARCHITECT AND RELEVANT CONSULTANT. BUILDING TO BE SETOUT BY LICENSED LAND SURVEYOR WITH TITLING DESCRIPTION OF THE DRAWINGS SIGNED BY THE ARCHITECT AND RELEVANT CONSULTANT. BUILDING TO BE SETOUT BY LICENSED LAND SURVEYOR WITH TITLING DESCRIPTION.	DRAWINGS. DIMENSIONS ARE IN MILLIMETRES AND LEVELS ARE IN METRES. DO NOT SCALE OFF DRAWINGS. USE FIGURE DIMENSIONS ONLY. CHECK AND VERIFY ALL DIMENSIONS ON SITE PRIOR TO COMMENCING WORK. CONTRACTOR TO NOTIF ARCHITECT OF ANY DISCREPANCY IN DOCUMENTATION AND WAIT FOR INSTRUCTION PRIOR TO CONTINUING WITH WORK BUILDING CONTRACTOR TO COORDINATE ALL SERVICES IN ACCORDANCE WITH SERVICES DOCUMENTATION AND CHEC PENETRATION POSITIONS PRIOR TO COMMENCEMENT OF WORK. ALL SHOP DRAWINGS ARE TO BE SUBMITTED TO THARCHITECT FOR APROVAL AND MANUFACTURE SHALL NOT COMMENCE PRIOR TO THE RETURN OF THE DRAWINGS SIGNED B					
DRAWINGS. DIMENSIONS ARE IN MILLIMETRES AND LEVELS ARE IN METRES. DO NOT SCALE OFF DRAWINGS. USE FIGUREI DIMENSIONS ONLY. CHECK AND VERIFY ALL DIMENSIONS ON SITE PRIOR TO COMMENCING WORK. CONTRACTOR TO NOTIFE ARCHITECT OF ANY DISCREPANCY IN DOCUMENTATION AND WAIT FOR INSTRUCTION PRIOR TO CONTINUING WITH WORK BUILDING CONTRACTOR TO COORDINATE ALL SERVICES IN ACCORDANCE WITH SERVICES DOCUMENTATION AND CHEC PENETRATION POSITIONS PRIOR TO COMMENCEMENT OF WORK. ALL SHOP DRAWINGS ARE TO BE SUBMITTED TO THARCHITECT FOR APROVAL AND MANUFACTURE SHALL NOT COMMENCE PRIOR TO THE RETURN OF THE DRAWINGS SIGNED B THE ARCHITECT AND RELEVANT CONSULTANT. BUILDING TO BE SETOUT BY LICENSED LAND SURVEYOR WITH TITL	DRAWINGS, DIMENSIONS ARE IN MILLIMETRES AND LEVELS ARE IN METRES. DO NOT SCALE OFF DRAWINGS, USE FIGURE DIMENSIONS ONLY, CHECK AND VERIETY ALL DIMENSIONS ON SITE PRIOR TO COMMENCING WORK. CONTRACTOR TO NOTIFE DIMENSIONS ON SITE PRIOR TO COMMENCING WORK. CONTRIUMING WITH WORK BUILDING CONTRACTOR TO COORDINATE ALL SERVICES IN ACCORDANCE WITH SERVICES DOCUMENTATION AND CHEC PENETRATION POSITIONS PRIOR TO COMMENCEMENT OF WORK. ALL SHOP DRAWINGS ARE TO BE SUBMITTED TO THE ARCHITECT FOR APROVAL AND MANUFACTURE SHALL NOT COMMENCE PRIOR TO THE RETURN OF THE DRAWINGS SIGNED BITHE ARCHITECT AND RELEVANT CONSULTANT. BUILDING TO BE SETOUT BY LICENSED LAND SURVEYOR WITH TITL					
Drawings, Dimensions are in Millimetres and Levels are in Metres, do not scale off Drawings, use figure Dimensions only, check and verify all dimensions on site prior to commencing work. Contractor to notify Dimensions only, check and verify and the properties of the properties of the controlling with work Building contractor to coordinate all services in accordance with services documentation and chec Penetration positions prior to commencement of work. All shop drawings are to be submitted to the Rachiffect for approval and manufacture shall not commence prior to the return of the Drawings isgned be the Archiffect and relevant consultant. Building to be setout by licensed land surveyor with title archiffect of the proposal and consultant.	Drawings, Dimensions are in millimetres and levels are in metres, do not scale off drawings, use figure bindensions only, check and verify all dimensions on site prior to commencing work. Contractor to notify architect of any discrepancy in documentation and wait for instruction prior to continuing with work building contractor to coordinate all services in accordance with services documentation and chec penetration positions prior to commencement of work. All shop drawings are to be submitted to the architect for approval and manufacture shall not commence prior to the return of the drawings signed be the architect and relevant consultant. Building to be setout by licensed land surveyor with titl					
DIMENSIONS ONLY. CHECK AND VERIFY ALL DIMENSIONS ON SITE PRIOR TO COMMENCING WORK. CONTRACTOR TO NOTIF ARCHITECT OF ANY DISCREPANCY IN DOCUMENTATION AND WAIT FOR INSTRUCTION PRIOR TO CONTINUING WITH WOR BUILDING CONTRACTOR TO COODDINATE ALL SERVICES IN ACCORDANCE WITH SERVICES DOCUMENTATION AND CHEC PENETRATION POSITIONS PRIOR TO COMMENCEMENT OF WORK. ALL SHOP DRAWINGS ARE TO BE SUBMITTED TO THE ARCHITECT FOR APROVAL AND MANUFACTURE SHALL NOT COMMENCE PRIOR TO THE RETURN OF THE DRAWINGS SIGNED BE THE ARCHITECT AND RELEVANT CONSULTANT. BUILDING TO BE SETOUT BY LICENSED LAND SURVEYOR WITH TITL	Dimensions only, check and verify all dimensions on site prior to commencing work, contractor to notify architect of any discrepancy in documentation and wait for instruction prior to continuing with wor difference to company the continuing with wor difference to company the continuing and checipenstation positions prior to commencement of work, all shop drawings are to be submitted to the architect for approval and manufacture shall not commence prior to the return of the drawings signed by the architect and relevant consultant, building to be setout by licensed land surveyor with title architect and relevant consultant.	THIS DRAWING SHOUL) be read in conjunction	I WITH ALL RELEVANT C	ONTRACTS. SPECIFICATIONS	. SCHEDULES AN
DIMENSIONS ONLY, CHECK AND VERIFY ALL DIMENSIONS ON SITE PRIOR TO COMMENCING WORK. CONTRACTOR TO NOTIF ARCHITECT OF ANY DISCREPANCY IN DOCUMENTATION AND WAIT FOR INSTRUCTION PRIOR TO CONTINUING WITH WOR BUILDING CONTRACTOR TO COORDINATE ALL SERVICES IN ACCORDANCE WITH SERVICES DOCUMENTATION AND CHEC PENETRATION POSITIONS PRIOR TO COMMENCEMENT OF WORK. ALL SHOP DRAWINGS ARE TO BE SUBMITTED TO TH ARCHITECT FOR APROVAL AND MANUFACTURE SHALL NOT COMMENCE PRIOR TO THE RETURN OF THE DRAWINGS SIGNED BE THE ARCHITECT AND RELEVANT CONSULTANT. BUILDING TO BE SETOUT BY LICENSED LAND SURVEYOR WITH TITL	Dimensions only, check and verify all dimensions on site prior to commencing work, contractor to notify architect of any discrepancy in documentation and wait for instruction prior to continuing with wor difference to company the continuing with wor difference to company the continuing and checipenstation positions prior to commencement of work, all shop drawings are to be submitted to the architect for approval and manufacture shall not commence prior to the return of the drawings signed by the architect and relevant consultant, building to be setout by licensed land surveyor with title architect and relevant consultant.	DRAWINGS DIMENSION	IC ADE IN MILLIMETREC AND	LEVELO ADE IN METDEO	DO NOT COME OFF DRAW!	NOC LICE FIGURE
ARCHITECT OF ANY DISCREPANCY IN DOCUMENTATION AND WAIT FOR INSTRUCTION PRIOR TO CONTINUING WITH WOR BUILDING CONTRACTOR TO COORDINATE ALL SERVICES IN ACCORDANCE WITH SERVICES DOCUMENTATION AND CHEC PENETRATION POSITIONS PRIOR TO COMMENCEMENT OF WORK. ALL SHOP DRAWINGS ARE TO BE SUBMITTED TO THE ARCHITECT FOR APROVAL AND MANUFACTURE SHALL NOT COMMENCE PRIOR TO THE RETURN OF THE DRAWINGS SIGNED BE THE ARCHITECT AND RELEVANT CONSULTANT. BUILDING TO BE SETOUT BY LICENSED LAND SURVEYOR WITH TITI	Architect of any discrepancy in documentation and wait for instruction prior to continuing with wor Building Contractor to Coordinate all Services in accordance with services documentation and chec Penetration Positions prior to commencement of work. All shop drawings are to be submitted to the Architect for aproval and manufacture shall not commence prior to the return of the drawings signed be the architect and relevant consultant. Building to be setout by licensed land surveyor with titl					
BUILDING CONTRACTOR TO COORDINATE ALL SERVICES IN ACCORDANCE WITH SERVICES DOCUMENTATION AND CHECE PENETRATION POSITIONS PRIOR TO COMMENCEMENT OF WORK. ALL SHOP DRAWINGS ARE TO BE SUBMITTED TO THE ARCHITECT FOR APROVAL AND MANUFACTURE SHALL NOT COMMENCE PRIOR TO THE RETURN OF THE DRAWINGS SIGNED BY THE ARCHITECT AND RELEVANT CONSULTANT. BUILDING TO BE SETOUT BY LICENSED LAND SURVEYOR WITH TITL	Building contractor to coordinate all services in accordance with services documentation and chec Penetration positions prior to commencement of work. All shop drawings are to be submitted to the Architect for aproval and manufacture shall not commence prior to the return of the architect The Architect and relevant consultant. Building to be setout by licensed land surveyor with titi	DIMENSIONS ONLY, CH	CK AND VERIFY ALL DIMENS	IONS ON SITE PRIOR TO	COMMENCING WORK, CONT	RACTOR TO NOTIF
BUILDING CONTRACTOR TO COORDINATE ALL SERVICES IN ACCORDANCE WITH SERVICES DOCUMENTATION AND CHEC PENETRATION POSITIONS PRIOR TO COMMENCEMENT OF WORK. ALL SHOP DRAWINGS ARE TO BE SUBMITTED TO THE ARCHITECT FOR APROVAL AND MANUFACTURE SHALL NOT COMMENCE PRIOR TO THE RETURN OF THE ARWINGS SIGNED F THE ARCHITECT AND RELEVANT CONSULTANT. BUILDING TO BE SETOUT BY LICENSED LAND SURVEYOR WITH TITI	Building contractor to coordinate all services in accordance with services documentation and chec Penetration positions prior to commencement of work. All shop drawings are to be submitted to the Architect for aproval and manufacture shall not commence prior to the return of the drawings signed in The Architect and relevant consultant. Building to be setout by licensed land surveyor with titi	ADCLUTECT OF ANY DIS	COPEDANION IN DOCUMENTAT	TON AND WAIT FOR INC.	TRUCTION DRIOD TO CONTIN	ILIING WITH WOD
PENETRATION POSITIONS PRIOR TO COMMENCEMENT OF WORK. ALL SHOP DRAWINGS ARE TO BE SUBMITTED TO THE ARCHITECT FOR APROVAL AND MANUFACTURE SHALL NOT COMMENCE PRIOR TO THE RETURN OF THE DRAWINGS SIGNED BE THE ARCHITECT AND RELEVANT CONSULTANT. BUILDING TO BE SETOUT BY LICENSED LAND SURVEYOR WITH TITL	PENETRATION POSITIONS PRIOR TO COMMENCEMENT OF WORK. ALL SHOP DRAWINGS ARE TO BE SUBMITTED TO TH ARCHITECT FOR APROVAL AND MANUFACTURE SHALL NOT COMMENCE PRIOR TO THE RETURN OF THE DRAWINGS SIGNED E THE ARCHITECT AND RELEVANT CONSULTANT. BUILDING TO BE SETOUT BY LICENSED LAND SURVEYOR WITH TITL	ARCHITECT OF ANY DIS	SCHEPANCT IN DUCUMENTAL	ION AND WALL FUR INS	TRUCTION PRIOR TO CONTIN	IUING WITH WUR
ARCHITECT FOR APROVAL AND MANUFACTURE SHALL NOT COMMENCE PRIOR TO THE RETURN OF THE DRAWINGS SIGNED E THE ARCHITECT AND RELEVANT CONSULTANT. BUILDING TO BE SETOUT BY LICENSED LAND SURVEYOR WITH TITL	ARCHITECT FOR APROVAL AND MANUFACTURE SHALL NOT COMMENCE PRIOR TO THE RETURN OF THE DRAWINGS SIGNED E THE ARCHITECT AND RELEVANT CONSULTANT. BUILDING TO BE SETOUT BY LICENSED LAND SURVEYOR WITH TITL	BUILDING CONTRACTOR	₹ TO COORDINATE ALL SERV	ICES IN ACCORDANCE 1	WITH SERVICES DOCUMENT.	ATION AND CHEC
ARCHITECT FOR APROVAL AND MANUFACTURE SHALL NOT COMMENCE PRIOR TO THE RETURN OF THE DRAWINGS SIGNED E THE ARCHITECT AND RELEVANT CONSULTANT. BUILDING TO BE SETOUT BY LICENSED LAND SURVEYOR WITH TITL	ARCHITECT FOR APROVAL AND MANUFACTURE SHALL NOT COMMENCE PRIOR TO THE RETURN OF THE DRAWINGS SIGNED E THE ARCHITECT AND RELEVANT CONSULTANT. BUILDING TO BE SETOUT BY LICENSED LAND SURVEYOR WITH TITL	DENETRATION DOCITION	IC DDIOD TO COMMENCEME	NT OF WORK ALL CUO	D DDAWINGS ARE TO BE S	LIDMITTED TO TI
THE ARCHITECT AND RELEVANT CONSULTANT. BUILDING TO BE SETOUT BY LICENSED LAND SURVEYOR WITH TITLE	THE ARCHITECT AND RELEVANT CONSULTANT. BUILDING TO BE SETOUT BY LICENSED LAND SURVEYOR WITH TITL					
THE ARCHITECT AND RELEVANT CONSULTANT. BUILDING TO BE SETOUT BY LICENSED LAND SURVEYOR WITH TITLE	THE ARCHITECT AND RELEVANT CONSULTANT. BUILDING TO BE SETOUT BY LICENSED LAND SURVEYOR WITH TITL	ARCHITECT FOR APROV	AL AND MANUFACTURE SHALL	L NOT COMMENCE PRIOF	R TO THE RETURN OF THE DR.	AWINGS SIGNED F
DEECTARI ISHMENT TO CARRIED OUT AT THE TIME OF SETOUT	REESTABLISHMENT TO CARRIED OUT AT THE TIME OF SETOUT.	THE ARCHITECT AND	RELEVANT CONSULTANT. BU	JILDING TO BE SETOUT	BY LICENSED LAND SUR	VEYOR WITH IIII
	THE STABLISH WENT TO CATHLED GOT AT THE THAT OF SETOOT.	REESTARI ISHMENT TO	ARRIED OLIT AT THE TIME OF	SETOLIT		
TILEOTABLIOTINICAT TO GAITHLE GOT AT THE TIME OF GETOOT.		TILLOTTIDLIOTIVILIAT TO	MINIED OOT AT THE HIVE OF	OLIOOI.		

ALL RIGHTS RESERVED. THIS WORK IS COPYRIGHT AND CAN NOT BE REPRODUCED IN ANY FORM OR BY ANY MEANS (GRAPHIC, ELECTRONIC OR PHOTOCOPYING) WITHOUT THE WRITTEN PERMISSION OF FIELDWORK PTY LTD. ANY LICENCE, EXPRESSED OR IMPLIED TO USE THIS DOCUMENT FOR ANY PURPOSE WHATSOEVER IS RESTRICTED TO THE TERMS OF THE AGREEMENT OR IMPLIED AGREEMENT BETWEEN FIELDWORK PTY LTD AND THE INSTRUCTING PARTY



FIELDWORK PROJECTS PTY. LTD.

150 LANGRIDGE STREET COLLINGWOOD VICTORIA 3066 AUSTRALIA
ABN 27 162 632 939 ACN 162 632 939
T +61 3 9081 2401 E hello@fieldworkprojects.com.au

Project Number FW_2015_11300 G 3 PROJECTS

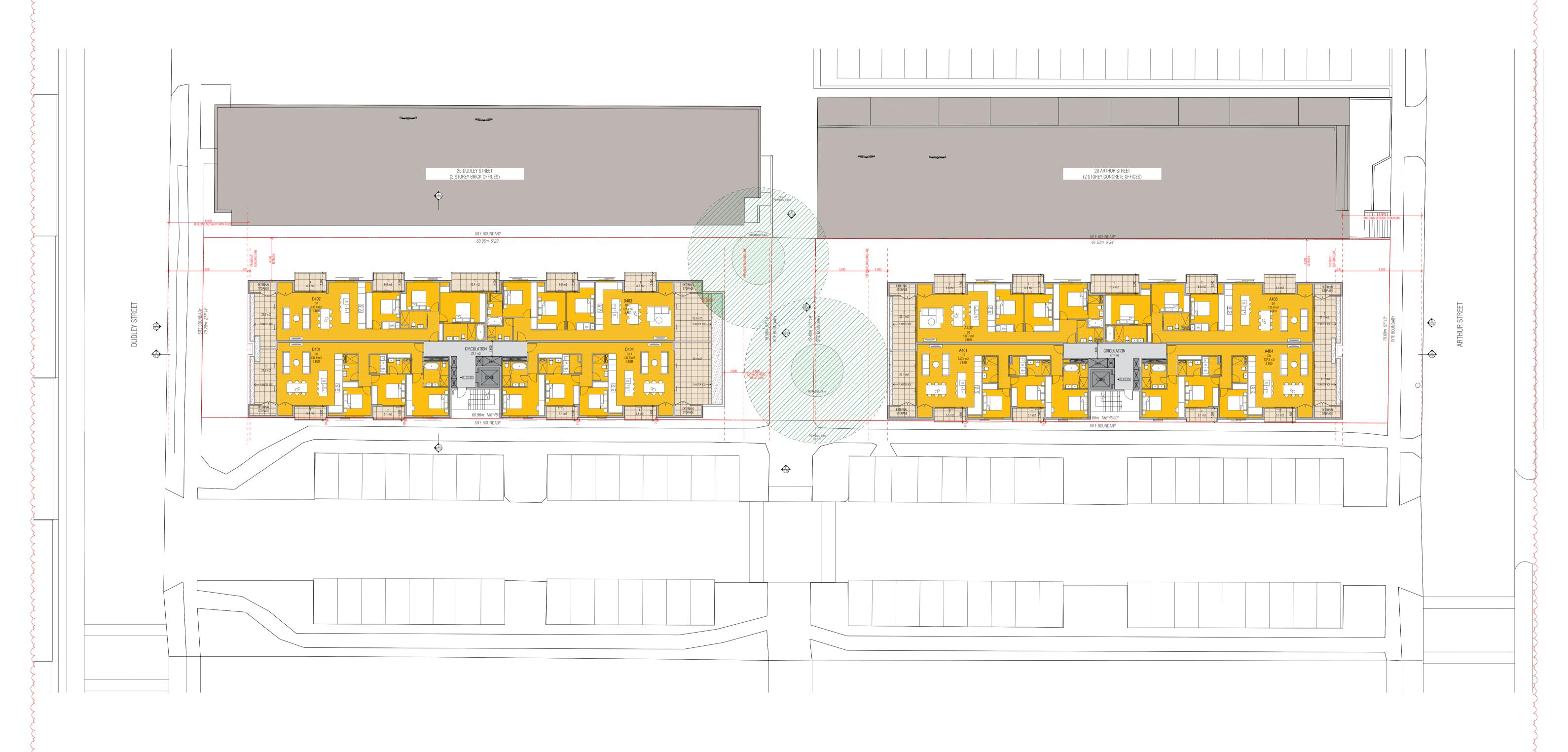
22 Arthur Street & 25 Dudley Street Eltham VIC 3095

22 Arthur Street & 25 Dudley Street, Eltham

14/12/2018

TOWN PLANNING

Drawing Name
LEVEL 03 PLAN (LOT A & B) Scale 1:200 @ A1



THIS DRAWING SHOULD BE READ IN CONJUNCTION WITH ALL RELEVANT CONTRACTS, SPECIFICATIONS, SCHEDULES AND DRAWINGS. DIMENSIONS ARE IN MILLIMETRES AND LEVELS ARE IN METRES. DO NOT SCALE OFF DRAWINGS. USE FIGURED DIMENSIONS ONLY. CHECK AND VERIFY ALL DIMENSIONS ON SITE PRIOR TO COMMENCING WORK. CONTRACTOR TO NOTIFY ARCHITECT OF ANY DISCREPANCY IN DOCUMENTATION AND WAIT FOR INSTRUCTION PRIOR TO CONTINUING WITH WORK. BUILDING CONTRACTOR TO COORDINATE ALL SERVICES IN ACCORDANCE WITH SERVICES DOCUMENTATION AND CHECK PENETRATION POSITIONS PRIOR TO COMMENCEMENT OF WORK. ALL SHOP DRAWINGS ARE TO BE SUBMITTED TO THE ARCHITECT FOR APROVAL AND MANUFACTURE SHALL NOT COMMENCE PRIOR TO THE RETURN OF THE DRAWINGS SIGNED BY THE ARCHITECT AND RELEVANT CONSULTANT. BUILDING TO BE SETOUT BY LICENSED LAND SURVEYOR WITH TITLE REESTABLISHMENT TO CARRIED OUT AT THE TIME OF SETOUT.
ALL RIGHTS RESERVED. THIS WORK IS COPYRIGHT AND CAN NOT BE REPRODUCED IN ANY FORM OR BY ANY MEANS (GRAPHIC, ELECTRONIC OR PHOTOCOPYING) WITHOUT THE WRITTEN PERMISSION OF FIELDWORK PTY LTD. ANY LICENCE, EXPRESSED OR IMPLIED TO USE THIS DOCUMENT FOR ANY PURPOSE WHATSOEVER IS RESTRICTED TO THE TERMS OF THE AGREEMENT OR IMPLIED AGREEMENT BETWEEN FIELDWORK PTY LTD AND THE INSTRUCTING PARTY

BE READ IN CONJUNCTION WITH ALL RELEVANT CONTRACTS, SPECIFICATIONS, SCHEDULES AND	REV. ID	NOTE	DATE
S ARE IN MILLIMETRES AND LEVELS ARE IN METRES. DO NOT SCALE OFF DRAWINGS. USE FIGURED	01	ISSUED FOR VCAT	14/12/201
CK AND VERIFY ALL DIMENSIONS ON SITE PRIOR TO COMMENCING WORK. CONTRACTOR TO NOTIFY CREPANCY IN DOCUMENTATION AND WAIT FOR INSTRUCTION PRIOR TO CONTINUING WITH WORK.			
TO COORDINATE ALL SERVICES IN ACCORDANCE WITH SERVICES DOCUMENTATION AND CHECK			
S PRIOR TO COMMENCEMENT OF WORK. ALL SHOP DRAWINGS ARE TO BE SUBMITTED TO THE			
AL AND MANUFACTURE SHALL NOT COMMENCE PRIOR TO THE RETURN OF THE DRAWINGS SIGNED BY			
RELEVANT CONSULTANT. BUILDING TO BE SETOUT BY LICENSED LAND SURVEYOR WITH TITLE CARRIED OUT AT THE TIME OF SETOUT.			
WHITE OUT AT THE TIME OF SETOUT.			
THIS WORK IS COPYRIGHT AND CAN NOT BE REPRODUCED IN ANY FORM OR BY ANY MEANS			
OR PHOTOCOPYING) WITHOUT THE WRITTEN PERMISSION OF FIELDWORK PTY LTD. ANY LICENCE,			
TO USE THIS DOCUMENT FOR ANY PURPOSE WHATSOEVER IS RESTRICTED TO THE TERMS OF THE AGREEMENT BETWEEN FIFI DWORK PTY I TO AND THE INSTRUCTING PARTY			
Addiction of Week Title World Title of And Title Indition 100 Title 1 And Title 1			



FIELDWORK PROJECTS PTY. LTD.

150 LANGRIDGE STREET COLLINGWOOD VICTORIA 3066 AUSTRALIA
ABN 27 162 632 939 ACN 162 632 939
T +61 3 9081 2401 E hello@fieldworkprojects.com.au

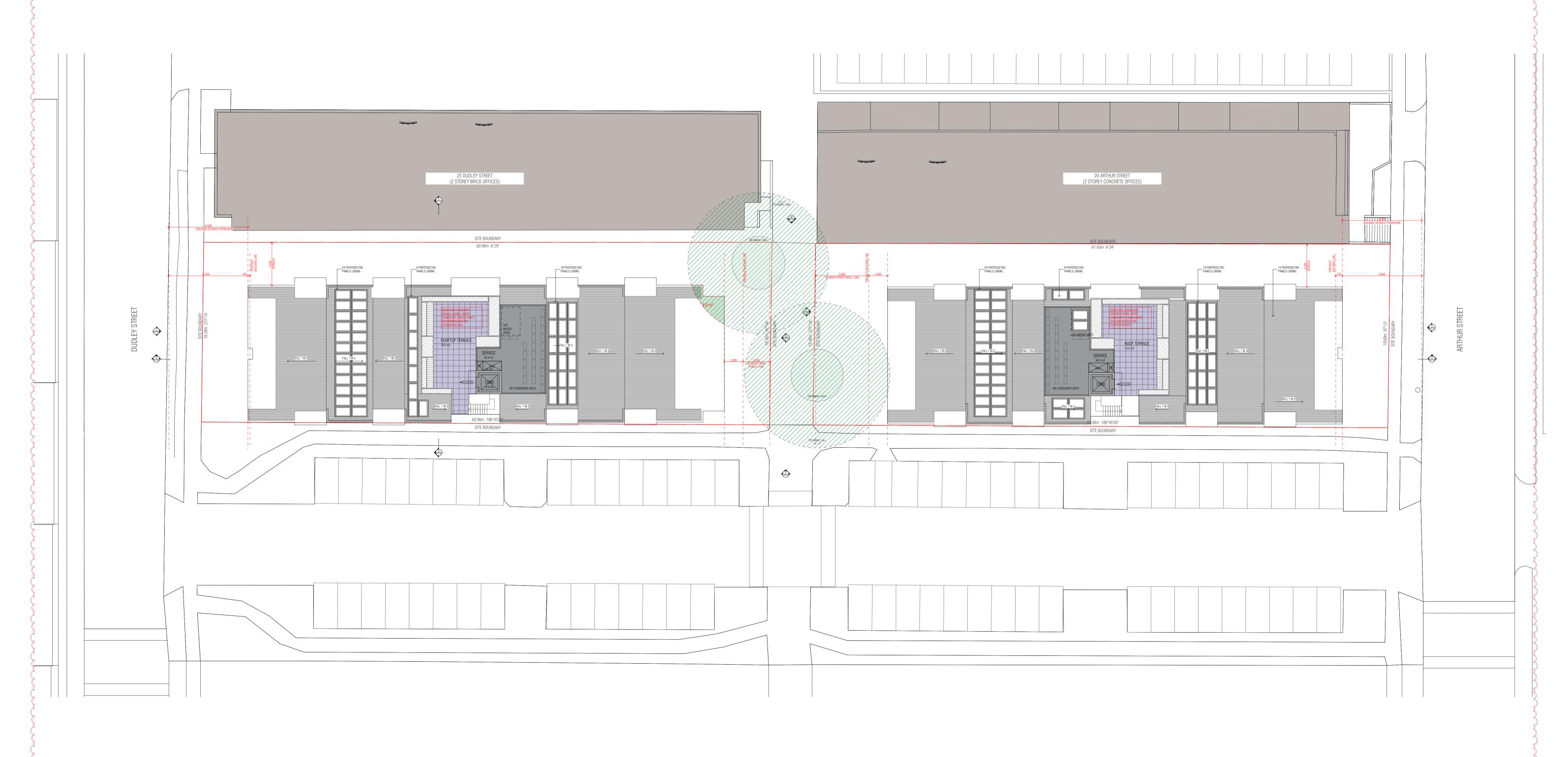
Project Number FW_2015_11300 G 3 PROJECTS 22 Arthur Street & 25 Dudley Street, Eltham

22 Arthur Street & 25 Dudley Street Eltham VIC 3095

Drawing Name LEVEL 04 PLAN (LOT A & B) 14/12/2018

TOWN PLANNING

Scale 1:200 @ A1 TP2-304



ALL RIGHTS RESERVED. THIS WORK IS COPYRIGHT AND CAN NOT BE REPRODUCED IN ANY FORM OR BY ANY MEANS (GRAPHIC, ELECTRONIC OR PHOTOCOPYING) WITHOUT THE WRITTEN PERMISSION OF FIELDWORK PTY LTD. ANY LICENCE, EXPRESSED OR IMPLIED TO USE THIS DOCUMENT FOR ANY PURPOSE WHATSOEVER IS RESTRICTED TO THE TERMS OF THE AGREEMENT OR IMPLIED AGREEMENT BETWEEN FIELDWORK PTY LTD AND THE INSTRUCTING PARTY



FIELDWORK PROJECTS PTY. LTD.

150 LANGRIDGE STREET COLLINGWOOD VICTORIA 3066 AUSTRALIA
ABN 27 162 632 939 ACN 162 632 939
T +61 3 9081 2401 E hello@fieldworkprojects.com.au

Project Number FW_2015_11300 G 3 PROJECTS

22 Arthur Street & 25 Dudley Street, Eltham

22 Arthur Street & 25 Dudley Street Eltham VIC 3095

Prawing Name ROOF PLAN (LOT A & B)

14/12/2018

TOWN PLANNING

Scale 1:200 @ A1



FIELDWORK PROJECTS PTY. LTD. 150 LANGRIDGE STREET COLLINGWOOD VICTORIA 3066 AUSTRALIA

ABN 27 162 632 939 ACN 162 632 939 T +61 3 9081 2401 E hello@fieldworkprojects.com.au

ALL RIGHTS RESERVED. THIS WORK IS COPYRIGHT AND CAN NOT BE REPRODUCED IN ANY FORM OR BY ANY MEANS (GRAPHIC, ELECTRONIC OR PHOTOCOPYING) WITHOUT THE WRITTEN PERMISSION OF FIELDWORK PTY LTD. ANY LICENCE, EXPRESSED OR IMPLIED TO USE THIS DOCUMENT FOR ANY PURPOSE WHATSOEVER IS RESTRICTED TO THE TERMS OF THE AGREEMENT OR IMPLIED AGREEMENT BETWEEN FIELDWORK PTY LTD AND THE INSTRUCTING PARTY

Project Name 22 Arthur Street & 25 Dudley Street, Eltham

22 Arthur Street & 25 Dudley Street Eltham VIC 3095

14/12/2018

FEASIBILITY





DUDLEY ST BUILDING - NORTH ELEVATION

SCALE 1:200@A1

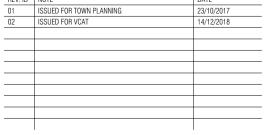




THIS DRAWING SHOULD BE READ IN CONJUNCTION WITH ALL RELEVANT CONTRACTS, SPECIFICATIONS, SCHEDULES AND DRAWINGS. DIMENSIONS ARE IN MILLIMETRES AND LEVELS ARE IN METRES. DO NOT SCALE OFF DRAWINGS. USE FIGURED DIMENSIONS ONLY. CHECK AND VERIFY ALL DIMENSIONS ON SITE PRIOR TO COMMENCING WORK. CONTRACTOR TO NOTIFY ARCHITECT OF ANY DISCREPANCY IN DOCUMENTATION AND WAIT FOR INSTRUCTION PRIOR TO CONTINUING WITH WORK. BUILDING CONTRACTOR TO COORDINATE ALL SERVICES IN ACCORDANCE WITH SERVICES DOCUMENTATION AND CHECK PENETRATION POSITIONS PRIOR TO COMMENCEMENT OF WORK. ALL SHOP DRAWINGS ARE TO BE SUBMITTED TO THE ARCHITECT FOR APROVAL AND MANUFACTURE SHALL NOT COMMENCE PRIOR TO THE RETURN OF THE DRAWINGS SIGNED BY THE ARCHITECT AND RELEVANT CONSULTANT. BUILDING TO BE SETOUT BY LICENSED LAND SURVEYOR WITH TITLE

ARCHITECT FOR APROVAL AND MANUFACTURE SHALL NOT COMMENCE PRIOR TO THE RETURN OF THE DRAWINGS SIGNED BY THE ARCHITECT AND RELEVANT CONSULTANT. BUILDING TO BE SETOUT BY LICENSED LAND SURVEYOR WITH TITLE REESTABLISHMENT TO CARRIED OUT AT THE TIME OF SETOUT.

ALL RIGHTS RESERVED. THIS WORK IS COPYRIGHT AND CAN NOT BE REPRODUCED IN ANY FORM OR BY ANY MEANS (GRAPHIC, ELECTRONIC OR PHOTOCOPYING) WITHOUT THE WRITTEN PERMISSION OF FIELDWORK PTY LTD. ANY LICENCE, EXPRESSED OR IMPLIED TO USE THIS DOCUMENT FOR ANY PURPOSE WHATSOEVER IS RESTRICTED TO THE TERMS OF THE AGREEMENT OR IMPLIED AGREEMENT BETWEEN FIELDWORK PTY LTD AND THE INSTRUCTING PARTY



FIELDWORK

FIELDWORK PROJECTS PTY. LTD. 150 LANGRIDGE STREET COLLINGWOOD VICTORIA 3066 AUSTRALIA

ABN 27 162 632 939 ACN 162 632 939

T +61 3 9081 2401 E hello@fieldworkprojects.com.au

Project Number
FW_2015_11300
Client
G 3 PROJECTS
Project Name
22 Arthur Street & 25 Dudley Street, Eltham

22 Arthur Street & 25 Dudley Street Eltham VIC 3095

NORTH, SOUTH ELEVATIONS

14/12/2018

FEASIBILITY

1:200, 1:100 @ A1

TP3-101

1 0

EXTERNAL FINISHES LEGEND

EF-02

EF-03

EF-04

EF-05

EF-06

EF-07

EF-08

EF-09

EF-11

(EQUITONE PANEL)

(EQUITONE PANEL)

TIMBER BATTENS

CLEAR GLAZING

CEMENT SHEET - DARK GREY

CEMENT SHEET - CHARCOAL (EQUITONE PANEL)

ARCHITECTURAL STEEL MESH

POWDERCOAT FINISH - CHARCOAL

METAL FINISH - CHARCOAL

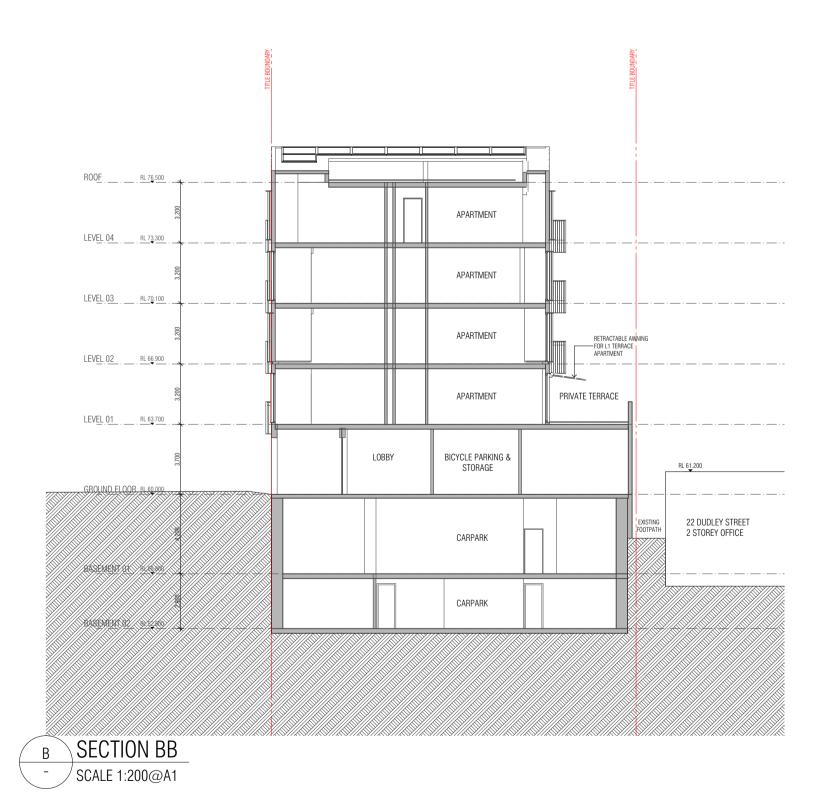
CONCRETE FINISH - CHARCOAL

BRICK FINISH - BLUESTONE COLOURED

BRICK FINISH - SANDSTONE COLOURED







THIS DRAWING SHOULD BE READ IN CONJUNCTION WITH ALL RELEVANT CONTRACTS, SPECIFICATIONS, SCHEDULES AND DRAWINGS. DIMENSIONS ARE IN MILLIMETRES AND LEVELS ARE IN METRES. DO NOT SCALE OFF DRAWINGS. USE FIGURED DIMENSIONS ONLY. CHECK AND VERIFY ALL DIMENSIONS ON SITE PRIOR TO COMMENCING WORK. CONTRACTOR TO NOTIFY ARCHITECT OF ANY DISCREPANCY IN DOCUMENTATION AND WAIT FOR INSTRUCTION PRIOR TO CONTINUING WITH WORK. BUILDING CONTRACTOR TO COORDINATE ALL SERVICES IN ACCORDANCE WITH SERVICES DOCUMENTATION AND CHECK PENETRATION POSITIONS PRIOR TO COMMENCEMENT OF WORK. ALL SHOP DRAWINGS ARE TO BE SUBMITTED TO THE ARCHITECT FOR APPROVAL AND MANUFACTURE SHALL NOT COMMENCE PRIOR TO THE RETLIEN OF THE DRAWINGS SIGNED BY
PENETRATION POSITIONS PRIOR TO COMMENCEMENT OF WORK. ALL SHOP DRAWINGS ARE TO BE SUBMITTED TO THE ARCHITECT FOR APROVAL AND MANUFACTURE SHALL NOT COMMENCE PRIOR TO THE RETURN OF THE DRAWINGS SIGNED BY THE ARCHITECT AND RELEVANT CONSULTANT. BUILDING TO BE SETOUT BY LICENSED LAND SURVEYOR WITH TITLE REESTABLISHMENT TO CARRIED OUT AT THE TIME OF SETOUT.

ARCHITECT OF ANY DISCREPANCY IN DOCUMENTATION AND WAIT FOR INSTRUCTION PRIOR TO CONTINUING WITH WORK.	_		
BUILDING CONTRACTOR TO COORDINATE ALL SERVICES IN ACCORDANCE WITH SERVICES DOCUMENTATION AND CHECK			
PENETRATION POSITIONS PRIOR TO COMMENCEMENT OF WORK. ALL SHOP DRAWINGS ARE TO BE SUBMITTED TO THE			
ARCHITECT FOR APROVAL AND MANUFACTURE SHALL NOT COMMENCE PRIOR TO THE RETURN OF THE DRAWINGS SIGNED BY	-		
THE ARCHITECT AND RELEVANT CONSULTANT. BUILDING TO BE SETOUT BY LICENSED LAND SURVEYOR WITH TITLE	-		
REESTABLISHMENT TO CARRIED OUT AT THE TIME OF SETOUT.	-		
	_		
ALL RIGHTS RESERVED. THIS WORK IS COPYRIGHT AND CAN NOT BE REPRODUCED IN ANY FORM OR BY ANY MEANS			
(GRAPHIC, ELECTRONIC OR PHOTOCOPYING) WITHOUT THE WRITTEN PERMISSION OF FIELDWORK PTY LTD. ANY LICENCE,			
EXPRESSED OR IMPLIED TO USE THIS DOCUMENT FOR ANY PURPOSE WHATSOEVER IS RESTRICTED TO THE TERMS OF THE	-		
AGREEMENT OR IMPLIED AGREEMENT BETWEEN FIELDWORK PTY LTD AND THE INSTRUCTING PARTY	-		
			l .

REV. ID NOTE
01 ISSUED FOR VCAT

FIELDWORK PROJECTS PTY. LTD.

150 LANGRIDGE STREET COLLINGWOOD VICTORIA 3066 AUSTRALIA
ABN 27 162 632 939 ACN 162 632 939
T +61 3 9081 2401 E hello@fieldworkprojects.com.au

En more than the properties of the contraction of t

Project Number FW_2015_11300 G 3 PROJECTS Project Name 22 Arthur Street & 25 Dudley Street, Eltham

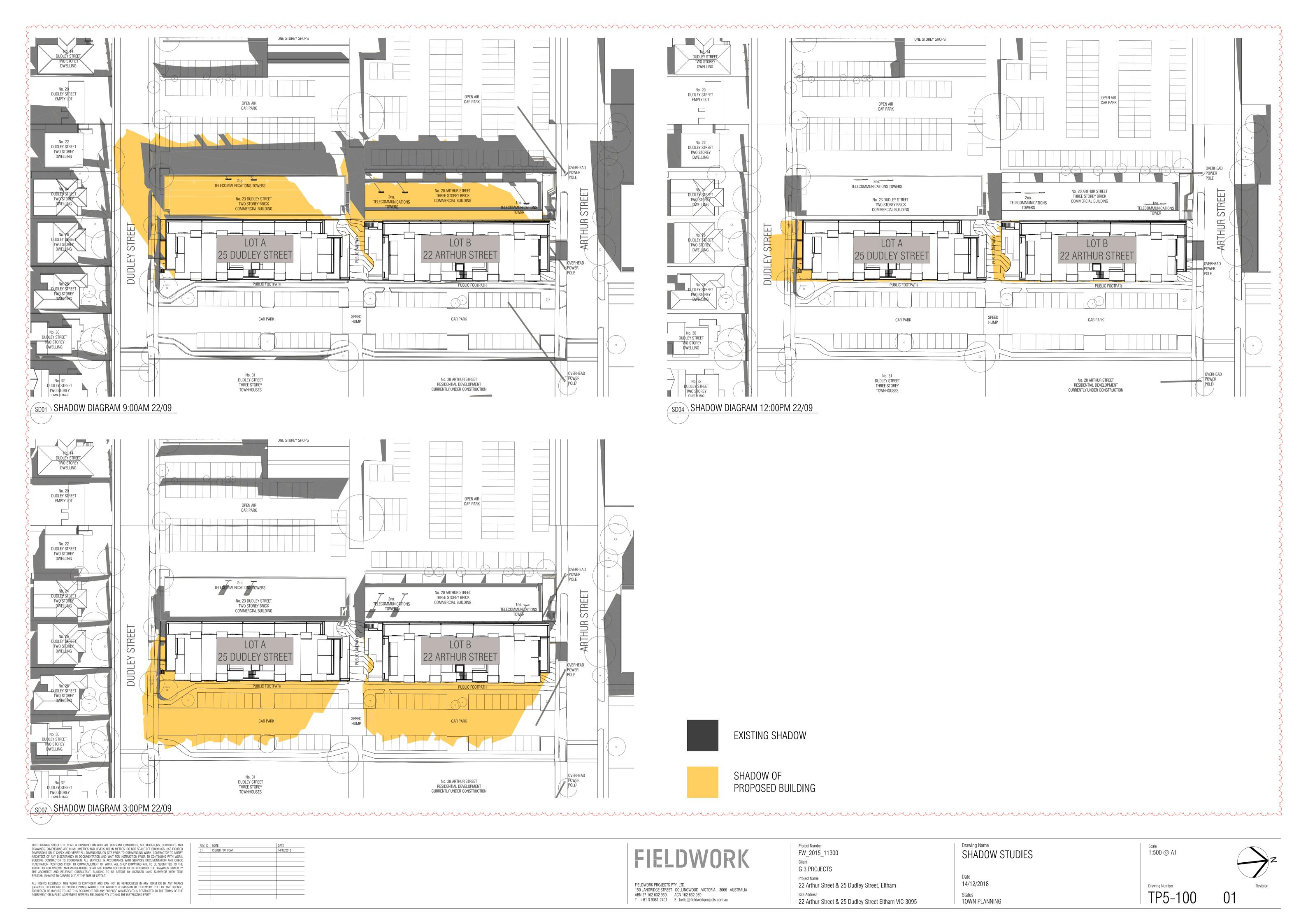
22 Arthur Street & 25 Dudley Street Eltham VIC 3095

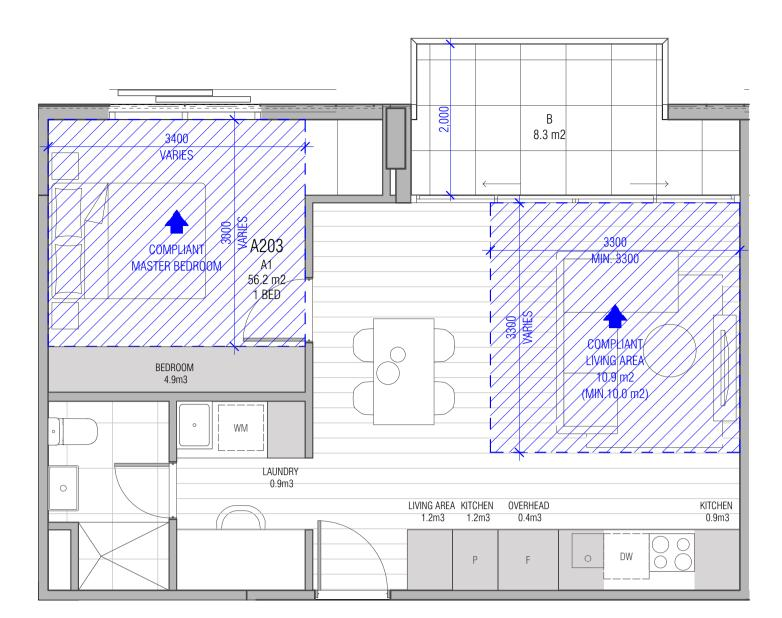
Drawing Name
SECTION AA & SECTION BB

FEASIBILITY

14/12/2018

Scale 1:200 @ A1 Drawing Number TP4-100 01







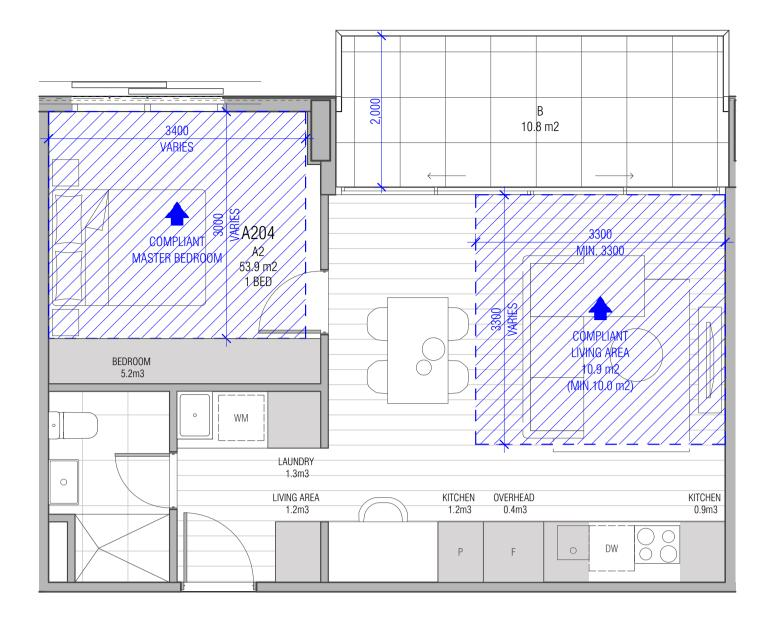
APARTMENT NO: A203, D205, D305 TOTAL APARTMENT UNITS:

 $9.5 m^{3}$ TOTAL INTERNAL STORAGE AREA: TOTAL EXTERNAL STORAGE AREA: $> = 6 \text{m}^3$ YES ADAPTABLE BATHROOM: NO CROSS FLOW VENTILATION:

* STORAGE VOLUME MIGHT BE ADJUSTED DURING DESIGN DEVELOPMENT STAGE, BUT THE FOLLOWING MINIMUM VOLUMN WILL BE MAINTAINED.

1 BED APARTMENT 2 BED APARTMENT 3 BED APARTMENT 12m³

[EXTERNAL] ALL APARTMENT TYPES 6m³



1 BED TYPE A2 / SCALE 1:50@A1

APARTMENT NO: A204, D204, D304 TOTAL APARTMENT UNITS:

10.2m³ TOTAL INTERNAL STORAGE AREA: TOTAL EXTERNAL STORAGE AREA: $> = 6 \text{m}^3$ ADAPTABLE BATHROOM: NO CROSS FLOW VENTILATION:

* STORAGE VOLUME MIGHT BE ADJUSTED DURING DESIGN DEVELOPMENT STAGE, BUT THE FOLLOWING MINIMUM VOLUMN WILL BE MAINTAINED.

[INTERNAL]

[EXTERNAL]

1 BED APARTMENT 2 BED APARTMENT 3 BED APARTMENT 12m³

ALL APARTMENT TYPES 6m³

KITCHEN OVERHEAD KITCHEN 1.2m3 0.4m3 0.9m3 BEDROOM 50,4 m2 1.BED 9.7 m2

1 BED TYPE A3 / SCALE 1:50@A1

APARTMENT NO: A207, A301, A307, D201, D301 TOTAL APARTMENT UNITS:

 $7.5 m^{3}$ TOTAL INTERNAL STORAGE AREA: TOTAL EXTERNAL STORAGE AREA: $> = 6 \text{m}^3$ NO ADAPTABLE BATHROOM: CROSS FLOW VENTILATION:

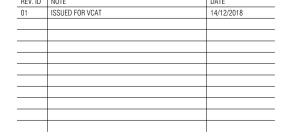
* STORAGE VOLUME MIGHT BE ADJUSTED DURING DESIGN DEVELOPMENT STAGE, BUT THE FOLLOWING MINIMUM VOLUMN WILL BE MAINTAINED.

[INTERNAL] 1 BED APARTMENT 2 BED APARTMENT $9m^3$ 3 BED APARTMENT 12m³ [EXTERNAL]

ALL APARTMENT TYPES 6m³

THIS DRAWING SHOULD BE READ IN CONJUNCTION WITH ALL RELEVANT CONTRACTS, SPECIFICATIONS, SCHEDULES AND DRAWINGS. DIMENSIONS ARE IN MILLIMETRES AND LEVELS ARE IN METRES. DO NOT SCALE OFF DRAWINGS. USE FIGURED DIMENSIONS ONLY. CHECK AND VERIFY ALL DIMENSIONS ON SITE PRIOR TO COMMENCING WORK. CONTRACTOR TO NOTIFY ARCHITECT OF ANY DISCREPANCY IN DOCUMENTATION AND WAIT FOR INSTRUCTION PRIOR TO CONTINUING WITH WORK. BUILDING CONTRACTOR TO COORDINATE ALL SERVICES IN ACCORDANCE WITH SERVICES DOCUMENTATION AND CHECK PENETRATION POSITIONS PRIOR TO COMMENCEMENT OF WORK. ALL SHOP DRAWINGS ARE TO BE SUBMITTED TO THE ARCHITECT FOR APROVAL AND MANUFACTURE SHALL NOT COMMENCE PRIOR TO THE RETURN OF THE DRAWINGS SIGNED BY THE ARCHITECT AND RELEVANT CONSULTANT. BUILDING TO BE SETOUT BY LICENSED LAND SURVEYOR WITH TITLE REESTABLISHMENT TO CARRIED OUT AT THE TIME OF SETOUT.

ALL RIGHTS RESERVED. THIS WORK IS COPYRIGHT AND CAN NOT BE REPRODUCED IN ANY FORM OR BY ANY MEANS (GRAPHIC, ELECTRONIC OR PHOTOCOPYING) WITHOUT THE WRITTEN PERMISSION OF FIELDWORK PTY LTD. ANY LICENCE, EXPRESSED OR IMPLIED TO USE THIS DOCUMENT FOR ANY PURPOSE WHATSOEVER IS RESTRICTED TO THE TERMS OF THE AGREEMENT OR IMPLIED AGREEMENT BETWEEN FIELDWORK PTY LTD AND THE INSTRUCTING PARTY





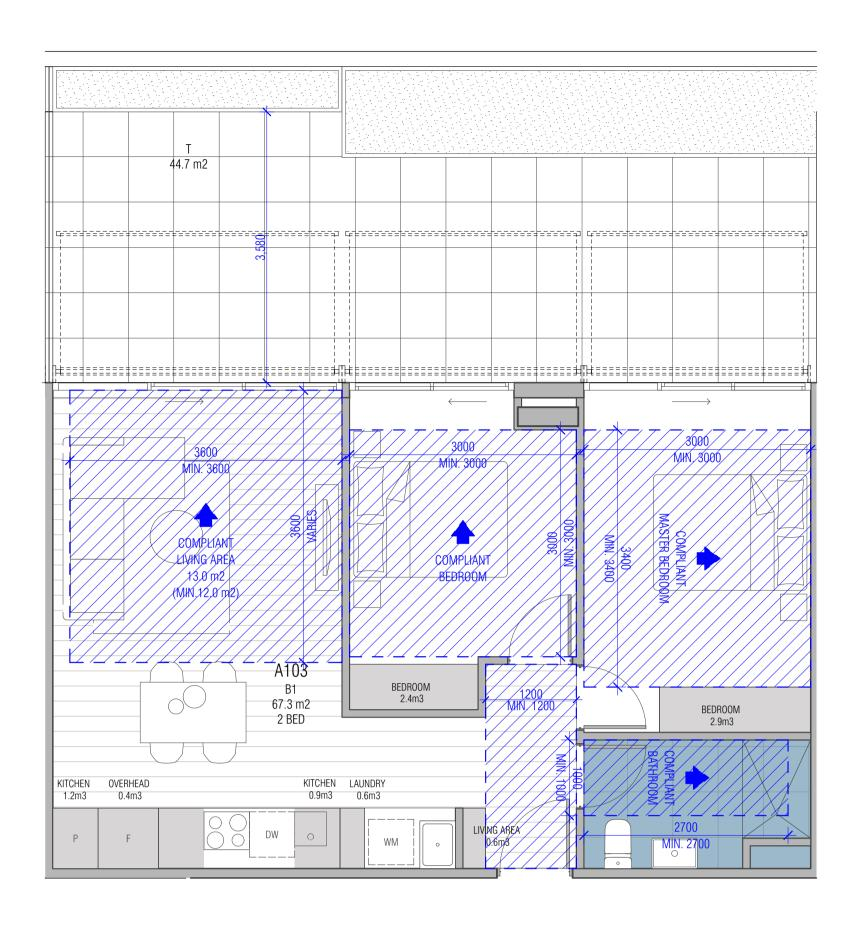
22 Arthur Street & 25 Dudley Street Eltham VIC 3095

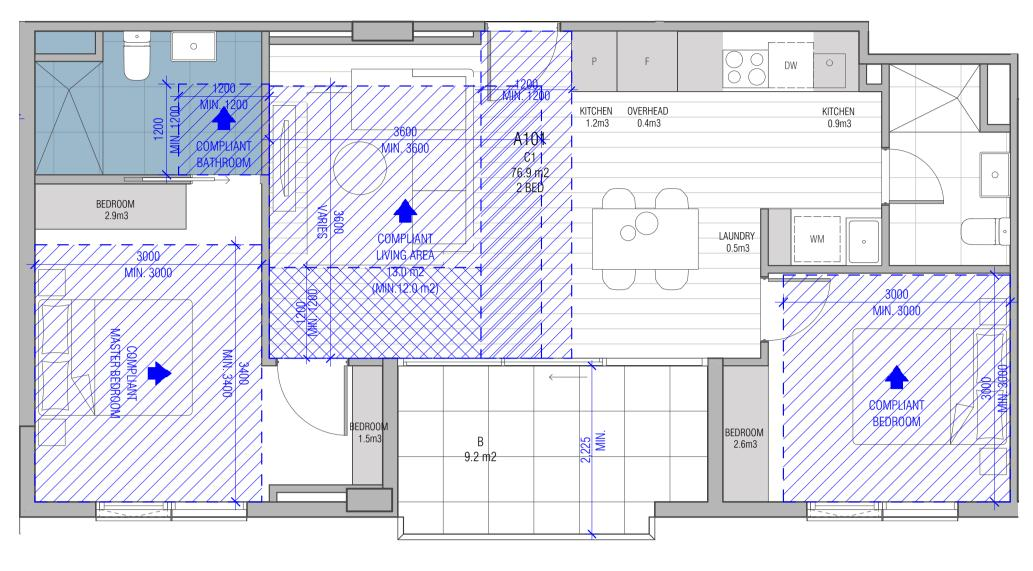
TOWN PLANNING

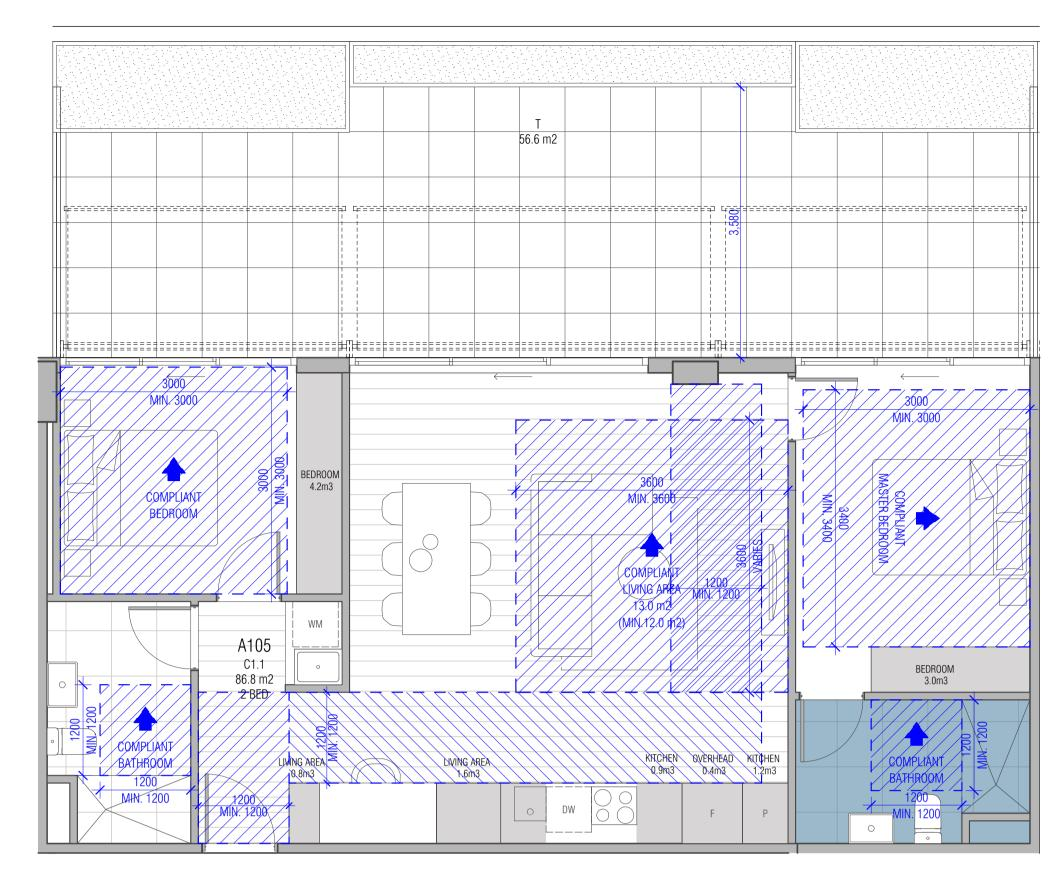
Drawing Number

1:50, 1:1 @ A1









2 BED TYPE B1 - SCALE 1:50@A1

APARTMENT NO: A103, A104, D104, D105 TOTAL APARTMENT UNITS: 4

TOTAL INTERNAL STORAGE AREA: 9m³

TOTAL EXTERNAL STORAGE AREA: >=6m³

ADAPTABLE BATHROOM: YES

CROSS FLOW VENTILATION: NO

* STORAGE VOLUME MIGHT BE ADJUSTED DURING DESIGN DEVELOPMENT STAGE, BUT THE FOLLOWING MINIMUM VOLUMN WILL BE MAINTAINED.

[INTERNAL]

1 BED APARTMENT 6m³
2 BED APARTMENT 9m³
3 BED APARTMENT 12m³

[EXTERNAL]
ALL APARTMENT TYPES 6m³

MAINTAINED.

* CLEAR WIDTH OF ALL DOORS MIGHT BE ADJUSTED DURING DESIGN DEVELOPMENT STAGE, BUT THE FOLLOWING MINIMUM CLEAR WIDTH WILL BE

APARTMENT ENTRY DOOR: 850MM
MAIN BEDROOM: 850MM
ADAPTABLE BATHROOM: 820MM

2 BED TYPE C1 SCALE 1:50@A1

APARTMENT NO: A101, A107, A201, D101, D107, D207, D307 TOTAL APARTMENT UNITS: 7

TOTAL INTERNAL STORAGE AREA: $10m^3$ TOTAL EXTERNAL STORAGE AREA: $>=6m^3$ ADAPTABLE BATHROOM: YES CROSS FLOW VENTILATION: NO

* STORAGE VOLUME MIGHT BE ADJUSTED DURING DESIGN DEVELOPMENT STAGE, BUT THE FOLLOWING MINIMUM VOLUMN WILL BE MAINTAINED.

[INTERNAL]
1 BED APARTMENT 6m³
2 BED APARTMENT 9m³
3 BED APARTMENT 12m³

[EXTERNAL]
ALL APARTMENT TYPES 6m³

* CLEAR WIDTH OF ALL DOORS MIGHT BE ADJUSTED DURING DESIGN DEVELOPMENT STAGE, BUT THE FOLLOWING MINIMUM CLEAR WIDTH WILL BE MAINTAINED.

APARTMENT ENTRY DOOR: 850MM
MAIN BEDROOM: 850MM
ADAPTABLE BATHROOM: 820MM

2 BED TYPE C1.1

SCALE 1:50@A1

APARTMENT NO: A105, D103
TOTAL APARTMENT UNITS: 2

TOTAL INTERNAL STORAGE AREA: 12.1m³

TOTAL EXTERNAL STORAGE AREA: >=6m³

ADAPTABLE BATHROOM: YES

CROSS FLOW VENTILATION: NO

* STORAGE VOLUME MIGHT BE ADJUSTED DURING DESIGN DEVELOPMENT STAGE, BUT THE FOLLOWING MINIMUM VOLUMN WILL BE MAINTAINED.

[INTERNAL]

1 BED APARTMENT
2 BED APARTMENT
3 BED APARTMENT
12m³

ALL APARTMENT TYPES 6m³

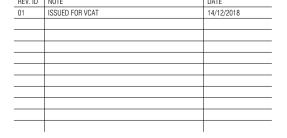
[EXTERNAL]

* CLEAR WIDTH OF ALL DOORS MIGHT BE ADJUSTED DURING DESIGN DEVELOPMENT STAGE, BUT THE FOLLOWING MINIMUM CLEAR WIDTH WILL BE MAINTAINED.

APARTMENT ENTRY DOOR: 850MM
MAIN BEDROOM: 850MM
ADAPTABLE BATHROOM: 850MM

THIS DRAWING SHOULD BE READ IN CONJUNCTION WITH ALL RELEVANT CONTRACTS, SPECIFICATIONS, SCHEDULES AND DRAWINGS. DIMENSIONS ARE IN MILLIMETRES AND LEVELS ARE IN METRES. DO NOT SCALE OFF DRAWINGS. USE FIGURED DIMENSIONS ONLY. CHECK AND VERIFY ALL DIMENSIONS ON SITE PRIOR TO COMMENCING WORK. CONTRACTOR TO NOTIFY ARCHITECT OF ANY DISCREPANCY IN DOCUMENTATION AND WAIT FOR INSTRUCTION PRIOR TO CONTINUING WITH WORK. BUILDING CONTRACTOR TO COORDINATE ALL SERVICES IN ACCORDANCE WITH SERVICES DOCUMENTATION AND CHECK PENETRATION POSITIONS PRIOR TO COMMENCEMENT OF WORK. ALL SHOP DRAWINGS ARE TO BE SUBMITTED TO THE ARCHITECT FOR APROVAL AND MANUFACTURE SHALL NOT COMMENCE PRIOR TO THE RETURN OF THE DRAWINGS SIGNED BY THE ARCHITECT AND RELEVANT CONSULTANT. BUILDING TO BE SETOUT BY LICENSED LAND SURVEYOR WITH TITLE REESTABLISHMENT TO CARRIED OUT AT THE TIME OF SETOUT.

ALL RIGHTS RESERVED. THIS WORK IS COPYRIGHT AND CAN NOT BE REPRODUCED IN ANY FORM OR BY ANY MEANS (GRAPHIC, ELECTRONIC OR PHOTOCOPYING) WITHOUT THE WRITTEN PERMISSION OF FIELDWORK PTY LTD. ANY LICENCE, EXPRESSED OR IMPLIED TO USE THIS DOCUMENT FOR ANY PURPOSE WHATSOEVER IS RESTRICTED TO THE TERMS OF THE AGREEMENT OR IMPLIED AGREEMENT BETWEEN FIELDWORK PTY LTD AND THE INSTRUCTING PARTY



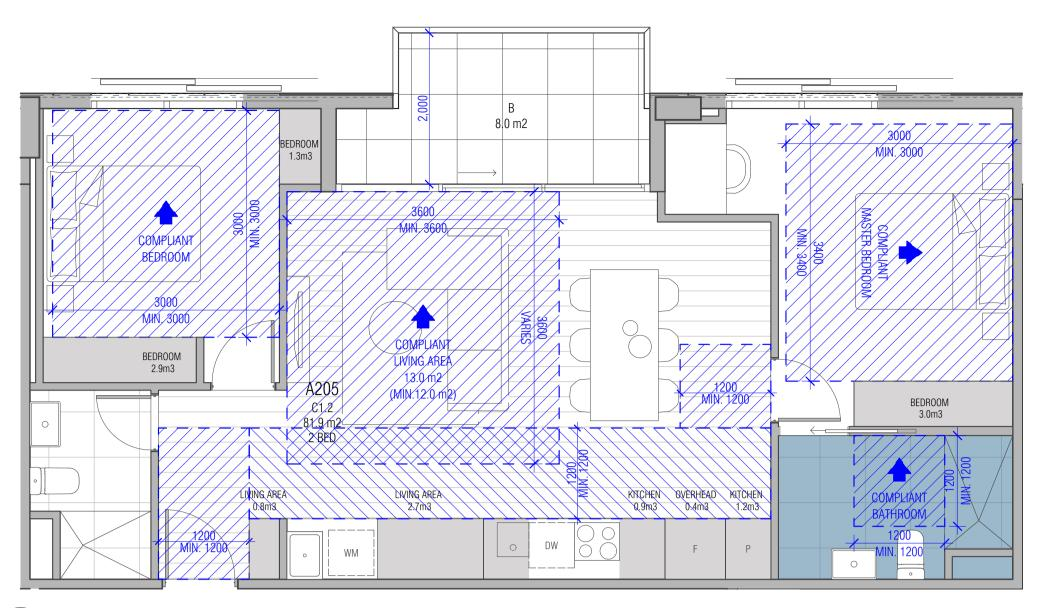


22 Arthur Street & 25 Dudley Street Eltham VIC 3095

TOWN PLANNING

NTS 1:50 @ A1





2 BED TYPE C1.2 SCALE 1:50@A1

> APARTMENT NO: TOTAL APARTMENT UNITS:

TOTAL INTERNAL STORAGE AREA: 13.2m³ TOTAL EXTERNAL STORAGE AREA: $> = 6 \text{m}^3$ YES ADAPTABLE BATHROOM: NO CROSS FLOW VENTILATION:

A205, A305, D203, D303

1 BED APARTMENT 2 BED APARTMENT 3 BED APARTMENT

[EXTERNAL] ALL APARTMENT TYPES 6m³

* STORAGE VOLUME MIGHT BE ADJUSTED DURING DESIGN DEVELOPMENT STAGE, BUT THE FOLLOWING MINIMUM VOLUMN WILL BE MAINTAINED.

* CLEAR WIDTH OF ALL DOORS MIGHT BE ADJUSTED DURING DESIGN DEVELOPMENT STAGE, BUT THE FOLLOWING MINIMUM CLEAR WIDTH WILL BE MAINTAINED.

850MM

850MM

850MM

APARTMENT ENTRY DOOR: MAIN BEDROOM: ADAPTABLE BATHROOM:

8.9 m2 KITCHEN 1.2m3 KITCHEN 4.5m3 A303 0.4m3 C3 88.5 m2 2 BED 4.3m3 LAUNDRY 3.0m3

2 BED TYPE C3 / SCALE 1:50@A1

> APARTMENT NO: TOTAL APARTMENT UNITS:

TOTAL INTERNAL STORAGE AREA: 15.6m³ TOTAL EXTERNAL STORAGE AREA: $> = 6 \text{m}^3$ ADAPTABLE BATHROOM: YES CROSS FLOW VENTILATION: YES

* CLEAR WIDTH OF ALL DOORS MIGHT BE ADJUSTED DURING DESIGN DEVELOPMENT STAGE, BUT THE FOLLOWING MINIMUM CLEAR WIDTH WILL BE MAINTAINED.

A303

APARTMENT ENTRY DOOR: Lucione de la constitución de la ADAPTABLE BATHROOM: 820MM

* STORAGE VOLUME MIGHT BE ADJUSTED DURING DESIGN DEVELOPMENT STAGE, BUT THE FOLLOWING MINIMUM VOLUMN WILL BE MAINTAINED.

[INTERNAL] 1 BED APARTMENT 2 BED APARTMENT 3 BED APARTMENT $12m^{3}$

[EXTERNAL] ALL APARTMENT TYPES 6m³

* CLEAR WIDTH OF ALL DOORS MIGHT BE ADJUSTED DURING DESIGN DEVELOPMENT STAGE, BUT THE FOLLOWING MINIMUM CLEAR WIDTH WILL BE MAINTAINED.

> APARTMENT ENTRY DOOR 850MM MAIN BEDROOM: 850MM ADAPTABLE BATHROOM: 850MM

OVERHEAD KITCHEN KITCHEN 0.4m3 1.2m3 0.7m3 80.6 m2 2 BED 9.0 m2

2 BED TYPE C2 SCALE 1:50@A1

APARTMENT NO: A302 TOTAL APARTMENT UNITS:

NO

YES

TOTAL INTERNAL STORAGE AREA: 10.9m³ TOTAL EXTERNAL STORAGE AREA: $> = 6 \text{m}^3$ ADAPTABLE BATHROOM: CROSS FLOW VENTILATION:

* STORAGE VOLUME MIGHT BE ADJUSTED DURING DESIGN DEVELOPMENT STAGE, BUT THE FOLLOWING MINIMUM VOLUMN WILL BE MAINTAINED.


[INTERNAL] 1 BED APARTMENT 2 BED APARTMENT 3 BED APARTMENT [EXTERNAL]

ALL APARTMENT TYPES 6m³

BEDROOM 0.9m3 6.8 m2 10.4 m2 LIVING AREA BEDROOM BEDROOM 4.9m3 79.8 m2 2 BED KITCHEN OVERHEAD KITCHEN 0.9m3 0.4m3 1.2m3 LAUNDRY 0.7m3 2 BED TYPE C4 SCALE 1:50@A1 A304 APARTMENT NO: * STORAGE VOLUME MIGHT BE ADJUSTED DURING DESIGN TOTAL APARTMENT UNITS: DEVELOPMENT STAGE, BUT THE FOLLOWING MINIMUM VOLUMN WILL BE MAINTAINED. TOTAL INTERNAL STORAGE AREA: 13.5m³ [INTERNAL] TOTAL EXTERNAL STORAGE AREA: $> = 6 \text{m}^3$ 1 BED APARTMENT ADAPTABLE BATHROOM: NO

THIS DRAWING SHOULD BE READ IN CONJUNCTION WITH ALL RELEVANT CONTRACTS, SPECIFICATIONS, SCHEDULES AND THIS DRAWING STOULD BE READ IN CONJUNCTION WITH ALL RELEVANT CONTRACTS, SPECIFICATION, SCHEDULES AND DRAWINGS. DIMENSIONS ARE IN MILLIMETRES AND LEVELS ARE IN METTERS. DO NOT SCALE OFF DRAWINGS. USE FIGURED DIMENSIONS ONLY, CHECK AND VERIFY ALL DIMENSIONS ON SITE PRIOR TO COMMENCING WORK. CONTRACTOR TO NOTIFY ARCHITECT OF ANY DISCREPANCY IN DOCUMENTATION AND WAIT FOR INSTRUCTION PRIOR TO CONTINUING WITH WORK. BUILDING CONTRACTOR TO COORDINATE ALL SERVICES IN ACCORDANCE WITH SERVICES DOCUMENTATION AND CHECK PENETRATION POSITIONS PRIOR TO COMMENCEMENT OF WORK. ALL SHOP DRAWINGS ARE TO BE SUBMITTED TO THE ARCHITECT FOR APROVAL AND MANUFACTURE SHALL NOT COMMENCE PRIOR TO THE RETURN OF THE DRAWINGS SIGNED BY THE ARCHITECT AND RELEVANT CONSULTANT. BUILDING TO BE SETOUT BY LICENSED LAND SURVEYOR WITH TITLE REESTABLISHMENT TO CARRIED OUT AT THE TIME OF SETOUT.

ALL RIGHTS RESERVED. THIS WORK IS COPYRIGHT AND CAN NOT BE REPRODUCED IN ANY FORM OR BY ANY MEANS (GRAPHIC, ELECTRONIC OR PHOTOCOPYING) WITHOUT THE WRITTEN PERMISSION OF FIELDWORK PTY LTD. ANY LICENCE, EXPRESSED OR IMPLIED TO USE THIS DOCUMENT FOR ANY PURPOSE WHATSOEVER IS RESTRICTED TO THE TERMS OF THE AGREEMENT OR IMPLIED AGREEMENT BETWEEN FIELDWORK PTY LTD AND THE INSTRUCTING PARTY





150 LANGRIDGE STREET COLLINGWOOD VICTORIA 3066 AUSTRALIA

FIELDWORK PROJECTS PTY. LTD.

ABN 27 162 632 939 ACN 162 632 939

T +61 3 9081 2401 E hello@fieldworkprojects.com.au

CROSS FLOW VENTILATION:

FW_2015_11300 G 3 PROJECTS

NO

Project Name 22 Arthur Street & 25 Dudley Street, Eltham

2 BED APARTMENT

3 BED APARTMENT

ALL APARTMENT TYPES 6m³

22 Arthur Street & 25 Dudley Street Eltham VIC 3095

12m³

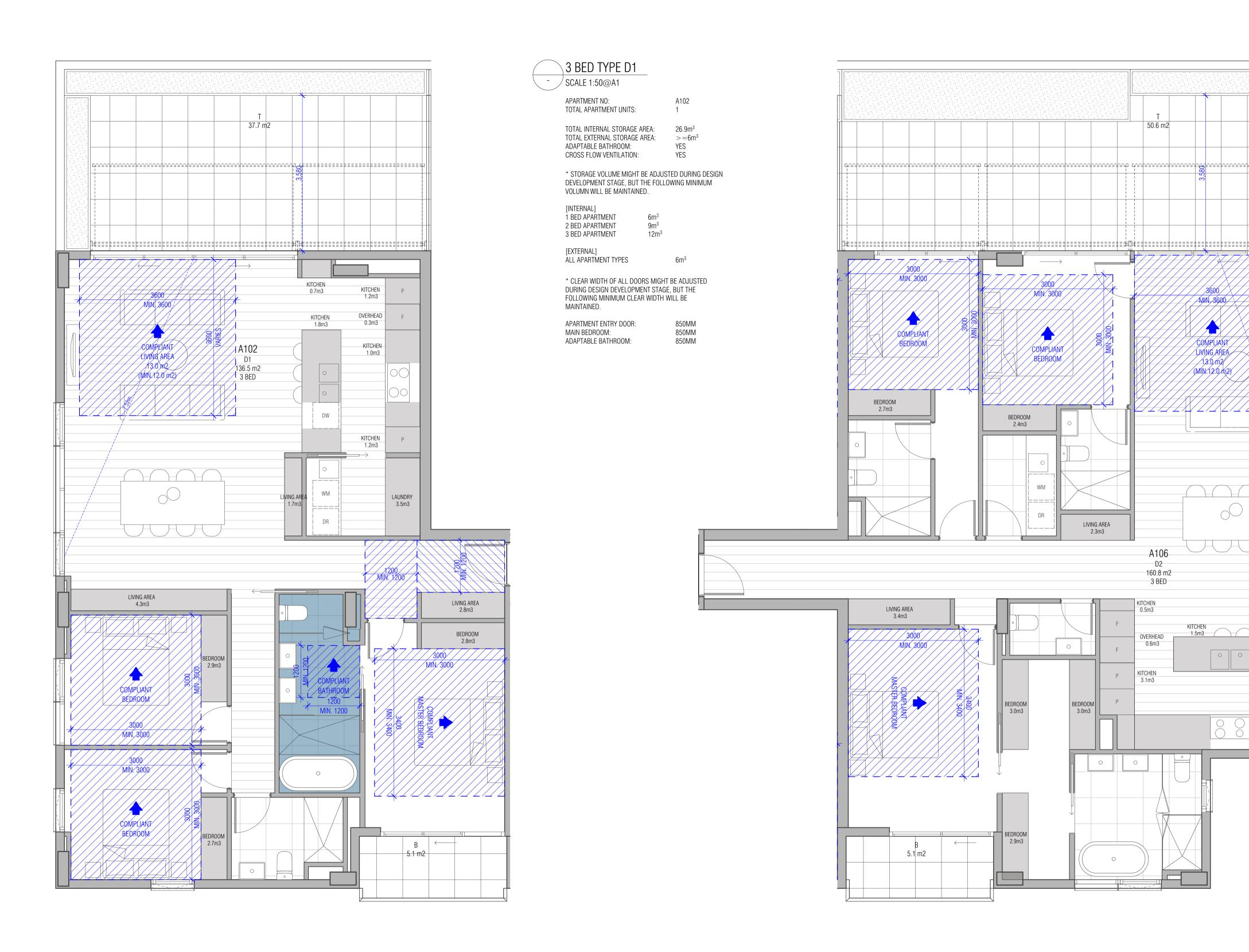
BADS DIAGRAMS - 2BR APARTMENTS

14/12/2018

TOWN PLANNING

Drawing Number TP6-201

1:50 @ A1





APARTMENT NO: TOTAL APARTMENT UNITS:

/ SCALE 1:50@A1

A106, D102

TOTAL INTERNAL STORAGE AREA: $27.9m^3$ TOTAL EXTERNAL STORAGE AREA: $>=6m^3$ ADAPTABLE BATHROOM:NOCROSS FLOW VENTILATION:YES

* STORAGE VOLUME MIGHT BE ADJUSTED DURING DESIGN DEVELOPMENT STAGE, BUT THE FOLLOWING MINIMUM VOLUMN WILL BE MAINTAINED.

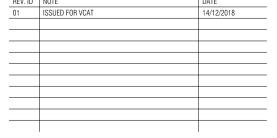
[INTERNAL]

1 BED APARTMENT 6m³
2 BED APARTMENT 9m³
3 BED APARTMENT 12m³

[EXTERNAL] ALL APARTMENT TYPES

THIS DRAWING SHOULD BE READ IN CONJUNCTION WITH ALL RELEVANT CONTRACTS, SPECIFICATIONS, SCHEDULES AND DRAWINGS. DIMENSIONS ARE IN MILLIMETRES AND LEVELS ARE IN METRES. DO NOT SCALE OFF DRAWINGS. USE FIGURED DIMENSIONS ONLY. CHECK AND VERIFY ALL DIMENSIONS ON SITE PRIOR TO COMMENCING WORK. CONTRACTOR TO NOTIFY ARCHITECT OF ANY DISCREPANCY IN DOCUMENTATION AND WAIT FOR INSTRUCTION PRIOR TO CONTINUING WITH WORK. BUILDING CONTRACTOR TO COORDINATE ALL SERVICES IN ACCORDANCE WITH SERVICES DOCUMENTATION AND CHECK PENETRATION POSITIONS PRIOR TO COMMENCEMENT OF WORK. ALL SHOP DRAWINGS ARE TO BE SUBMITTED TO THE ARCHITECT FOR APROVAL AND MANUFACTURE SHALL NOT COMMENCE PRIOR TO THE RETURN OF THE DRAWINGS SIGNED BY THE ARCHITECT AND RELEVANT CONSULTANT. BUILDING TO BE SETOUT BY LICENSED LAND SURVEYOR WITH TITLE REESTABLISHMENT TO CARRIED OUT AT THE TIME OF SETOUT.

ALL RIGHTS RESERVED. THIS WORK IS COPYRIGHT AND CAN NOT BE REPRODUCED IN ANY FORM OR BY ANY MEANS (GRAPHIC, ELECTRONIC OR PHOTOCOPYING) WITHOUT THE WRITTEN PERMISSION OF FIELDWORK PTY LTD. ANY LICENCE, EXPRESSED OR IMPLIED TO USE THIS DOCUMENT FOR ANY PURPOSE WHATSOEVER IS RESTRICTED TO THE TERMS OF THE AGREEMENT OR IMPLIED AGREEMENT BETWEEN FIELDWORK PTY LTD AND THE INSTRUCTING PARTY



22 Arthur Street & 25 Dudley Street Eltham VIC 3095

Drawing Name
BADS DIAGRAMS - 3BR APARTMENTS

KITCHEN

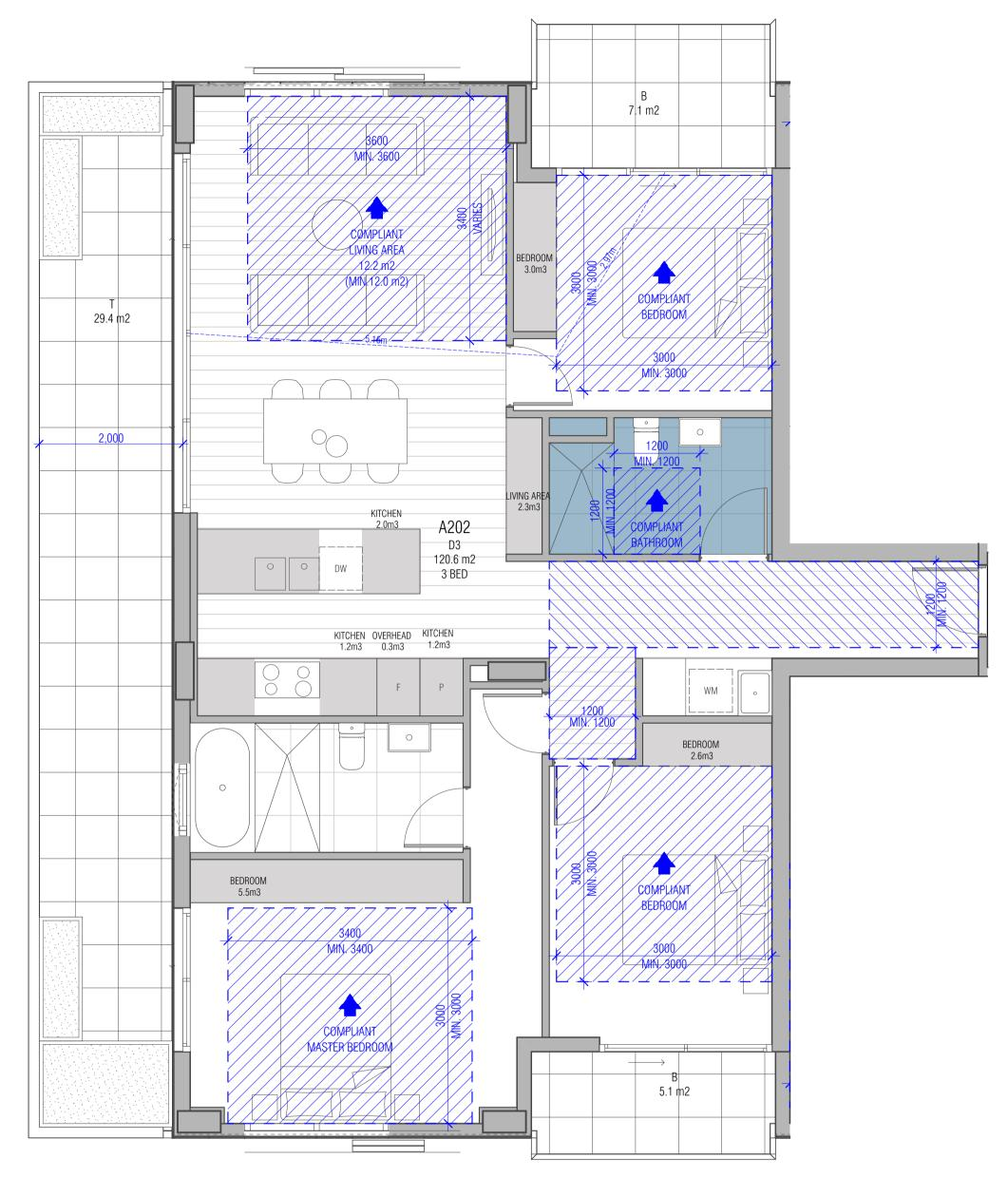
Date 14/12/2018

TOWN PLANNING

Scale 1:50 @ A1

Drawing Number TP6-300

Revis



3 BED TYPE D3 SCALE 1:50@A1

> APARTMENT NO: A202 TOTAL APARTMENT UNITS:

TOTAL INTERNAL STORAGE AREA: 18.1m³ TOTAL EXTERNAL STORAGE AREA: $> = 6m^3$ ADAPTABLE BATHROOM: YES CROSS FLOW VENTILATION: YES

* STORAGE VOLUME MIGHT BE ADJUSTED DURING DESIGN DEVELOPMENT STAGE, BUT THE FOLLOWING MINIMUM VOLUMN WILL BE MAINTAINED.

[INTERNAL] 1 BED APARTMENT 2 BED APARTMENT $9m^3$ 12m³ 3 BED APARTMENT [EXTERNAL]

ALL APARTMENT TYPES

* CLEAR WIDTH OF ALL DOORS MIGHT BE ADJUSTED DURING DESIGN DEVELOPMENT STAGE, BUT THE FOLLOWING MINIMUM CLEAR WIDTH WILL BE MAINTAINED.

APARTMENT ENTRY DOOR: 850MM MAIN BEDROOM: 850MM



3 BED TYPE D4 SCALE 1:50@A1

APARTMENT NO: A206, D202 TOTAL APARTMENT UNITS:

TOTAL INTERNAL STORAGE AREA: $24.4m^{3}$ TOTAL EXTERNAL STORAGE AREA: $> = 6 \text{m}^3$ ADAPTABLE BATHROOM: YES CROSS FLOW VENTILATION: YES

* STORAGE VOLUME MIGHT BE ADJUSTED DURING DESIGN DEVELOPMENT STAGE, BUT THE FOLLOWING MINIMUM VOLUMN WILL BE MAINTAINED.

1 BED APARTMENT 2 BED APARTMENT 3 BED APARTMENT $12m^3$

[EXTERNAL] ALL APARTMENT TYPES * CLEAR WIDTH OF ALL DOORS MIGHT BE ADJUSTED DURING DESIGN DEVELOPMENT STAGE, BUT THE FOLLOWING MINIMUM CLEAR WIDTH WILL BE MAINTAINED.

APARTMENT ENTRY DOOR: 850MM 850MM MAIN BEDROOM: ADAPTABLE BATHROOM: 850MM

THIS DRAWING SHOULD BE READ IN CONJUNCTION WITH ALL RELEVANT CONTRACTS, SPECIFICATIONS, SCHEDULES AND DRAWINGS. DIMENSIONS ARE IN MILLIMETRES AND LEVELS ARE IN METRES. DO NOT SCALE OFF DRAWINGS. USE FIGURED DIMENSIONS ONLY. CHECK AND VERIFY ALL DIMENSIONS ON SITE PRIOR TO COMMENCING WORK. CONTRACTOR TO NOTIFY ARCHITECT OF ANY DISCREPANCY IN DOCUMENTATION AND WAIT FOR INSTRUCTION PRIOR TO CONTINUING WITH WORK. BUILDING CONTRACTOR TO COORDINATE ALL SERVICES IN ACCORDANCE WITH SERVICES DOCUMENTATION AND CHECK PENETRATION POSITIONS PRIOR TO COMMENCEMENT OF WORK. ALL SHOP DRAWINGS ARE TO BE SUBMITTED TO THE ARCHITECT FOR APROVAL AND MANUFACTURE SHALL NOT COMMENCE PRIOR TO THE RETURN OF THE DRAWINGS SIGNED BY THE ARCHITECT AND RELEVANT CONSULTANT. BUILDING TO BE SETOUT BY LICENSED LAND SURVEYOR WITH TITLE REESTABLISHMENT TO CARRIED OUT AT THE TIME OF SETOUT.

ALL RIGHTS RESERVED. THIS WORK IS COPYRIGHT AND CAN NOT BE REPRODUCED IN ANY FORM OR BY ANY MEANS (GRAPHIC, ELECTRONIC OR PHOTOCOPYING) WITHOUT THE WRITTEN PERMISSION OF FIELDWORK PTY LTD. ANY LICENCE, EXPRESSED OR IMPLIED TO USE THIS DOCUMENT FOR ANY PURPOSE WHATSOEVER IS RESTRICTED TO THE TERMS OF THE AGREEMENT OR IMPLIED AGREEMENT BETWEEN FIELDWORK PTY LTD AND THE INSTRUCTING PARTY

REV. ID	NOTE	DATE
01	ISSUED FOR VCAT	14/12/2018

FIELDWORK PROJECTS PTY. LTD. 150 LANGRIDGE STREET COLLINGWOOD VICTORIA 3066 AUSTRALIA ABN 27 162 632 939 ACN 162 632 939 T +61 3 9081 2401 E hello@fieldworkprojects.com.au

FW_2015_11300 G 3 PROJECTS

Project Name 22 Arthur Street & 25 Dudley Street, Eltham

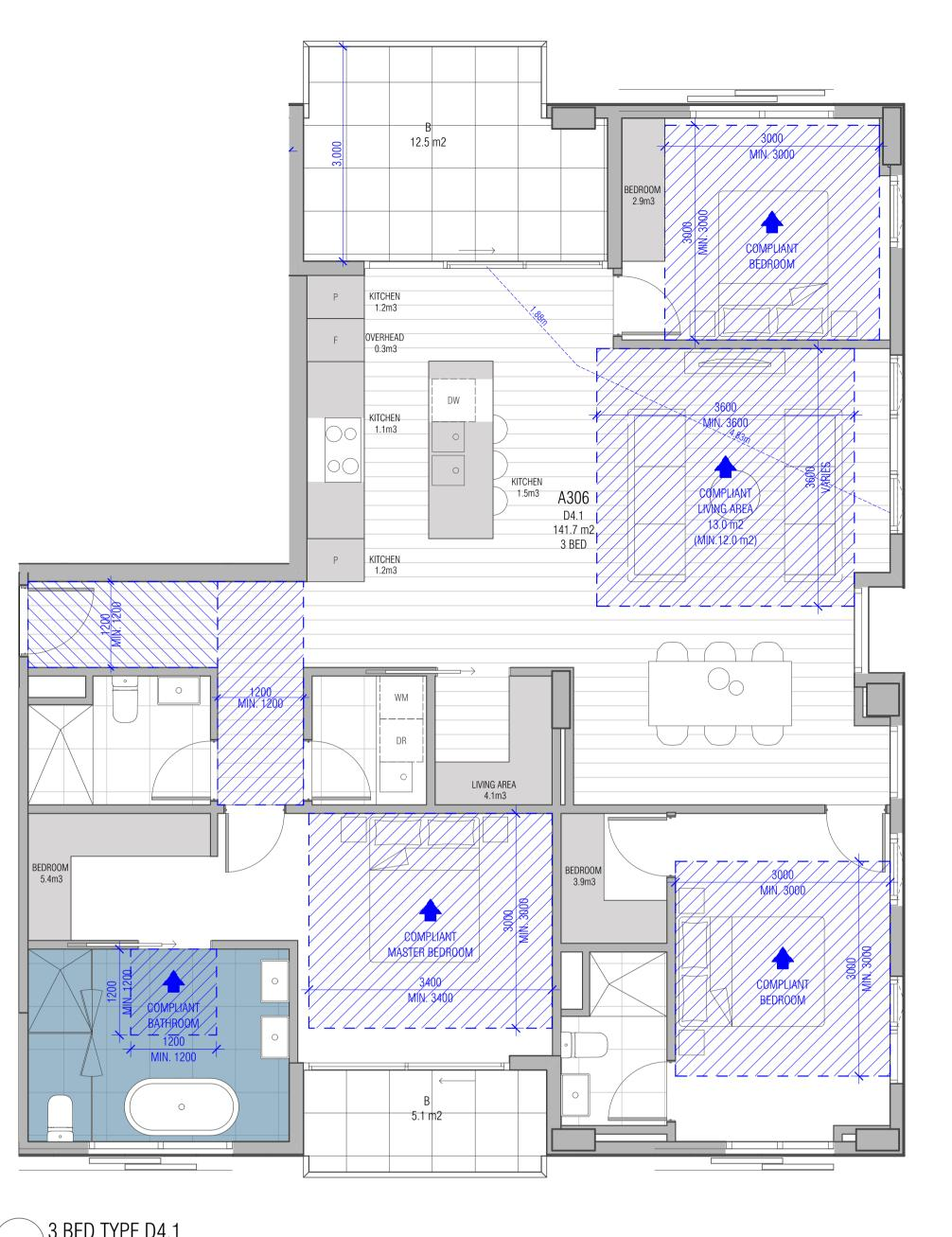
22 Arthur Street & 25 Dudley Street Eltham VIC 3095

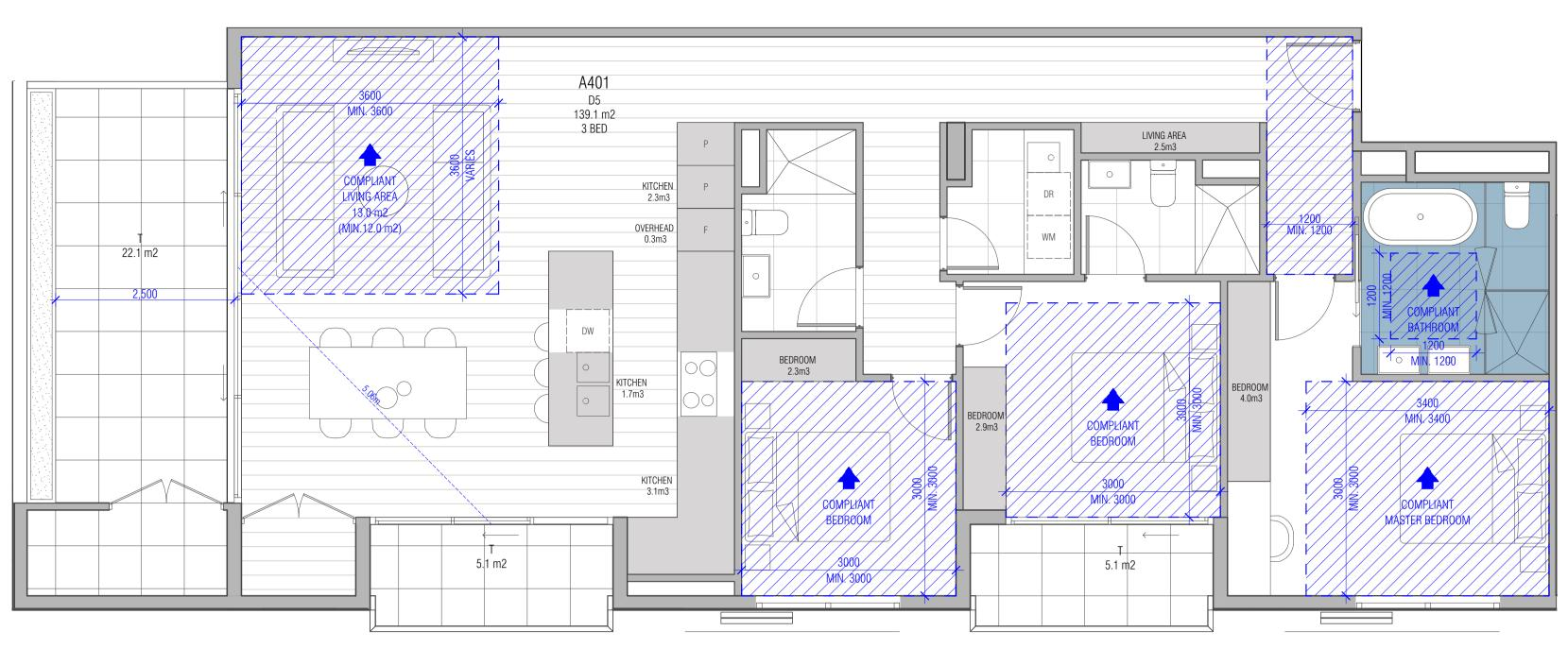
14/12/2018

TOWN PLANNING

BADS DIAGRAMS - 3BR APARTMENTS

1:50 @ A1





3 BED TYPE D5 / SCALE 1:50@A1

> APARTMENT NO: TOTAL APARTMENT UNITS:

TOTAL INTERNAL STORAGE AREA: 19.1m³ TOTAL EXTERNAL STORAGE AREA: $> = 6 \text{m}^3$ YES ADAPTABLE BATHROOM: CROSS FLOW VENTILATION: YES

* STORAGE VOLUME MIGHT BE ADJUSTED DURING DESIGN DEVELOPMENT STAGE, BUT THE FOLLOWING MINIMUM VOLUMN WILL BE MAINTAINED.

2 BED APARTMENT 3 BED APARTMENT

* CLEAR WIDTH OF ALL DOORS MIGHT BE ADJUSTED DURING DESIGN DEVELOPMENT STAGE, BUT THE FOLLOWING MINIMUM CLEAR WIDTH WILL BE MAINTAINED.

APARTMENT ENTRY DOOR: 850MM MAIN BEDROOM: 850MM ADAPTABLE BATHROOM: 850MM

[INTERNAL] 1 BED APARTMENT 12m³ [EXTERNAL] ALL APARTMENT TYPES

3 BED TYPE D4.1 / SCALE 1:50@A1

APARTMENT NO: A306, D302 TOTAL APARTMENT UNITS:

21.6m³ TOTAL INTERNAL STORAGE AREA: TOTAL EXTERNAL STORAGE AREA: $> = 6 \text{m}^3$ ADAPTABLE BATHROOM: YES CROSS FLOW VENTILATION: YES

* STORAGE VOLUME MIGHT BE ADJUSTED DURING DESIGN DEVELOPMENT STAGE, BUT THE FOLLOWING MINIMUM VOLUMN WILL BE MAINTAINED.

[INTERNAL] 1 BED APARTMENT 2 BED APARTMENT 3 BED APARTMENT 12m³

ALL APARTMENT TYPES

MAINTAINED.

* CLEAR WIDTH OF ALL DOORS MIGHT BE ADJUSTED DURING DESIGN DEVELOPMENT STAGE, BUT THE FOLLOWING MINIMUM CLEAR WIDTH WILL BE

850MM APARTMENT ENTRY DOOR: 850MM MAIN BEDROOM: 850MM ADAPTABLE BATHROOM:

3 BED TYPE D5.1 SCALE 1:50@A1

> APARTMENT NO: TOTAL APARTMENT UNITS:

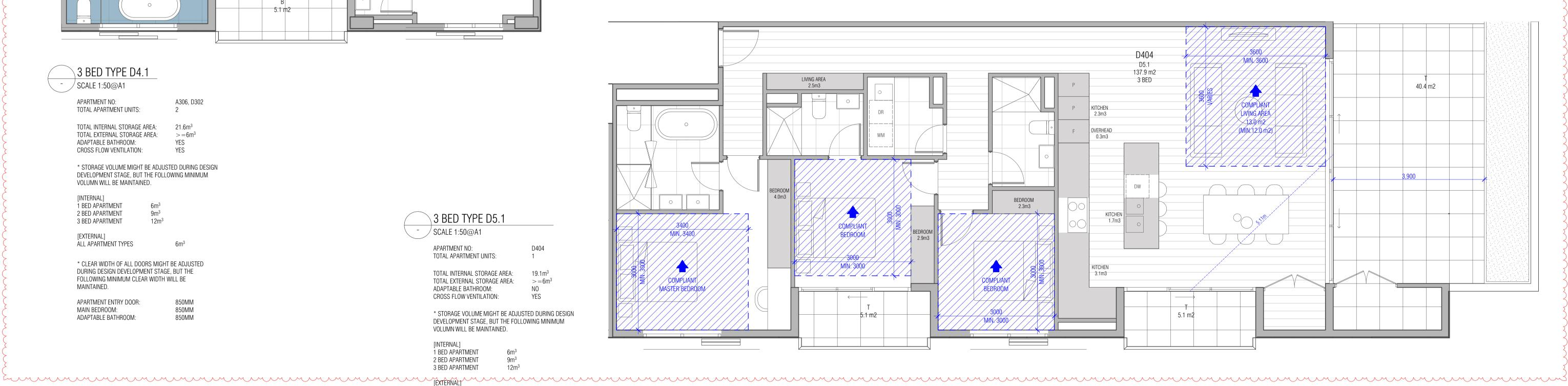
TOTAL INTERNAL STORAGE AREA: 19.1m³ TOTAL EXTERNAL STORAGE AREA: $> = 6 \text{m}^3$ ADAPTABLE BATHROOM: NO CROSS FLOW VENTILATION: YES

D404

* STORAGE VOLUME MIGHT BE ADJUSTED DURING DESIGN DEVELOPMENT STAGE, BUT THE FOLLOWING MINIMUM VOLUMN WILL BE MAINTAINED.

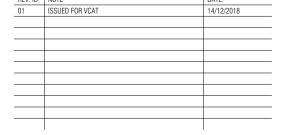
[INTERNAL] 1 BED APARTMENT $6m^3$ 2 BED APARTMENT $9m^3$ 3 BED APARTMENT 12m³

ALL APARTMENT TYPES



THIS DRAWING SHOULD BE READ IN CONJUNCTION WITH ALL RELEVANT CONTRACTS, SPECIFICATIONS, SCHEDULES AND THIS DRAWING STOULD BE READ IN CONJUNCTION WITH ALL RELEVANT CONTRACTS, SPECIFICATION, SCHEDULES AND DRAWINGS. DIMENSIONS ARE IN MILLIMETRES AND LEVELS ARE IN METTERS. DO NOT SCALE OFF DRAWINGS. USE FIGURED DIMENSIONS ONLY, CHECK AND VERIFY ALL DIMENSIONS ON SITE PRIOR TO COMMENCING WORK. CONTRACTOR TO NOTIFY ARCHITECT OF ANY DISCREPANCY IN DOCUMENTATION AND WAIT FOR INSTRUCTION PRIOR TO CONTINUING WITH WORK. BUILDING CONTRACTOR TO COORDINATE ALL SERVICES IN ACCORDANCE WITH SERVICES DOCUMENTATION AND CHECK PENETRATION POSITIONS PRIOR TO COMMENCEMENT OF WORK. ALL SHOP DRAWINGS ARE TO BE SUBMITTED TO THE ARCHITECT FOR APROVAL AND MANUFACTURE SHALL NOT COMMENCE PRIOR TO THE RETURN OF THE DRAWINGS SIGNED BY THE ARCHITECT AND RELEVANT CONSULTANT. BUILDING TO BE SETOUT BY LICENSED LAND SURVEYOR WITH TITLE REESTABLISHMENT TO CARRIED OUT AT THE TIME OF SETOUT.

ALL RIGHTS RESERVED. THIS WORK IS COPYRIGHT AND CAN NOT BE REPRODUCED IN ANY FORM OR BY ANY MEANS (GRAPHIC, ELECTRONIC OR PHOTOCOPYING) WITHOUT THE WRITTEN PERMISSION OF FIELDWORK PTY LTD. ANY LICENCE, EXPRESSED OR IMPLIED TO USE THIS DOCUMENT FOR ANY PURPOSE WHATSOEVER IS RESTRICTED TO THE TERMS OF THE AGREEMENT OR IMPLIED AGREEMENT BETWEEN FIELDWORK PTY LTD AND THE INSTRUCTING PARTY



FIELDWORK PROJECTS PTY. LTD. 150 LANGRIDGE STREET COLLINGWOOD VICTORIA 3066 AUSTRALIA ABN 27 162 632 939 ACN 162 632 939 T +61 3 9081 2401 E hello@fieldworkprojects.com.au

FW_2015_11300

G 3 PROJECTS Project Name 22 Arthur Street & 25 Dudley Street, Eltham

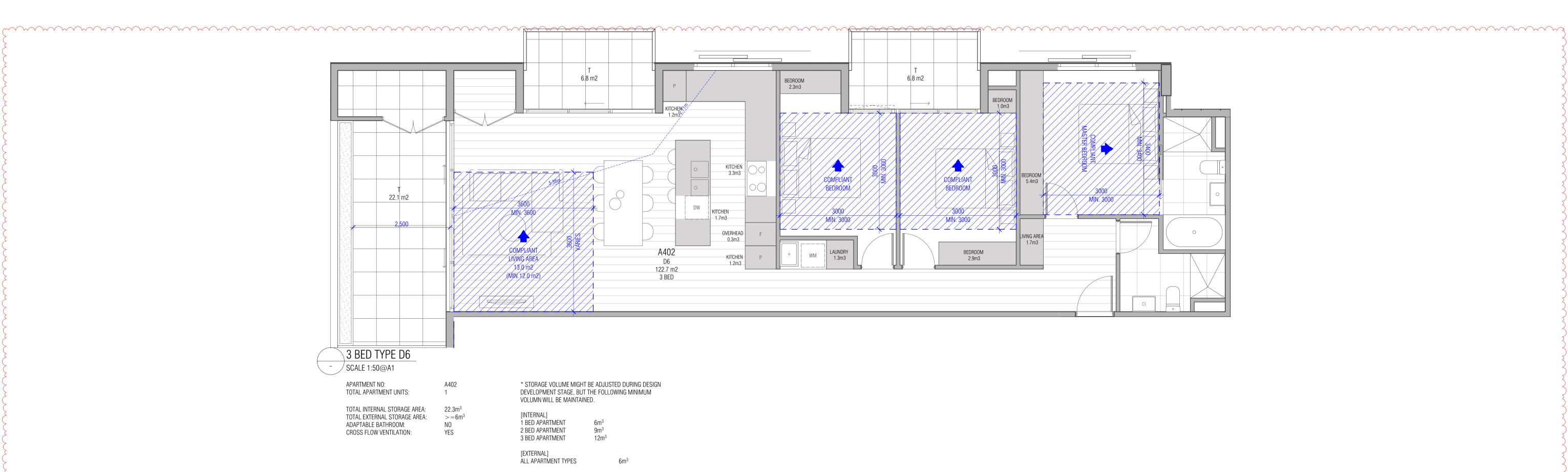
22 Arthur Street & 25 Dudley Street Eltham VIC 3095

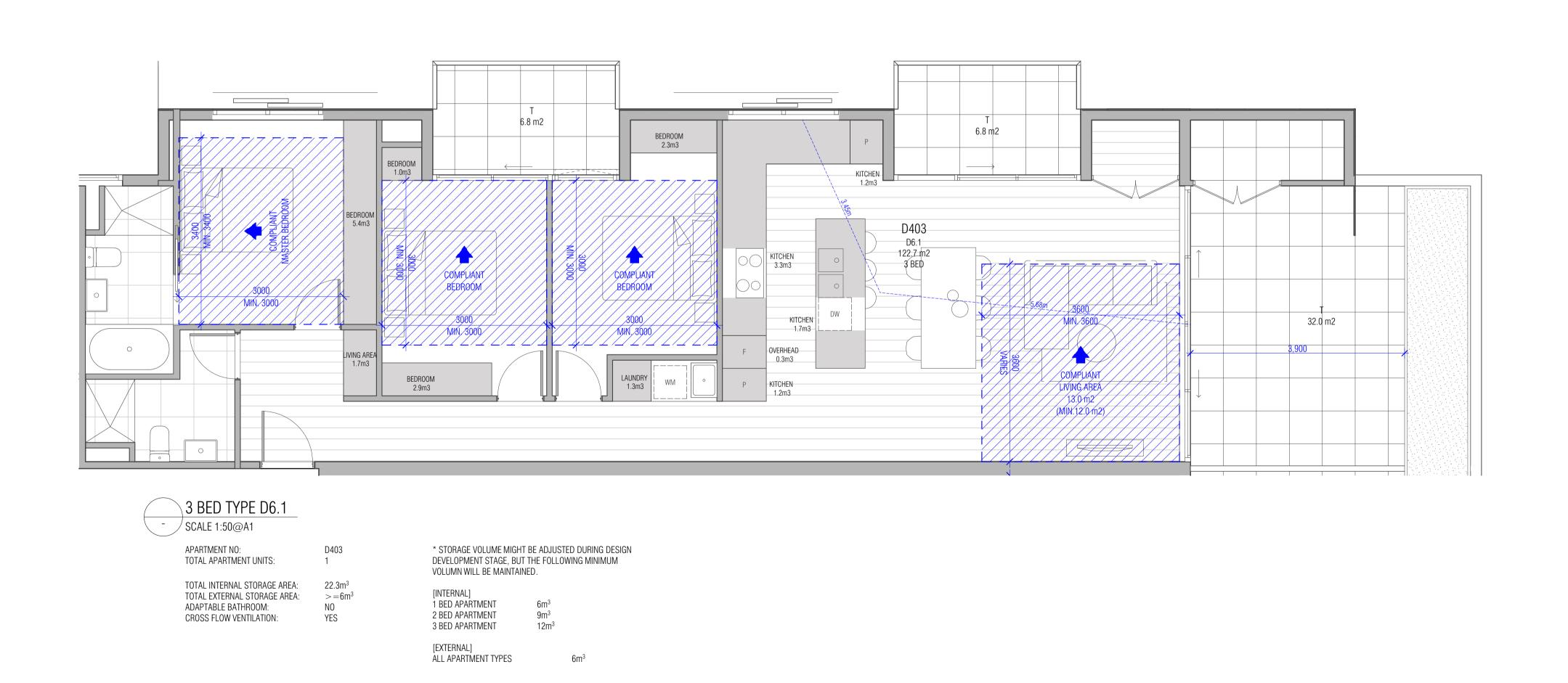
BADS DIAGRAMS - 3BR APARTMENTS

14/12/2018

TOWN PLANNING

1:50 @ A1





THIS DRAWING SHOULD BE READ IN CONJUNCTION WITH ALL RELEVANT CONTRACTS, SPECIFICATIONS, SCHEDULES AND DRAWINGS. DIMENSIONS ARE IN MILLIMETRES AND LEVELS ARE IN METRES. DO NOT SCALE OFF DRAWINGS. USE FIGURED DIMENSIONS ONLY. CHECK AND VERIFY ALL DIMENSIONS ON SITE PRIOR TO COMMENCING WORK. CONTRACTOR TO NOTIFY ARCHITECT OF ANY DISCREPANCY IN DOCUMENTATION AND WAIT FOR INSTRUCTION PRIOR TO CONTINUING WITH WORK. BUILDING CONTRACTOR TO COORDINATE ALL SERVICES IN ACCORDANCE WITH SERVICES DOCUMENTATION AND CHECK PENETRATION POSITIONS PRIOR TO COMMENCEMENT OF WORK. ALL SHOP DRAWINGS ARE TO BE SUBMITTED TO THE ARCHITECT FOR APROVAL AND MANUFACTURE SHALL NOT COMMENCE PRIOR TO THE RETURN OF THE DRAWINGS SIGNED BY THE ARCHITECT AND RELEVANT CONSULTANT. BUILDING TO BE SETOUT BY LICENSED LAND SURVEYOR WITH TITLE REESTABLISHMENT TO CARRIED OUT AT THE TIME OF SETOUT.

ALL RIGHTS RESERVED. THIS WORK IS COPYRIGHT AND CAN NOT BE REPRODUCED IN ANY FORM OR BY ANY MEANS (GRAPHIC, ELECTRONIC OR PHOTOCOPYING) WITHOUT THE WRITTEN PERMISSION OF FIELDWORK PTY LTD. ANY LICENCE, EXPRESSED OR IMPLIED TO USE THIS DOCUMENT FOR ANY PURPOSE WHATSOEVER IS RESTRICTED TO THE TERMS OF THE AGREEMENT OR IMPLIED AGREEMENT BETWEEN FIELDWORK PTY LTD AND THE INSTRUCTING PARTY

UI	1000ED FOR VOAT	14/12/2010



FIELDWORK PROJECTS PTY. LTD.

150 LANGRIDGE STREET COLLINGWOOD VICTORIA 3066 AUSTRALIA
ABN 27 162 632 939 ACN 162 632 939
T +61 3 9081 2401 E hello@fieldworkprojects.com.au

FW_2015_11300 G 3 PROJECTS

Project Name 22 Arthur Street & 25 Dudley Street, Eltham

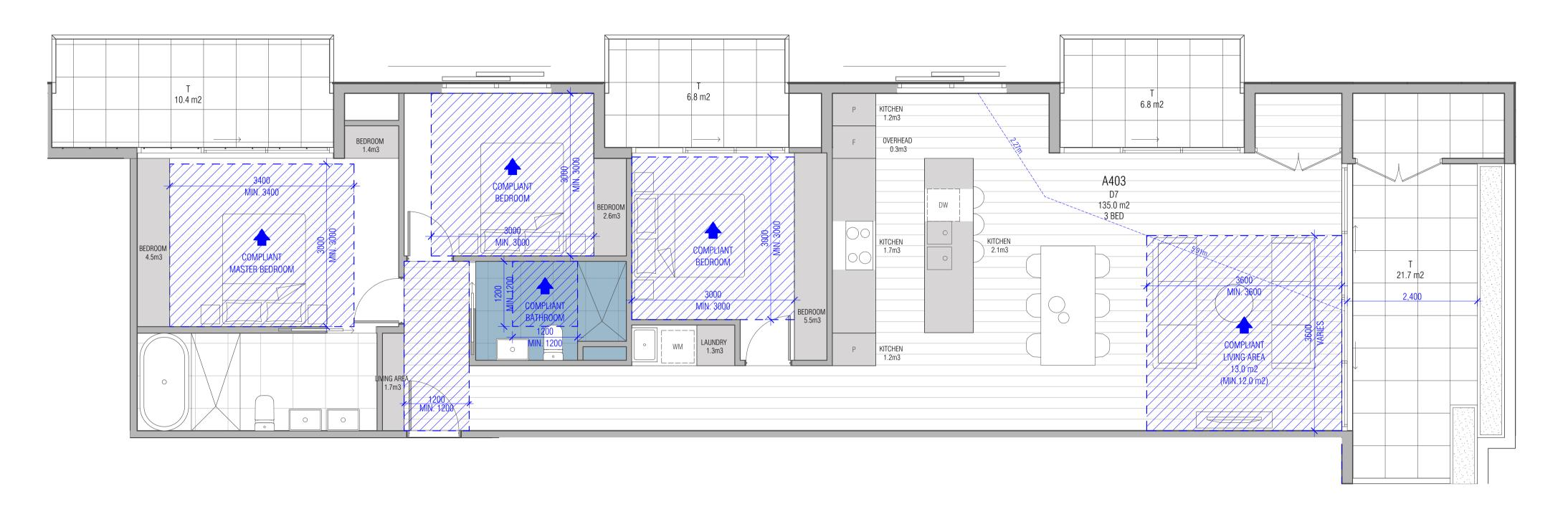
22 Arthur Street & 25 Dudley Street Eltham VIC 3095

Drawing Name
BADS DIAGRAMS - 3BR APARTMENTS

14/12/2018

TOWN PLANNING

1:50 @ A1





APARTMENT NO: A403, D402 TOTAL APARTMENT UNITS:

TOTAL INTERNAL STORAGE AREA: 23.5m³ TOTAL EXTERNAL STORAGE AREA: $> = 6m^3$ ADAPTABLE BATHROOM: YES CROSS FLOW VENTILATION: YES

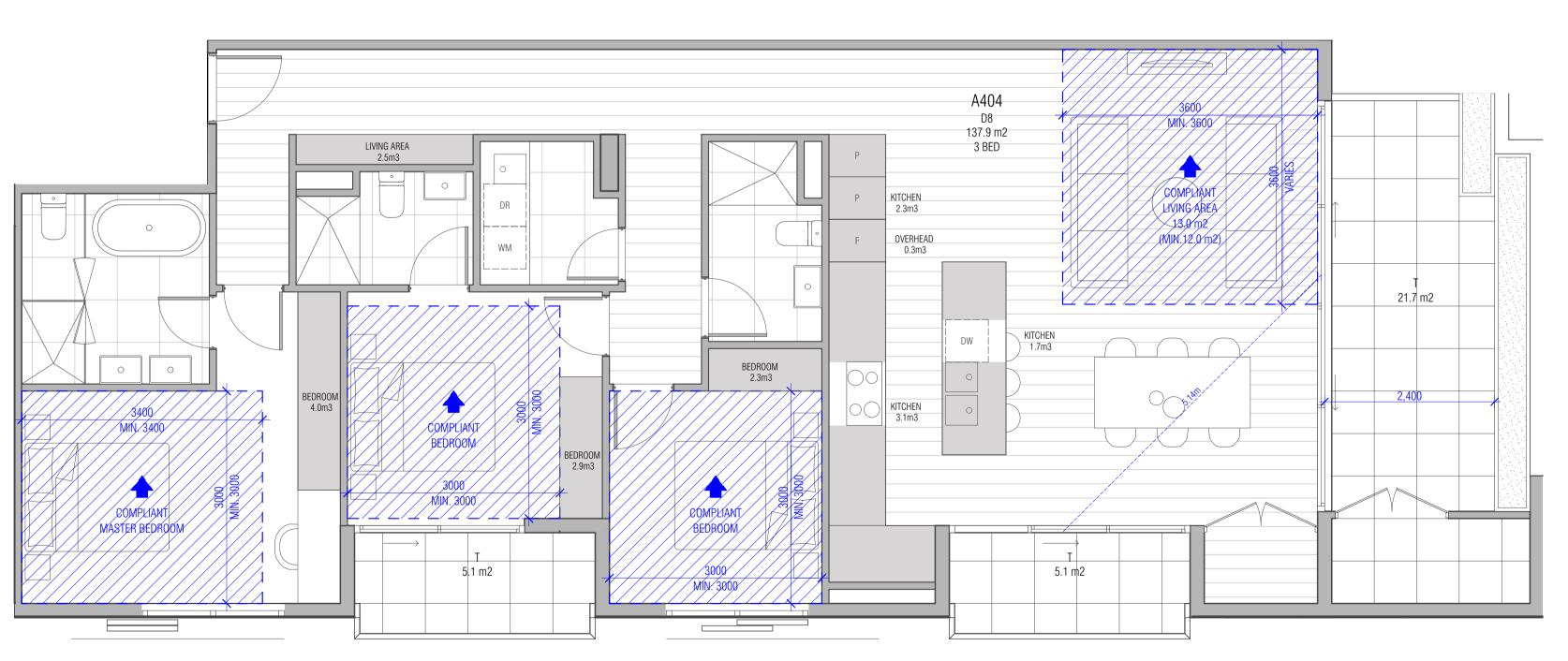
* STORAGE VOLUME MIGHT BE ADJUSTED DURING DESIGN DEVELOPMENT STAGE, BUT THE FOLLOWING MINIMUM VOLUMN WILL BE MAINTAINED.

1 BED APARTMENT 2 BED APARTMENT 3 BED APARTMENT 12m³

ALL APARTMENT TYPES

* CLEAR WIDTH OF ALL DOORS MIGHT BE ADJUSTED DURING DESIGN DEVELOPMENT STAGE, BUT THE FOLLOWING MINIMUM CLEAR WIDTH WILL BE MAINTAINED.

APARTMENT ENTRY DOOR: 850MM MAIN BEDROOM: 850MM ADAPTABLE BATHROOM: 850MM



3 BED TYPE D8

SCALE 1:50@A1

APARTMENT NO: TOTAL APARTMENT UNITS:

A404, D401

TOTAL INTERNAL STORAGE AREA: 19.1m³ TOTAL EXTERNAL STORAGE AREA: $> = 6 \text{m}^3$ ADAPTABLE BATHROOM: CROSS FLOW VENTILATION: YES


* STORAGE VOLUME MIGHT BE ADJUSTED DURING DESIGN DEVELOPMENT STAGE, BUT THE FOLLOWING MINIMUM VOLUMN WILL BE MAINTAINED.

[INTERNAL] 1 BED APARTMENT 2 BED APARTMENT 3 BED APARTMENT 12m³

[EXTERNAL] ALL APARTMENT TYPES

THIS DRAWING SHOULD BE READ IN CONJUNCTION WITH ALL RELEVANT CONTRACTS, SPECIFICATIONS, SCHEDULES AND DRAWINGS. DIMENSIONS ARE IN MILLIMETRES AND LEVELS ARE IN METRES. DO NOT SCALE OFF DRAWINGS. USE FIGURED DIMENSIONS ONLY, CHECK AND VERIFY ALL DIMENSIONS ON SITE PRIOR TO COMMENCING WORK, CONTRACTOR TO NOTIFY ARCHITECT OF ANY DISCREPANCY IN DOCUMENTATION AND WAIT FOR INSTRUCTION PRIOR TO CONTINUING WITH WORK, BUILDING CONTRACTOR TO COORDINATE ALL SERVICES IN ACCORDANCE WITH SERVICES DOCUMENTATION AND CHECK PENETRATION POSITIONS PRIOR TO COMMENCEMENT OF WORK, ALL SHOP DRAWINGS ARE TO BE SUBMITTED TO THE APPLYING CORPORATION AND MAIN ADMILIAGATURE SHALL NOT COMMENCE PRIOR TO THE RETURN OF THE PRAMMINGS SIGNED BY ARCHITECT FOR APROVAL AND MANUFACTURE SHALL NOT COMMENCE PRIOR TO THE RETURN OF THE DRAWINGS SIGNED BY THE ARCHITECT AND RELEVANT CONSULTANT. BUILDING TO BE SETOUT BY LICENSED LAND SURVEYOR WITH TITLE REESTABLISHMENT TO CARRIED OUT AT THE TIME OF SETOUT.

ALL RIGHTS RESERVED. THIS WORK IS COPYRIGHT AND CAN NOT BE REPRODUCED IN ANY FORM OR BY ANY MEANS (GRAPHIC, ELECTRONIC OR PHOTOCOPYING) WITHOUT THE WRITTEN PERMISSION OF FIELDWORK PTY LTD. ANY LICENCE, EXPRESSED OR IMPLIED TO USE THIS DOCUMENT FOR ANY PURPOSE WHATSOEVER IS RESTRICTED TO THE TERMS OF THE AGREEMENT OR IMPLIED AGREEMENT BETWEEN FIELDWORK PTY LTD AND THE INSTRUCTING PARTY



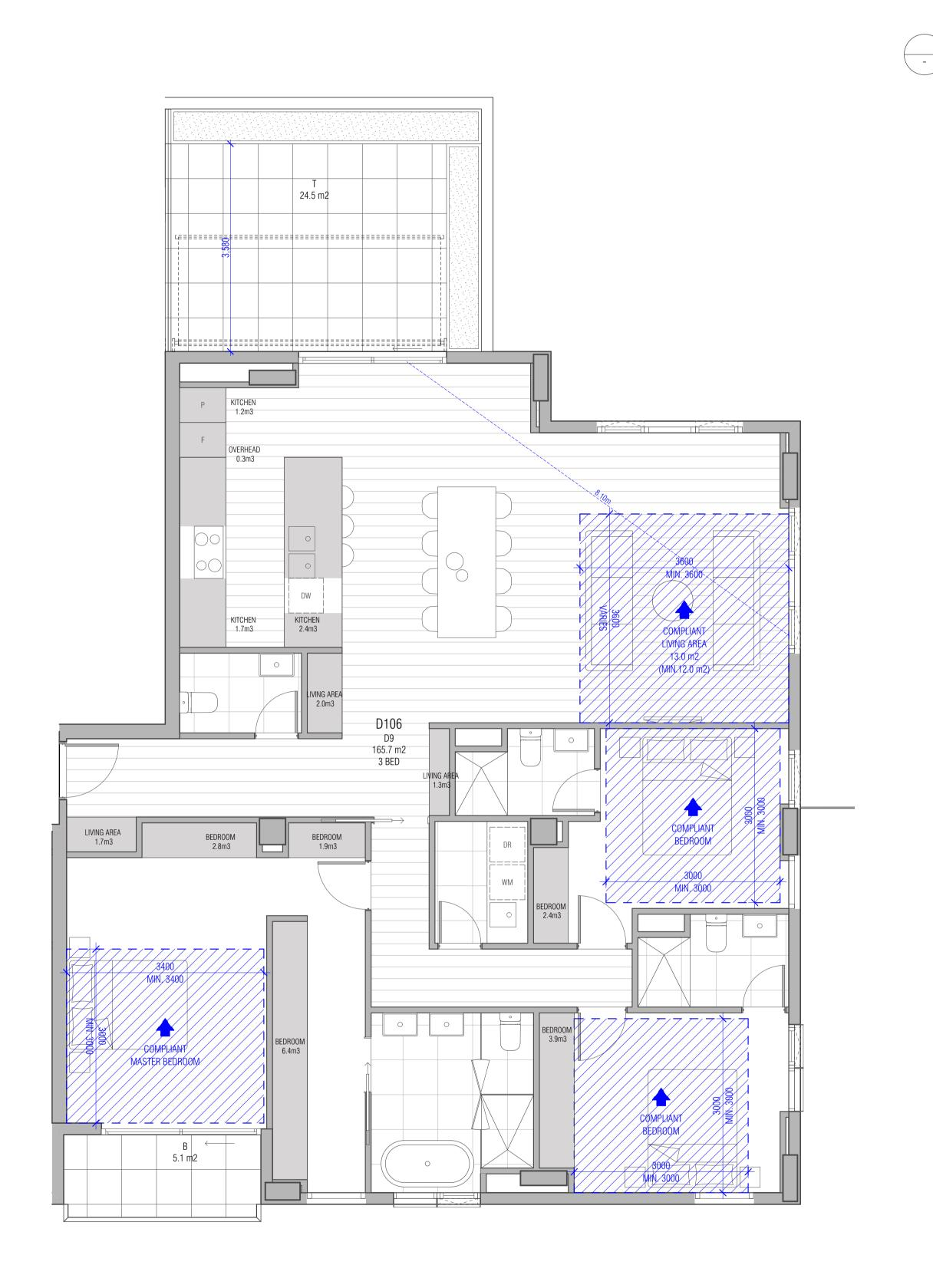
22 Arthur Street & 25 Dudley Street Eltham VIC 3095

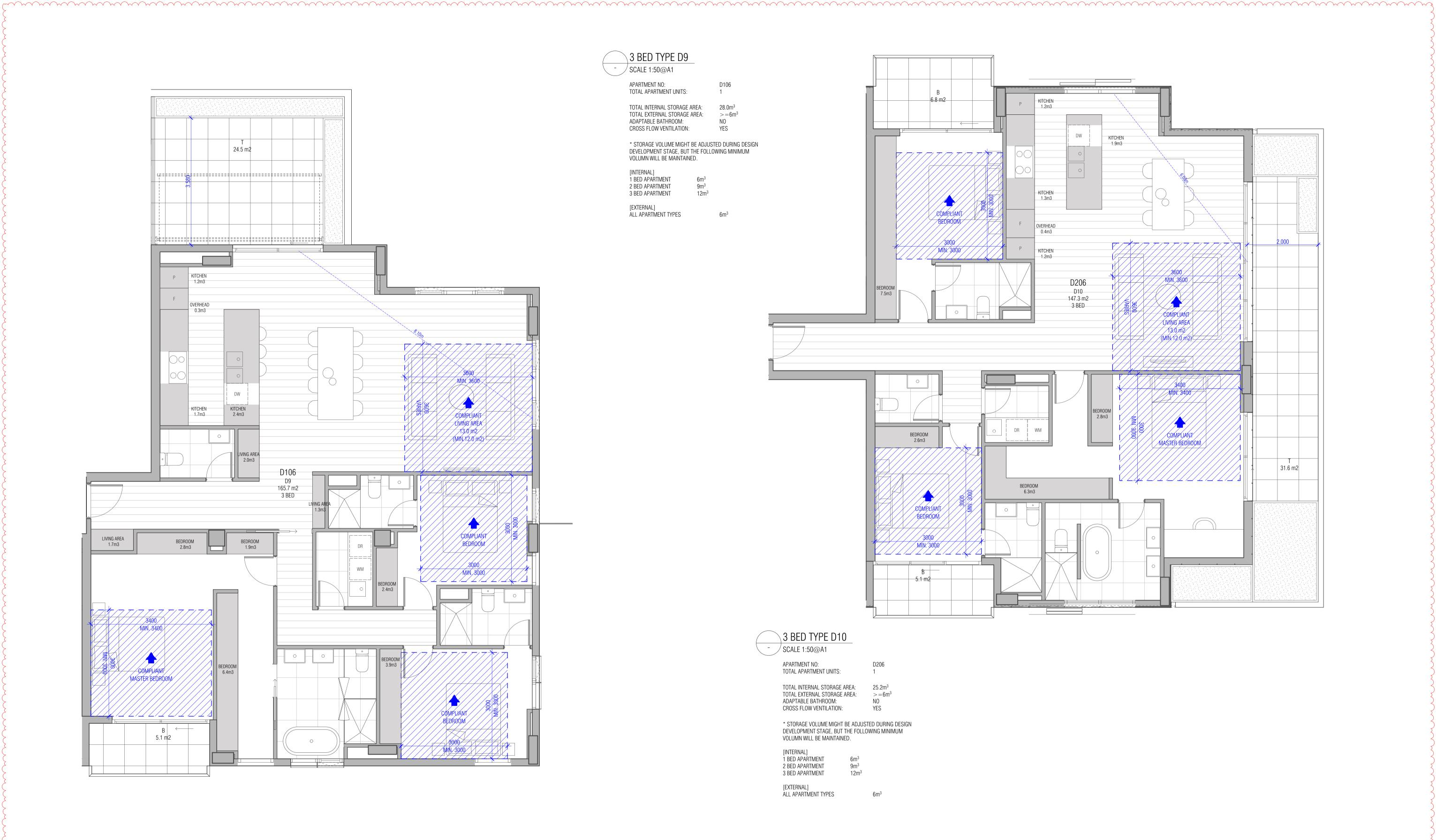
Drawing Name
BADS DIAGRAMS - 3BR APARTMENTS

14/12/2018

TOWN PLANNING


1:50, 1:1 @ A1





THIS DRAWING SHOULD BE READ IN CONJUNCTION WITH ALL RELEVANT CONTRACTS, SPECIFICATIONS, SCHEDULES AND DRAWINGS. DIMENSIONS ARE IN MILLIMETRES AND LEVELS ARE IN METRES. DO NOT SCALE OFF DRAWINGS. USE FIGURED DIMENSIONS ONLY. CHECK AND VERIFY ALL DIMENSIONS ON SITE PRIOR TO COMMENCING WORK. CONTRACTOR TO NOTIFY ARCHITECT OF ANY DISCREPANCY IN DOCUMENTATION AND WAIT FOR INSTRUCTION PRIOR TO CONTINUING WITH WORK. BUILDING CONTRACTOR TO COORDINATE ALL SERVICES IN ACCORDANCE WITH SERVICES DOCUMENTATION AND CHECK PENETRATION POSITIONS PRIOR TO COMMENCEMENT OF WORK. ALL SHOP DRAWINGS ARE TO BE SUBMITTED TO THE ARCHITECT FOR APROVAL AND MANUFACTURE SHALL NOT COMMENCE PRIOR TO THE RETURN OF THE DRAWINGS SIGNED BY THE ARCHITECT AND RELEVANT CONSULTANT. BUILDING TO BE SETOUT BY LICENSED LAND SURVEYOR WITH TITLE REESTABLISHMENT TO CARRIED OUT AT THE TIME OF SETOUT.

ALL RIGHTS RESERVED. THIS WORK IS COPYRIGHT AND CAN NOT BE REPRODUCED IN ANY FORM OR BY ANY MEANS (GRAPHIC, ELECTRONIC OR PHOTOCOPYING) WITHOUT THE WRITTEN PERMISSION OF FIELDWORK PTY LTD. ANY LICENCE, EXPRESSED OR IMPLIED TO USE THIS DOCUMENT FOR ANY PURPOSE WHATSOEVER IS RESTRICTED TO THE TERMS OF THE AGREEMENT OR IMPLIED AGREEMENT BETWEEN FIELDWORK PTY LTD AND THE INSTRUCTING PARTY





FIELDWORK PROJECTS PTY. LTD. 150 LANGRIDGE STREET COLLINGWOOD VICTORIA 3066 AUSTRALIA ABN 27 162 632 939 ACN 162 632 939 T +61 3 9081 2401 E hello@fieldworkprojects.com.au

[INTERNAL]

FW_2015_11300 G 3 PROJECTS

Project Name 22 Arthur Street & 25 Dudley Street, Eltham

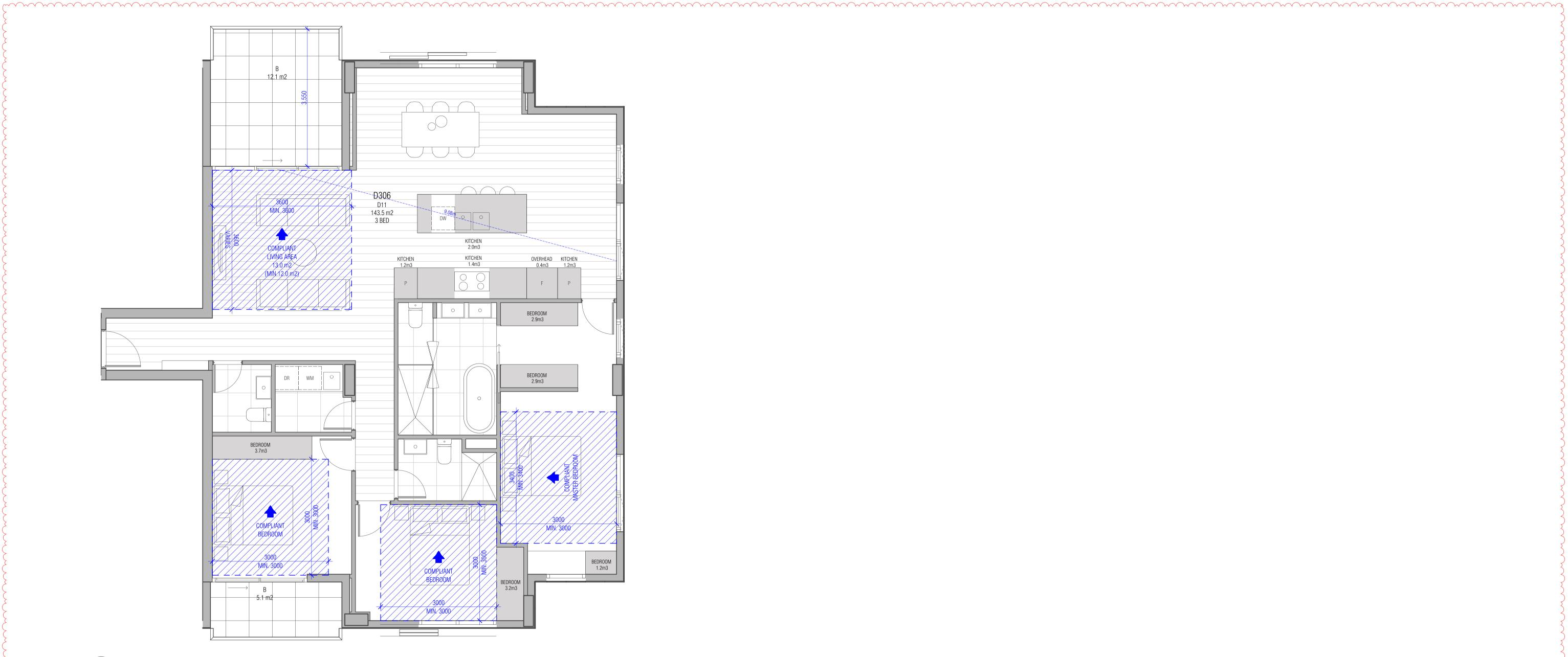
22 Arthur Street & 25 Dudley Street Eltham VIC 3095

Drawing Name
BADS DIAGRAMS - 3BR APARTMENTS

14/12/2018

TOWN PLANNING

1:50 @ A1



3 BED TYPE D11 SCALE 1:50@A1

APARTMENT NO:

D306 TOTAL APARTMENT UNITS:

TOTAL INTERNAL STORAGE AREA: 20.1m³ TOTAL EXTERNAL STORAGE AREA: $> = 6 \text{m}^3$ ADAPTABLE BATHROOM: CROSS FLOW VENTILATION: YES

* STORAGE VOLUME MIGHT BE ADJUSTED DURING DESIGN DEVELOPMENT STAGE, BUT THE FOLLOWING MINIMUM VOLUMN WILL BE MAINTAINED.


[INTERNAL] 1 BED APARTMENT

9m³ 2 BED APARTMENT 3 BED APARTMENT

[EXTERNAL] ALL APARTMENT TYPES

THIS DRAWING SHOULD BE READ IN CONJUNCTION WITH ALL RELEVANT CONTRACTS, SPECIFICATIONS, SCHEDULES AND DRAWINGS. DIMENSIONS ARE IN MILLIMETRES AND LEVELS ARE IN METRES. DO NOT SCALE OFF DRAWINGS. USE FIGURED DIMENSIONS ONLY. CHECK AND VERIFY ALL DIMENSIONS ON SITE PRIOR TO COMMENCING WORK. CONTRACTOR TO NOTIFY ARCHITECT OF ANY DISCREPANCY IN DOCUMENTATION AND WAIT FOR INSTRUCTION PRIOR TO CONTINUING WITH WORK. BUILDING CONTRACTOR TO COORDINATE ALL SERVICES IN ACCORDANCE WITH SERVICES DOCUMENTATION AND CHECK PENETRATION POSITIONS PRIOR TO COMMENCEMENT OF WORK. ALL SHOP DRAWINGS ARE TO BE SUBMITTED TO THE ARCHITECT FOR APROVAL AND MANUFACTURE SHALL NOT COMMENCE PRIOR TO THE RETURN OF THE DRAWINGS SIGNED BY THE ARCHITECT AND RELEVANT CONSULTANT. BUILDING TO BE SETOUT BY LICENSED LAND SURVEYOR WITH TITLE REESTABLISHMENT TO CARRIED OUT AT THE TIME OF SETOUT.

ALL RIGHTS RESERVED. THIS WORK IS COPYRIGHT AND CAN NOT BE REPRODUCED IN ANY FORM OR BY ANY MEANS (GRAPHIC, ELECTRONIC OR PHOTOCOPYING) WITHOUT THE WRITTEN PERMISSION OF FIELDWORK PTY LTD. ANY LICENCE, EXPRESSED OR IMPLIED TO USE THIS DOCUMENT FOR ANY PURPOSE WHATSOEVER IS RESTRICTED TO THE TERMS OF THE AGREEMENT OR IMPLIED AGREEMENT BETWEEN FIELDWORK PTY LTD AND THE INSTRUCTING PARTY





Commence and the commen

FIELDWORK PROJECTS PTY. LTD. 150 LANGRIDGE STREET COLLINGWOOD VICTORIA 3066 AUSTRALIA
ABN 27 162 632 939 ACN 162 632 939
T +61 3 9081 2401 E hello@fieldworkprojects.com.au FW_2015_11300

G 3 PROJECTS Project Name

22 Arthur Street & 25 Dudley Street, Eltham

22 Arthur Street & 25 Dudley Street Eltham VIC 3095

Drawing Name
BADS DIAGRAMS - 3BR APARTMENTS

14/12/2018

TOWN PLANNING

1:50 @ A1